



# Baclminton OFFICIAL RESULTS





#### **Medal Standings**

As of 15 APR 2018 at 15:12

#### **AFTER 6 OF 6 EVENTS**

Rank	_	GA	Men Women			Mixed			Total			Rank							
Kalik	-	G	s	В	Tot.	G	s	В	Tot.	G	s	В	Tot.	G	s	В	Tot.	by Total	
1	IND - India			2		2	1	1	1	3	1			1	2	3	1	6	=1
2	ENG - England		1		1	2		1		1	1	1	1	3	2	2	2	6	=1
3	MAS - Malaysia		1		1	2	1			1		1	1	2	2	1	2	5	3
4	SCO - Scotland								1	1							1	1	4
		Total:	2	2	2	6	2	2	2	6	2	2	2	6	6	6	6	18	

LEGEND

Equal sign indicates that two or more CGAs share the same rank by total B Bronze G Gold S Silver

Tot Total







### **Medallists by Event**

As of 15 APR 2018 at 15:11

#### **AFTER 6 OF 6 EVENTS**

Event	Date	Medal	Name	CGA Code	
Men's Singles	SUN 15 APR	GOLD	LEE Chong Wei	MAS	
		SILVER	KIDAMBI Srikanth	IND	
	SAT 14 APR	BRONZE	OUSEPH Rajiv	ENG	
Women's Singles	SUN 15 APR	GOLD	NEHWAL Saina	IND	
		SILVER	PUSARLA Venkata	IND	
	SAT 14 APR	BRONZE	GILMOUR Kirsty	sco	
Men's Doubles	SUN 15 APR	GOLD	ELLIS Marcus	ENG	
			LANGRIDGE Chris		
		SILVER	RANKIREDDY Satwik	IND	
			SHETTY Chirag Chandrashekhar		
	SAT 14 APR	BRONZE	GOH V Shem	MAS	
			TAN Wee Kiong		
Women's Doubles	SUN 15 APR	GOLD	CHOW Mei Kuan	MAS	
			HOO Vivian		
		SILVER	SMITH Lauren	ENG	
			WALKER Sarah		
	SAT 14 APR	BRONZE	PONNAPPA Ashwini	IND	
			REDDY N. Sikki		
Mixed Doubles	SUN 15 APR	GOLD	ADCOCK Chris	ENG	
			ADCOCK Gabrielle		
		SILVER	ELLIS Marcus	ENG	
			SMITH Lauren		
	SAT 14 APR	BRONZE	CHAN Peng Soon	MAS	
			GOH Liu Ying		







### **Medallists by Event**

As of 15 APR 2018 at 15:11

#### **AFTER 6 OF 6 EVENTS**

Event	Date	Medal	Name	CGA Code
Mixed Team Event	MON 9 APR	GOLD	CHOPRA Pranaav	IND
			KIDAMBI Srikanth	
			PRANNOY H. S.	
			RANKIREDDY Satwik	
			SHETTY Chirag Chandrashekhar	
			GADDE Ruthvika	
			NEHWAL Saina	
			PONNAPPA Ashwini	
			PUSARLA Venkata	
			REDDY N. Sikki	
		SILVER	CHAN Peng Soon	MAS
			GOH Soon Huat	
			GOH V Shem	
			LEE Chong Wei	
			TAN Wee Kiong	
			CHEAH Soniia	
			CHOW Mei Kuan	
			GOH Liu Ying	
			HOO Vivian	
			LAI Shevon Jemie	
		BRONZE	ADCOCK Chris	ENG
			ELLIS Marcus	
			LANE Ben	
			LANGRIDGE Chris	
			OUSEPH Rajiv	
			ADCOCK Gabrielle	
			BIRCH Chloe	
			PUGH Jessica	
			SMITH Lauren	
			WALKER Sarah	





### Badminton Mixed Team Event



### **Entry List by Event**

As of 2 APR 2018

	As of 2 APR 2018			
World Ranking CGA as of 4 Jan 2018	Name	Gender	BWF ID	Date of Birth
1 IND - India	CHOPRA Pranaav	M	57839	6 SEP 1992
	KIDAMBI Srikanth	M	93627	7 FEB 1993
	PRANNOY H. S.	M	83950	17 JUL 1992
	RANKIREDDY Satwik	M	72435	13 AUG 2000
	SHETTY Chirag Chandrashekhar	M	70500	4 JUL 1997
	GADDE Ruthvika	F	69619	26 MAR 1997
	NEHWAL Saina	F	52748	17 MAR 1990
	PONNAPPA Ashwini	F	49765	18 SEP 1989
	PUSARLA Venkata	F	73173	5 JUL 1995
	REDDY N. Sikki	F	17515	18 AUG 1993
2 MAS - Malaysia	CHAN Peng Soon	M	53142	27 APR 1988
	GOH Soon Huat	M	92593	27 JUN 1990
	GOH V Shem	M	54805	20 MAY 1989
	LEE Chong Wei	M	50152	21 OCT 1982
	TAN Wee Kiong	M	52071	21 MAY 1989
	CHEAH Soniia	F	18143	19 JUN 1993
	CHOW Mei Kuan	F	12411	23 DEC 1994
	GOH Liu Ying	F	53159	30 MAY 1989
	HOO Vivian	F	54149	19 MAR 1990
	LAI Shevon Jemie	F	56352	8 AUG 1993
3 ENG - England	ADCOCK Chris	M	70333	27 APR 1989
	ELLIS Marcus	M	71349	14 SEP 1989
	LANE Ben	M	76278	13 JUL 1997
	LANGRIDGE Chris	M	51624	2 MAY 1985
	OUSEPH Rajiv	M	51613	30 AUG 1986
	ADCOCK Gabrielle	F	62844	30 SEP 1990
	BIRCH Chloe	F	50715	16 SEP 1995
	PUGH Jessica	F	77018	17 MAR 1997
	SMITH Lauren	F	80918	26 SEP 1991
	WALKER Sarah	F	34240	22 NOV 1989
4 SGP - Singapore	CHRISNANTA Danny Bawa	M	66920	30 DEC 1988
	HEE Yong Kai Terry	M	99181	6 JUL 1995
	LOH Kean Yew	M	76115	26 JUN 1997
	NG Zin Rei Ryan	M	97703	14 JAN 1998
	WONG Guang Liang Jason	M	97402	3 AUG 1997
	CHUA Hui Zhen Grace	F	81033	1 MAR 1996
	ONG Ren-Ne	F	58917	2 JUN 1997
	TAN Wei Han	F	59237	16 JUL 1993
	WONG Jia Ying Crystal	F	58275	2 AUG 1999
	YEO Jia Min	F	83822	1 FEB 1999





### Badminton Mixed Team Event



### **Entry List by Event**

As of 2 APR 2018

World Ranking CGA as of 4 Jan 2018	Name	Gender	BWF ID	Date of Birth
5 AUS - Australia	CHAU Matthew	M	78695	9 NOV 1994
	JOE Anthony	M	58754	2 APR 1996
	MIDDLETON Robin	М	51623	8 FEB 1985
	SERASINGHE Sawan	М	75157	21 FEB 1994
	SMITH Ross	М	15597	11 APR 1985
	CHEN Hsuan-Yu Wendy	F	40545	1 JUN 1993
	CHOO Leanne	F	33833	5 JUN 1991
	MAPASA Setyana	F	77441	15 AUG 1995
	SOMERVILLE Gronya	F	58488	10 MAY 1995
	VEERAN Renuga	F	15717	20 JUN 1986
6 SCO - Scotland	CAMPBELL Martin	M	42181	26 JUL 1990
	DUNN Alexander	M	67922	13 SEP 1998
	HALL Adam	M	85159	12 FEB 1996
	MACHUGH Patrick	M	75235	29 MAR 1992
	MERRILEES Kieran	M	54204	12 SEP 1989
	GILMOUR Kirsty	F	48528	21 SEP 1993
	MACPHERSON Julie	F	91715	17 NOV 1997
	O'DONNELL Eleanor	F	79334	1 SEP 1998
7 CAN - Canada	HO-SHUE Jason	M	93791	29 AUG 1998
	LINDEMAN Ty	M	63683	15 AUG 1997
	YAKURA NyI	M	25322	14 FEB 1993
	YANG Brian	M	63122	25 NOV 2001
	HONDERICH Rachel	F	95664	21 APR 1996
	LI Michelle	F	84523	3 NOV 1991
	TAM Brittney	F	97087	23 AUG 1997
	TSAI Kristen	F	72164	11 JUL 1995
8 MRI - Mauritius	LUBAH Aatish	M	66071	3 NOV 1995
	PAUL Christopher Jean	M	42001	27 NOV 1992
	PAUL Georges Julien	M	64839	7 JAN 1996
	ALLET Aurelie Marie Elisa	F	84390	1 JUL 1997
	CHAN-LAM Nicki	F	73055	4 NOV 1991
	FOO KUNE Kate	F	42679	29 MAR 1993
9 RSA - South Africa	COETZER Cameron	M	63623	11 JUL 1995
	VIJAYANATH Prakash	M	81606	7 NOV 1994
	von BODENSTEIN Bongani	M	90977	26 FEB 1997
	BUTLER-EMMETT Michelle	F	51535	4 MAR 1983
	de VILLIERS Elsie	F	64861	11 MAR 1993
	SCHOLTZ Johanita	F	75193	25 JAN 2000





### Badminton Mixed Team Event



### **Entry List by Event**

As of 2 APR 2018

As of 2 APR 2018										
World Ranking CGA as of 4 Jan 2018	Name	Gender	BWF ID	Date of Birth						
10 SRI - Sri Lanka	DIAS Sachin	М	83966	18 JUL 1996						
	GOONETHILLEKA Buwaneka	M	68845	8 MAY 1996						
	KARUNARATNA Dinuka	М	52229	6 OCT 1987						
	KARUNARATNE Niluka	М	14004	13 FEB 1985						
	AMBALANGODAGE Hasini	F	99312	20 APR 2000						
	BERUWELAGE Madushika Dilruk	F	75683	10 AUG 1996						
	HENDAHEWA Thilini Pramodika	F	79705	18 SEP 1996						
	SIRIMANNAGE Kavidi	F	81158	27 SEP 1995						
13 ZAM - Zambia	MULENGA Chongo	M	65857	19 AUG 1998						
	MULENGA Kalombo	М	55024	28 DEC 2001						
	SIAMUPANGILA Everlyn	F	55777	26 FEB 1997						
	SIAMUPANGILA Ogar	F	51665	1 SEP 1988						
14 UGA - Uganda	EKIRING Edwin	M	52645	22 DEC 1983						
	KASIRYE Brian	М	73671	3 SEP 2001						
	BANGI Shamim	F	83532	6 JUL 1993						
	NAKIYEMBA Aisha	F	66881	14 MAY 1993						
15 JAM - Jamaica	COKE Dennis	М	83055	7 OCT 1993						
	McNEE Anthony	М	89942	14 AUG 1993						
	RICKETTS Samuel	М	81655	25 APR 1996						
	BAILEY Alana	F	76027	20 SEP 1999						
	WYNTER Katherine	F	77611	9 FEB 1996						
16 GHA - Ghana	AYITTEY Abraham	M	80134	22 OCT 1999						
	BAAH Michael Opoku	М	64194	22 JUL 1996						
	DONKOR Emmanuel	М	91881	13 JAN 1994						
	SAM Daniel	М	82852	7 JAN 1994						
	AMASAH Stella Koteikai	F	69869	3 JUL 1995						
	ATIPAKA Grace	F	87188	31 DEC 1999						
	MENSAH Gifty	F	69146	7 OCT 1998						
	MIGBODZI Eyram	F	99823	17 APR 1999						
21 PAK - Pakistan	ALI Murad	М	78069	7 APR 1991						
	BHATTI Muhammad Irfan Saeed	M	95500	18 NOV 1992						
	BASHIR Palwasha	F -	75632	20 OCT 1987						
	SHAHZAD Mahoor	F	51218	17 OCT 1996						
24 SEY - Seychelles	GHISLAIN Kervin	М	62026	20 MAR 1992						
	MALCOUZANE Steve	M	13083	21 JUN 1982						
	AH WAN Juliette	F	10597	29 APR 1981						
	CAMILLE Allisen	F	35438	26 JUN 1992						

Total number of entries: 16

LEGI	END		
F	Female	M	Male



# Badminton Mixed Team Event Group Play Stage



#### Results

#### Competition

Group	A
Match No	XT101
Time	09:01~12:31
Court	1

#### **Competition Summary**

		Score	
	India	5 - 0	Sri Lanka
XD	CHOPRA Pranaav GADDE Ruthvika	beat <b>2 - 1</b> 21:15 19:21 22:20	DIAS Sachin HENDAHEWA Thilini Pramodika
MS	KIDAMBI Srikanth	beat <b>2 - 0</b> 21:16 21:10	KARUNARATNE Niluka
MD	RANKIREDDY Satwik SHETTY Chirag Chandrashekhar	beat <b>2 - 0</b> 21:17 21:14	KARUNARATNA Dinuka GOONETHILLEKA Buwaneka
WS	NEHWAL Saina	beat <b>2 - 0</b> 21:8 21:4	BERUWELAGE Madushika Dilrukshi
WD	PONNAPPA Ashwini REDDY N. Sikki	beat <b>2 - 0</b> 21:12 21:14	HENDAHEWA Thilini Pramodika SIRIMANNAGE Kavidi

LEG	END									
MD	Men's Doubles	MS	Men's Singles	WD	Women's Doubles	ws	Women's Singles	XD	Mixed Doubles	
XT	Mixed Team									



# Badminton Mixed Team Event Group Play Stage



#### **Results**

### CHOPRA P/GADDE R (IND) - DIAS S/HENDAHEWA TP (SRI) 21-15, 19-21, 22-20

Mixed Double					Match N	umber: XT101
Name	CGA Code Se	ed	Match	Game 1	Game 2	Game 3
CHOPRA Pranaav GADDE Ruthvika	IND (1	1)	2	21	19	22
DIAS Sachin HENDAHEWA Thilini Pramodika	SRI (1	0)	1	15	21	20
	Duration* (minu	ites)	60	17	20	20
	Longest rally (secor	nds)	34	32	24	34
	Longest rally (strok	kes)	34	34	28	23
	Average rally (secor	nds)	8	10	8	7
	Average rally (strok	kes)	7	9	7	5
	Shuttles u	ısed	23	6	9	8

Umpire: MARTIN Kelvin(BAR) Service Judge: TURNER David(AUS)

		OPRA Prana		DIAS Sachin HENDAHEWA Thilini Pramodika			
	Game 1	Game 2	Game 3	Game 1	Game 2	Game 3	
Total points played	36	40	42	36	40	42	
Total points won	21	19	22	15	21	20	
Most consecutive points	6	7	2	2	3	3	
Match Points			1			1	
Game Points	1				1		
Points scored without service	9	10	12	8	11	11	
Points scored with service	12	9	10	7	10	9	
Biggest lead	7		2	1	8	3	
Biggest come back to win the game	1		3				
Service faults							
Penalties. Yellow / Red / Black Card (Score)							
Successful / Unsuccessful challenges	0/0	0/0	0/0	0/0	0/0	0/1	

	CHOPRA Pranaav		Т	Т	2	: 3	3	4 !	5	Т			Т		8												16		П		1	81	9	Τ	Т					
1	GADDE Ruthvika		1			T	T	T		T			3 7				$\neg$	9	10	11	12	13	14	15				1	17	T		T			2	02	1			
1	DIAS Sachin	1	T			T	T		3	3 4	4 5	5	Т			7	8											11		T		T	1.	41	5					
	HENDAHEWA Thilini Pramodika			2		T	T			T			Т	6											9	10				12	13	T			T		7			
																_																					_			
	CHOPRA Pranaav	T	Т	Τ	1	Τ	Т	Т	Т	Т	(	3	Т	Π	Γ		6	7	П				9				Т		Т	11	121	31	4 1	5 1	6 1	7 1	8	Т	Т	
	CHOPRA Pranaav GADDE Ruthvika	F		-	1	Ŧ	1	2		Ŧ	;	3	+	4	5		6	7		8			9		10		-			11	121	31	4 1	5 1	61	71	8	1	9	
2		F		F	1	_	4	2	+		;		3 9		5		6	7	11	8			9	14	10					11	121	31	4 1	5 1	6 1	71	8	_	9	

	CHOPKA Pranaav			1					4	4				- 1	ы	1			- [1	IU				- 1		1	11/	41.	3						17	16	١						20	21	1 24	4
,	GADDE Ruthvika				1	2	2 3	3		Т		5						9	П			Т			11	Π		Т		1	14	15	16					1	9	T					П	1
3	DIAS Sachin	1	2	3							5						8	T		1	0 1	1 1	12	13				Т	1	5	T						17	7	T	T					П	1
	HENDAHEWA Thilini Pramodika							4	ŀ				6	7					9							14	1							16					1	18	19	20				]

#### NOTES

Match points will only be recorded as such, and not also as game points.

#### LEGEND





# Badminton Mixed Team Event Group Play Stage



#### **Results**

KIDAMBI Srikanth (IND) - KARUNARATNE Niluka (SRI) 21-16, 21-10

Men's Single				Match N	umber: XT101
Name	CGA Code Seed	Match	Game 1	Game 2	Game 3
KIDAMBI Srikanth	IND	2	21	21	
KARUNARATNE Niluka	SRI	0	16	10	
	Duration* (minutes)	39	21	16	
	Longest rally (seconds)	55	33	55	
	Longest rally (strokes)	32	32	24	
	Average rally (seconds)	9	10	9	
	Average rally (strokes)	6	7	6	
	Shuttles used	18	11	7	

Umpire: BHATT Jiten(AUS)

Service Judge:SAIRALLY Yassan(MRI)

	KIE	DAMBI Srika	nth	KARI	JNARATNE	Niluka
	Game 1	Game 2	Game 3	Game 1	Game 2	Game 3
Total points played	37	31		37	31	
Total points won	21	21		16	10	
Most consecutive points	3	5		4	2	
Match Points		1				
Game Points	2					
Points scored without service	10	7		10	7	
Points scored with service	11	14		6	3	
Biggest lead	6	11		2	3	
Biggest come back to win the game	2	3				
Service faults						
Penalties. Yellow / Red / Black Card (Score)						
Successful / Unsuccessful challenges	0/0	0/0		1/0	0/0	

1	KIDAMBI Srikanth	1	2	3					Τ	4	- 5	Π	6		7	8		9	10	11	-	12	13	14	15		16		17	7	1	8			1	9 20		21
'	KARUNARATNE Niluka				1	2	3	4	5			6		7			8			П	9					10		11		12	2	1	31	41	5		16	
2	KIDAMBI Srikanth		1			2	3			Τ	4		5	6	7	8	9	10	1	11		12	13	14	15		16	17	18	3 19	9 2	02	1					

NOTES

Match points will only be recorded as such, and not also as game points.

LEGEND



# Badminton Mixed Team Event Group Play Stage



#### **Results**

### RANKIREDDY S/SHETTY CC (IND) - KARUNARATNA D/GOONETHILLEKA B (SRI) 21-17, 21-14

Men's Double					Match No	umber: XT101
Name	CGA Code	Seed	Match	Game 1	Game 2	Game 3
RANKIREDDY Satwik SHETTY Chirag Chandrashekhar	IND	(1)	2	21	21	
KARUNARATNA Dinuka GOONETHILLEKA Buwaneka	SRI	(10)	0	17	14	
	Duration* (m	ninutes)	34	17	15	
	Longest rally (se	econds)	136	136	28	
	Longest rally (s	strokes)	32	29	32	
	Average rally (se	econds)	9	10	8	
	Average rally (s	strokes)	7	8	7	
	Shuttle	es used	15	10	5	

Umpire: TURNER David(AUS)

Service Judge:MARTIN Kelvin(BAR)

		KIREDDY Sa hirag Chand			JNARATNA [ THILLEKA B	
	Game 1	Game 2	Game 3	Game 1	Game 2	Game 3
Total points played	38	35		38	35	
Total points won	21	21		17	14	
Most consecutive points	3	4		2	2	
Match Points		3				
Game Points	2					
Points scored without service	11	8		10	8	
Points scored with service	10	13		7	6	
Biggest lead	6	8				
Biggest come back to win the game						
Service faults				1		
Penalties. Yellow / Red / Black Card (Score)						
Successful / Unsuccessful challenges	0/0	0/0		0/0	0/0	

١		RANKIREDDY Satwik				Г			4	5	6	7	Г	Г		9					Г		$\neg$	13	14			$\neg$	1	61	7 1	8	$\top$	$\top$	$\top$	$\Box$	20	$\top$	$\neg$
		SHETTY Chirag Chandrashekhar	1	2	3			H	Ť	Ť	Ť	Ė	H	8		ľ			10	11	12		7		-			15	Ť	†	Ή	Ť	+	+	19	-	_	7	21
	1	KARUNARATNA Dinuka	П			1	2	3							5							8	9					7	12	T	Τ	T	Т	Т	Т	16	T	Т	٦
		GOONETHILLEKA Buwaneka	П										4				6	7								10	11		П		Т	1	3 1	4 15	5		-	17	٦

	RANKIREDDY Satwik			П	Γ	3	4	l   5	5	6	7					Γ	Т	Т	Т	Т	1	11:	2 13	14	15				17	П		19	20	П	Т	
2	SHETTY Chirag Chandrashekhar	1	2				T	T		T					8	9	1	0	T		T						16			Ţ.	18			П	7	21
-	KARUNARATNA Dinuka			1	2	:	Τ									Π		6	7	8								10			12					
	GOONETHILLEKA Buwaneka				Т		Т	Т	T	П		3	4	5		П			Т		Т					9				11				13	14	

#### NOTES

Match points will only be recorded as such, and not also as game points.

#### LEGEND









#### **Results**

NEHWAL Saina (IND) - BERUWELAGE Madushika Dilrukshi (SRI) 21-8, 21-4

Women's Single				Match N	umber: XT101
Name	CGA Code Seed	Match	Game 1	Game 2	Game 3
NEHWAL Saina	IND	2	21	21	
BERUWELAGE Madushika Dilrukshi	SRI	0	8	4	
	Duration* (minutes)	24	12	10	
	Longest rally (seconds)	23	23	18	
	Longest rally (strokes)	21	21	15	
	Average rally (seconds)	7	8	7	
	Average rally (strokes)	5	6	5	

Shuttles used

Umpire: SAIRALLY Yassan(MRI)

Service Judge:BHATT Jiten(AUS)

	N	EHWAL Sair	na	BERUV	VELAGE Ma Dilrukshi	dushika
	Game 1	Game 2	Game 3	Game 1	Game 2	Game 3
Total points played	29	25		29	25	
Total points won	21	21		8	4	
Most consecutive points	10	7		1	1	
Match Points		1				
Game Points	1					
Points scored without service	6	3		6	3	
Points scored with service	15	18		2	1	
Biggest lead	13	17		1		
Biggest come back to win the game	1					
Service faults						
Penalties. Yellow / Red / Black Card (Score)						
Successful / Unsuccessful challenges	0/0	0/0		0/0	0/0	

1	NEHWAL Saina		1	2	3			4		5		6	7	8			9	10		11	12	13	14	15	16	17	18	19	20	21
'	BERUWELAGE Madushika Dilrukshi	1				2	3		4		5				6	7			8											
																														_
2	NEHWAL Saina	1	2	3	4		5	6	7	8	9			10	11	12	13	14	15	16	17		18	19	20	21				
1 Z	BERLIWELAGE Madushika Dilrukshi	_	-	_	-	-	_	_		-		$\overline{}$	$\overline{}$	_	_					-		•	_			-	1			

NOTES

Match points will only be recorded as such, and not also as game points.

LEGEND





# Badminton Mixed Team Event Group Play Stage



#### **Results**

### PONNAPPA A/REDDY NS (IND) - HENDAHEWA TP/SIRIMANNAGE K (SRI) 21-12, 21-14

Women's Double				Match N	umber: XT101
Name	CGA Code Seed	Match	Game 1	Game 2	Game 3
PONNAPPA Ashwini REDDY N. Sikki	IND (1)	2	21	21	
HENDAHEWA Thilini Pramodika SIRIMANNAGE Kavidi	SRI (10)	0	12	14	
	Duration* (minutes)	30	14	15	
	Longest rally (seconds)	23	22	23	
	Longest rally (strokes)	28	28	24	
	Average rally (seconds)	7	7	8	
	Average rally (strokes)	7	7	7	
	Shuttles used	15	7	8	

Umpire: MARTIN Kelvin(BAR)

Service Judge:TURNER David(AUS)

		INAPPA Ash EDDY N. Sik			EWA Thilini I MANNAGE I	
	Game 1	Game 2	Game 3	Game 1	Game 2	Game 3
Total points played	33	35		33	35	
Total points won	21	21		12	14	
Most consecutive points	3	4		3	4	
Match Points		2				
Game Points	1					
Points scored without service	7	8		7	8	
Points scored with service	14	13		5	6	
Biggest lead	9	9				
Biggest come back to win the game						
Service faults						
Penalties. Yellow / Red / Black Card (Score)						
Successful / Unsuccessful challenges	0/0	0/0		0/0	0/0	

	PONNAPPA Ashwini REDDY N. Sikki	1	2	3	4		5		6	7	8			9	10					11	12			13	4	14	15	16	17		18	19	20	21
'	HENDAHEWA Thilini Pramodika			Т				2								5	6	7	8					1	11							T		
	SIRIMANNAGE Kavidi					1						3	4									9	10		П					12				

	PONNAPPA Ashwini			2	3	4	5	6									11	12	131	4						16	17			2	20	Т	٦
,	REDDY N. Sikki	1					T					7	8	9	10					T	1	5						18	19			2	1
4	HENDAHEWA Thilini Pramodika								2	3	4										6						12	2			1	4	٦
	SIRIMANNAGE Kavidi		1													5						7	8	9	10					13		$\top$	٦

#### NOTES

Match points will only be recorded as such, and not also as game points.

#### LEGEND





# Badminton Mixed Team Event Group Play Stage



#### **Results**

#### Competition

Group	A
Match No	XT104
Time	09:01~12:31
Court	3

#### **Competition Summary**

		Score	
	Scotland	5 - 0	Pakistan
XD	DUNN Alexander	beat <b>2 - 0</b>	ALI Murad
	O'DONNELL Eleanor	21:12 21:13	BASHIR Palwasha
MS	MERRILEES Kieran	beat <b>2 - 0</b>	BHATTI Muhammad Irfan Saeed
		21:6 21:16	
WS	GILMOUR Kirsty	beat <b>2 - 0</b>	SHAHZAD Mahoor
		21:6 21:10	
MD	CAMPBELL Martin	beat	ALI Murad
	MACHUGH Patrick	<b>2 - 0</b> 21:8 21:10	BHATTI Muhammad Irfan Saeed
WD	MACPHERSON Julie	beat	SHAHZAD Mahoor
	O'DONNELL Eleanor	<b>2 - 0</b> 21:6 21:4	BASHIR Palwasha

LEG	END									
MD	Men's Doubles	MS	Men's Singles	WD	Women's Doubles	ws	Women's Singles	XD	Mixed Doubles	
XT	Mixed Team									





# Badminton Mixed Team Event Group Play Stage



#### **Results**

#### DUNN A/O'DONNELL E (SCO) - ALI M/BASHIR P (PAK) 21-12, 21-13

Mixed Double				Match N	umber: XT104
Name	CGA Code Seed	Match	Game 1	Game 2	Game 3
DUNN Alexander O'DONNELL Eleanor	SCO (6)	2	21	21	
ALI Murad BASHIR Palwasha	PAK (21)	0	12	13	
	Duration* (minutes)	24	11	11	
	Longest rally (seconds)	33	33	29	
	Longest rally (strokes)	35	35	27	
	Average rally (seconds)	9	10	9	
	Average rally (strokes)	5	5	5	
	Shuttles used	3	2	1	

Umpire: BARVE Sudip(IND) Service Judge: UPADHYE Vrushali(IND)

		JNN Alexand DNNELL Ele		ВА	ALI Murad SHIR Palwa	sha
	Game 1	Game 2	Game 3	Game 1	Game 2	Game 3
Total points played	33	34		33	34	
Total points won	21	21		12	13	
Most consecutive points	8	4		4	2	
Match Points		1				
Game Points	1					
Points scored without service	6	8		5	8	
Points scored with service	15	13		7	5	
Biggest lead	12	8		3		
Biggest come back to win the game	3					
Service faults						
Penalties. Yellow / Red / Black Card (Score)						
Successful / Unsuccessful challenges	0/0	0/0		0/0	0/0	

1	DUNN Alexander O'DONNELL Eleanor		1	-	-		- 2	2		3	4	5		6	7	8	9	10	11	12	13	14		15	16	17	18	3 1:	9			+	-		20	21
'	ALI Murad BASHIR Palwasha	1			2 3	3 4	1	-	5				6					F					7						8	0	1	0 1	11	12	4	
		_	_		-   `		Τ	_			_	<u> </u>	10	_	_	_		_	_	_			_	_		_	_	_		10	1.	4			$\rightarrow$	
2	DUNN Alexander O'DONNELL Eleanor	1	L	_	2 3		Ţ	4	5	6	_		I	7	8	L	9	10		F		11	12	:	13	14	F	1	5 10		F	Ī				20

#### NOTES

Match points will only be recorded as such, and not also as game points.

#### LEGEND





# Badminton Mixed Team Event Group Play Stage



#### **Results**

MERRILEES Kieran (SCO) - BHATTI Muhammad Irfan Saeed (PAK) 21-6, 21-16

Men's Single				Match N	umber: XT104
Name	CGA Code Seed	Match	Game 1	Game 2	Game 3
MERRILEES Kieran	SCO	2	21	21	
BHATTI Muhammad Irfan Saeed	PAK	0	6	16	
	Duration* (minutes)	33	13	19	
	Longest rally (seconds)	27	27	25	
	Longest rally (strokes)	22	21	22	
	Average rally (seconds)	11	13	10	
	Average rally (strokes)	7	8	6	
	Shuttles used	11	3	8	

Umpire: TAYLOR Susan(AUS)

**Service Judge:**SOOKDEO Shaun(TTO)

	MEI	RRILEES Ki	eran	BHATTI M	luhammad Ir	fan Saeed
	Game 1	Game 2	Game 3	Game 1	Game 2	Game 3
Total points played	27	37		27	37	
Total points won	21	21		6	16	
Most consecutive points	6	2			2	
Match Points		3				
Game Points	1					
Points scored without service	6	11		6	11	
Points scored with service	15	10			5	
Biggest lead	15	6		1		
Biggest come back to win the game	1					
Service faults						
Penalties. Yellow / Red / Black Card (Score)						
Successful / Unsuccessful challenges	0/0	0/0		0/0	0/0	

1	MERRILEES Kieran	1	1		2	3	4		5	6	7	'∣8	9	10	)	11	1 1:	2 1	3 1	41	5 1	6	17		18		19	20	)2	1											
'	BHATTI Muhammad Irfan Saeed	1		2				3							4					Т	Т			5		6															
2	MERRILEES Kieran	1		2	3	4			5	6		7		8	9	10	0	1	1			1	12	13		14	4	15	1	6	1	7 18	8		1	9 2	20			21	
-	BHATTI Muhammad Irfan Saeed		1				2	3			4		5				6	;	7	7 8	3 !	9	T		10		11			1:	2		1	31	4		1	15	16	Т	1

NOTES

Match points will only be recorded as such, and not also as game points.

LEGEND





### Badminton Mixed Team Event Group Play Stage



#### **Results**

GILMOUR Kirsty (SCO) - SHAHZAD Mahoor (PAK) 21-6, 21-10

Women's Single Match Number: XT104

Name	CGA Code Seed	Match	Game 1	Game 2	Game 3
GILMOUR Kirsty	sco	2	21	21	
SHAHZAD Mahoor	PAK	0	6	10	
	Duration* (minutes)	26	11	13	
	Longest rally (seconds)	36	25	36	
	Longest rally (strokes)	23	21	23	
	Average rally (seconds)	10	11	10	
	Average rally (strokes)	6	6	6	
	Shuttles used	5	2	3	

Umpire: UPADHYE Vrushali(IND)

Service Judge:BARVE Sudip(IND)

	GI	LMOUR Kir	sty	SH	AHZAD Mah	ioor
	Game 1	Game 2	Game 3	Game 1	Game 2	Game 3
Total points played	27	31		27	31	
Total points won	21	21		6	10	
Most consecutive points	5	4		1	1	
Match Points		1				
Game Points	1					
Points scored without service	5	8		5	8	
Points scored with service	16	13		1	2	
Biggest lead	15	11				
Biggest come back to win the game						
Service faults						
Penalties. Yellow / Red / Black Card (Score)						
Successful / Unsuccessful challenges	0/0	0/0		0/0	0/0	

1	GILMOUR Kirsty	1		2	3	4	5	6		7	8	9	10	11	12	2	13	14	15			16	17	18	19		20 2	1			
'	SHAHZAD Mahoor		1						2							3				4	5					6					
																												_			
2	GILMOUR Kirsty	1		2		3		4	5		6	7	8	9	10		11	12		13	14	15			16	17		18	19	20 2	21
	SHAHZAD Mahoor						7									_			6								a 1		-	-	$\neg$

NOTES

Match points will only be recorded as such, and not also as game points.

LEGEND









#### **Results**

#### CAMPBELL M/MACHUGH P (SCO) - ALI M/BHATTI MIS (PAK) 21-8, 21-10

Men's Double					Match N	umber: XT104
Name	CGA Code	Seed	Match	Game 1	Game 2	Game 3
CAMPBELL Martin MACHUGH Patrick	sco	(6)	2	21	21	
ALI Murad BHATTI Muhammad Irfan Saeed	PAK	(21)	0	8	10	
	Duration* (mi	nutes)	22	10	11	
	Longest rally (sec	conds)	37	37	37	
	Longest rally (st	rokes)	37	37	32	
	Average rally (sec	conds)	9	9	9	
	Average rally (st	rokes)	6	7	6	
	Shuttles	s used	4	2	2	

Umpire: SOOKDEO Shaun(TTO) Service Judge:TAYLOR Susan(AUS)

		MPBELL Ma CHUGH Pat		BHATTI M	ALI Murad luhammad Ir	fan Saeed
	Game 1	Game 2	Game 3	Game 1	Game 2	Game 3
Total points played	29	31		29	31	
Total points won	21	21		8	10	
Most consecutive points	9	7		1	1	
Match Points		1				
Game Points	1					
Points scored without service	7	8		6	8	
Points scored with service	13	13		2	2	
Biggest lead	13	11			2	
Biggest come back to win the game		2				
Service faults	1			2		
Penalties. Yellow / Red / Black Card (Score)						
Successful / Unsuccessful challenges	0/0	0/0		0/0	0/0	

	CAMPBELL Martin	1							5	6					9					11	12	2 13	14	15	16	18	19	20	21
1	MACHUGH Patrick			2	3	4						7	8					10											
'	ALI Murad		1								4					6	7												
	BHATTI Muhammad Irfan Saeed					_	2	3						5					8										

	CAMPBELL Martin			2		Т		4						7	8	9											18	19	Т	П	$\neg$
2	MACHUGH Patrick	1		Т	3	3					5	6						10	11	12	13	14	15	16	17					202	21
-	ALI Murad		1	П		3	3 4						7													9					٦
	BHATTI Muhammad Irfan Saeed				2	T			5	6							8												10		٦

#### NOTES

Match points will only be recorded as such, and not also as game points.

#### LEGEND





# Badminton Mixed Team Event Group Play Stage



#### **Results**

### MACPHERSON J/O'DONNELL E (SCO) - SHAHZAD M/BASHIR P (PAK) 21-6, 21-4

Women's Double				Match N	umber: XT104
Name	CGA Code Seed	Match	Game 1	Game 2	Game 3
MACPHERSON Julie O'DONNELL Eleanor	SCO (6)	2	21	21	
SHAHZAD Mahoor BASHIR Palwasha	PAK (21)	0	6	4	
	Duration* (minutes)	21	9	11	
	Longest rally (seconds)	33	28	33	
	Longest rally (strokes)	34	24	34	
	Average rally (seconds)	9	7	12	
	Average rally (strokes)	7	5	9	
	Shuttles used	3	2	1	

Umpire: BARVE Sudip(IND)

Service Judge: UPADHYE Vrushali(IND)

		PHERSON ONNELL Ele			AHZAD Mah SHIR Palwa	
	Game 1	Game 2	Game 3	Game 1	Game 2	Game 3
Total points played	27	25		27	25	
Total points won	21	21		6	4	
Most consecutive points	7	6		1		
Match Points		1				
Game Points	2					
Points scored without service	5	4		5	4	
Points scored with service	16	17		1		
Biggest lead	15	17				
Biggest come back to win the game						
Service faults	2					
Penalties. Yellow / Red / Black Card (Score)						
Successful / Unsuccessful challenges	0/0	0/0		0/0	0/0	

	MACPHERSON Julie										9	10	11	12	13					15	16					2
1	O'DONNELL Eleanor	1	2	3	4	5	6	7	8								14						17	18	19 20	
'	SHAHZAD Mahoor									1								3	4							6
	BASHIR Palwasha															2						5				
	•													•												

	MACPHERSON Julie						5	6	7	8	9	10					T	14						Т	Т	٦
2	O'DONNELL Eleanor	1	2	3	4									11	12	13	T			15	16	17	18	192	20 2	1
-	SHAHZAD Mahoor					1											3								$\top$	٦
	BASHIR Palwasha												2				T	T	4						$\neg$	٦

#### NOTES

Match points will only be recorded as such, and not also as game points.

#### LEGEND





# Badminton Mixed Team Event Group Play Stage



#### Results

#### Competition

Group	A
Match No	XT109
Time	19:01~22:31
Court	2

#### **Competition Summary**

		Score	
	Scotland	4 - 1	Sri Lanka
XD	DUNN Alexander O'DONNELL Eleanor	lost <b>1 - 2</b> 17:21 21:16 25:27	DIAS Sachin HENDAHEWA Thilini Pramodika
MS	MERRILEES Kieran	beat <b>2 - 0</b> 21:14 21:17	KARUNARATNE Niluka
WS	GILMOUR Kirsty	beat <b>2 - 0</b> 21:4 21:5	AMBALANGODAGE Hasini
MD	DUNN Alexander HALL Adam	beat <b>2 - 0</b> 21:16 21:16	KARUNARATNE Niluka GOONETHILLEKA Buwaneka
WD	GILMOUR Kirsty MACPHERSON Julie	beat <b>2 - 1</b> 18:21 21:9 21:9	HENDAHEWA Thilini Pramodika SIRIMANNAGE Kavidi

LEG	END									
MD	Men's Doubles	MS	Men's Singles	WD	Women's Doubles	ws	Women's Singles	XD	Mixed Doubles	
XT	Mixed Team									





# Badminton Mixed Team Event Group Play Stage



#### Results

#### DUNN A/O'DONNELL E (SCO) - **DIAS S/HENDAHEWA TP (SRI)** 17-21, 21-16, 25-27

Mixed Double					Match N	umber: XT109
Name	CGA Code	Seed	Match	Game 1	Game 2	Game 3
DUNN Alexander O'DONNELL Eleanor	SCO	(6)	1	17	21	25
DIAS Sachin HENDAHEWA Thilini Pramodika	SRI	(10)	2	21	16	27
	Duration* (r	minutes)	64	17	16	29
	Longest rally (s	econds)	39	39	23	35
	Longest rally (	strokes)	44	29	25	44
	Average rally (s	econds)	9	11	8	10
	Average rally (	strokes)	7	8	6	8
	Shuttl	les used	11	2	2	7

Umpire: TAYLOR Susan(AUS)

Service Judge:SOOKDEO Shaun(TTO)

	_	UNN Alexand ONNELL Ele			DIAS Sachii WA Thilini I	-
	Game 1	Game 2	Game 3	Game 1	Game 2	Game 3
Total points played	38	37	52	38	37	52
Total points won	17	21	25	21	16	27
Most consecutive points	2	2	2	5	5	4
Match Points			2			5
Game Points		1		2		
Points scored without service	12	11	15	12	10	16
Points scored with service	5	10	10	9	6	11
Biggest lead	2	9	2	4		4
Biggest come back to win the game				2		2
Service faults	1	1				
Penalties. Yellow / Red / Black Card (Score)						
Successful / Unsuccessful challenges	0/0	0/0	0/0	0/0	0/0	0/0

	DUNN Alexander					2	3			5	6		П			8 9	9 1	0									12		Τ	Т	Т	15	5		17	7
1	O'DONNELL Eleanor	1							4				7												11			1	3 1	4				16		П
'	DIAS Sachin							4				6							9 '	10	11	12	13	14				16	Ι				19			21
	HENDAHEWA Thilini Pramodika		1	2	3					5				7	8											15				1	7 18	В		- 1	20	

	DUNN Alexander				3	4				1	7	Т	Т	Π	10		П			1	41:	16	П		П	1	81	9	Т	Т			Т	Т	٦
2	O'DONNELL Eleanor	1	2					5	6			8	9				11	12	13	Т				17	T			Т	Т				7	202	<u>:1</u>
2	DIAS Sachin						2				4					6							8					1	1 12	2 13	14	15	16	Т	٦
	HENDAHEWA Thilini Pramodika			1						3				15					_ [·	7					9	10								$\neg$	٦

Г		DUNN Alexander		1	2	3							П		5	6			Т	Т	9	9			-	12	Т			1	5	T			18	19			
	2	O'DONNELL Eleanor										4			T	T	7	7 8	3	Т	Т		10	11			Т	13	14	П		16	17				2	20 21	П
	3	DIAS Sachin	1										7	8					10	01	1				13		Т			16				18 19					21
		HENDAHEWA Thilini Pramodika					2	3	4	5	6						9					12	2			1	4 1	5			1	7				2	20		П
		DUNN Alexander		22				24	25													•																	

#### NOTES

Match points will only be recorded as such, and not also as game points.

#### LEGEND





# Badminton Mixed Team Event Group Play Stage



#### **Results**

MERRILEES Kieran (SCO) - KARUNARATNE Niluka (SRI) 21-14, 21-17

Men's Single				Match N	umber: XT109
Name	CGA Code Seed	Match	Game 1	Game 2	Game 3
MERRILEES Kieran	sco	2	21	21	
KARUNARATNE Niluka	SRI	0	14	17	
	Duration* (minutes)	48	23	22	
	Longest rally (seconds)	52	52	29	
	Longest rally (strokes)	45	45	26	
	Average rally (seconds)	13	15	12	
	Average rally (strokes)	9	10	8	
	Shuttles used	12	6	6	

Umpire: UPADHYE Vrushali(IND)

Service Judge:BARVE Sudip(IND)

	MEI	RRILEES Ki	eran	KARI	JNARATNE	Niluka
	Game 1	Game 2	Game 3	Game 1	Game 2	Game 3
Total points played	35	38		35	38	
Total points won	21	21		14	17	
Most consecutive points	5	3		2	2	
Match Points		3				
Game Points	4					
Points scored without service	9	11		9	11	
Points scored with service	12	10		5	6	
Biggest lead	10	5			1	
Biggest come back to win the game		1				
Service faults						
Penalties. Yellow / Red / Black Card (Score)						
Successful / Unsuccessful challenges	0/0	0/0		0/0	0/0	

1	MERRILEES Kieran KARUNARATNE Niluka	1	2	1	3	2	4	5	,	6	1	7	8	9	10	11	12	5	13	14	6	15	16	7	0	17	0	10	11	18	19	20	12	12	14	1		
	NAKONAKATNE NIIUKA		_	<u> </u>		_			J	'	4						Ш	5	_	_	O	_		,	0		9	10	- 1		!	_	12	13	14			
2	MERRILEES Kieran	1		2		3	4	- 5	5			6		7			8		9	10		11	12	13	14	ŀ		15	16			17	18		192	0		21
~	KARUNARATNE Niluka		1	Т	12	Т	Т	Т	3	4	5		6	: [	17	8		9			10					111	12			13	14			15		16	17	

NOTES

Match points will only be recorded as such, and not also as game points.

LEGEND









#### **Results**

GILMOUR Kirsty (SCO) - AMBALANGODAGE Hasini (SRI)
21-4, 21-5

Women's Single				Match N	umber: XT109
Name	CGA Code Seed	Match	Game 1	Game 2	Game 3
GILMOUR Kirsty	sco	2	21	21	
AMBALANGODAGE Hasini	SRI	0	4	5	
	Duration* (minutes)	21	10	10	
	Longest rally (seconds)	29	29	23	
	Longest rally (strokes)	20	20	19	
	Average rally (seconds)	10	10	10	
	Average rally (strokes)	5	5	5	
	Shuttles used	4	2	2	

Umpire: SOOKDEO Shaun(TTO)

Service Judge:TAYLOR Susan(AUS)

	GI	LMOUR Kir	sty	AMBAL	ANGODAGE	E Hasini
	Game 1	Game 2	Game 3	Game 1	Game 2	Game 3
Total points played	25	26		25	26	
Total points won	21	21		4	5	
Most consecutive points	7	6			1	
Match Points		1				
Game Points	2					
Points scored without service	4	4		4	4	
Points scored with service	17	17			1	
Biggest lead	17	16				
Biggest come back to win the game						
Service faults	1					
Penalties. Yellow / Red / Black Card (Score)						
Successful / Unsuccessful challenges	0/0	0/0		0/0	0/0	

	1	GILMOUR KIRSTY	1	2	3	4		5	6	1	8		9	10	11	12	13	14	15	16		17	18	19	20	. 1	21
	'	AMBALANGODAGE Hasini					1					2									3					4	
_																											
Γ	2	GILMOUR Kirsty	1	2	3	4	5	6	7	Π	8	9	10	11		12	13	14	15	16	17	18			19	П	20 21

NOTES

Match points will only be recorded as such, and not also as game points.

LEGEND





# Badminton Mixed Team Event Group Play Stage



#### **Results**

#### DUNN A/HALL A (SCO) - KARUNARATNE N/GOONETHILLEKA B (SRI) 21-16, 21-16

Men's Double				Match N	lumber: XT109
Name	CGA Code Seed	Match	Game 1	Game 2	Game 3
DUNN Alexander HALL Adam	SCO (6)	2	21	21	
KARUNARATNE Niluka GOONETHILLEKA Buwaneka	SRI (10)	0	16	16	
	Duration* (minute	s) 34	15	18	
	Longest rally (second	s) 26	26	26	
	Longest rally (stroke	s) 28	27	28	
	Average rally (second	s) 8	8	9	
	Average rally (stroke	s) 7	7	8	
	Shuttles use	ed 11	6	5	

Umpire: BARVE Sudip(IND) Service Judge: UPADHYE Vrushali(IND)

		JNN Alexand HALL Adam			JNARATNE I THILLEKA B	
	Game 1	Game 2	Game 3	Game 1	Game 2	Game 3
Total points played	37	37		37	37	
Total points won	21	21		16	16	
Most consecutive points	2	3		2	2	
Match Points		1				
Game Points	1					
Points scored without service	12	11		11	11	
Points scored with service	9	10		5	5	
Biggest lead	5	6		1	3	
Biggest come back to win the game	1	3				
Service faults				1		
Penalties. Yellow / Red / Black Card (Score)						
Successful / Unsuccessful challenges	0/0	0/0		0/0	0/0	

	DUNN Alexander			Г	2					5	6	;						1	0					1	2 1	3 1	4	Т			1	7						20	21
1	HALL Adam		1				3	4					7	8	9			T		1	1					Т		1	5 1	6		T			18	3 19	9		
'	KARUNARATNE Niluka	1				3						5						T	8	3						Т	1	2				1	14	15					
	GOONETHILLEKA Buwaneka			2					4							6	7	7			9	1	01	1		Т				1	3	T					16		
		•	•	•	•	•	•	•		•					•																				•	•	•		
	DUNN Alexander	Г	Г	1	Τ	Τ	Т	3	T	Γ	Τ	T	Т	Τ	Т	8	9	1	0	Т	Т	Т	1	3 1	41	5	T	Т	Т	Т	1	7	П		Г	Т	Π	20	21
2	DUNN Alexander HALL Adam		F	1	F	2		3	H		4	- 5	6	7	F	8	9	) 1	0	1	1 1:	2	1	3 1	4 1	5		Ŧ	1	6	1	7	-		18	3 19	-	20	21
2				1	3	2		3	5	6		5	6	7		8	9	) 1	0	1	1 1:	2	1	3 1	4 1	Ì	0 1	11		6	1	Ì	14			3 19	-	20	21

#### NOTES

Match points will only be recorded as such, and not also as game points.

#### LEGEND



# Badminton Mixed Team Event Group Play Stage



#### **Results**

### GILMOUR K/MACPHERSON J (SCO) - HENDAHEWA TP/SIRIMANNAGE K (SRI) 18-21, 21-9, 21-9

Women's Double				Match N	lumber: XT109
Name	CGA Code Seed	Match	Game 1	Game 2	Game 3
GILMOUR Kirsty MACPHERSON Julie	SCO (6)	2	18	21	21
HENDAHEWA Thilini Pramodika SIRIMANNAGE Kavidi	SRI (10)	1	21	9	9
	Duration* (minutes	60	23	16	18
	Longest rally (seconds	54	54	44	54
	Longest rally (strokes	61	61	42	50
	Average rally (seconds	12	12	12	14
	Average rally (strokes	12	12	11	13
	Shuttles used	18	9	3	6

 Umpire: TAYLOR Susan(AUS)
 Service Judge: SOOKDEO Shaun(TTO)

		LMOUR Kirs			EWA Thilini F MANNAGE F	
	Game 1	Game 2	Game 3	Game 1	Game 2	Game 3
Total points played	39	30	30	39	30	30
Total points won	18	21	21	21	9	9
Most consecutive points	3	5	7	2	1	2
Match Points			1			
Game Points		1		1		
Points scored without service	14	8	5	15	7	5
Points scored with service	4	13	16	6	2	4
Biggest lead	3	12	12	3		
Biggest come back to win the game				3		
Service faults						
Penalties. Yellow / Red / Black Card (Score)						
Successful / Unsuccessful challenges	0/0	0/0	0/0	0/0	0/0	0/0

	GILMOUR Kirsty	1						6					8			1	10				12				1	5			1	17			٦
1	MACPHERSON Julie			2	3	4 5	;				7	7			9			1	1				ŀ	13 14				16			18	3	
'	HENDAHEWA Thilini Pramodika		2						4	5	6			8			1	0	Τ		-	13 1	14			10	6 17	,		1	9		
	SIRIMANNAGE Kavidi	1					3					7				9			1	112					15				18			20	21
																																	_

	GILMOUR Kirsty	1								7	8	9	10	11	12						15	16	17				•	19		
2	MACPHERSON Julie			2	3	4	5	6									13	14								18			20	21
-	HENDAHEWA Thilini Pramodika		1													3								6	7			9		
	SIRIMANNAGE Kavidi								2										4	5							8			

	GILMOUR Kirsty										9	10								14									19	20	21
2	MACPHERSON Julie	1	2	3	4	5	6	7	8	П					11	12	13	3				15	16	17	18					П	П
3	HENDAHEWA Thilini Pramodika												2	3							6										
	SIRIMANNAGE Kavidi									1								4	5							7	8	9			

#### NOTES

Match points will only be recorded as such, and not also as game points.

#### LEGEND





# Badminton Mixed Team Event Group Play Stage



#### **Results**

#### Competition

Group	A
Match No	XT112
Time	19:01~22:31
Court	1

#### **Competition Summary**

		Score	
	India	5 - 0	Pakistan
XD	RANKIREDDY Satwik REDDY N. Sikki	beat <b>2 - 0</b> 21:10 21:13	BHATTI Muhammad Irfan Saeed BASHIR Palwasha
MS	KIDAMBI Srikanth	beat <b>2 - 0</b> 21:16 22:20	ALI Murad
WS	NEHWAL Saina	beat <b>2 - 0</b> 21:7 21:11	SHAHZAD Mahoor
MD	CHOPRA Pranaav SHETTY Chirag Chandrashekhar	beat <b>2 - 0</b> 21:9 21:15	BHATTI Muhammad Irfan Saeed ALI Murad
WD	PONNAPPA Ashwini GADDE Ruthvika	beat <b>2 - 0</b> 21:6 21:10	SHAHZAD Mahoor BASHIR Palwasha

LEG	END									
MD	Men's Doubles	MS	Men's Singles	WD	Women's Doubles	ws	Women's Singles	XD	Mixed Doubles	
XT	Mixed Team									



# Badminton Mixed Team Event Group Play Stage



#### **Results**

### RANKIREDDY S/REDDY NS (IND) - BHATTI MIS/BASHIR P (PAK) 21-10, 21-13

Mixed Double				Match N	umber: XT112
Name	CGA Code Seed	Match	Game 1	Game 2	Game 3
RANKIREDDY Satwik REDDY N. Sikki	IND (1)	2	21	21	
BHATTI Muhammad Irfan Saeed BASHIR Palwasha	PAK (21)	0	10	13	
	Duration* (minutes)	27	11	14	
	Longest rally (seconds)	51	46	51	
	Longest rally (strokes)	28	21	28	
	Average rally (seconds)	10	10	10	
	Average rally (strokes)	6	6	7	
	Shuttles used	7	2	5	

Umpire: BRAMLEY Richard(NZL)

Service Judge:ISMAIL Nazib(BAN)

		KIREDDY S EDDY N. Sik			luhammad Ir SHIR Palwa	
	Game 1	Game 2	Game 3	Game 1	Game 2	Game 3
Total points played	31	34		31	34	
Total points won	21	21		10	13	
Most consecutive points	6	4		1	2	
Match Points		2				
Game Points	1					
Points scored without service	8	9		8	9	
Points scored with service	13	12		2	4	
Biggest lead	11	8		1	2	
Biggest come back to win the game	1	2				
Service faults						
Penalties. Yellow / Red / Black Card (Score)						
Successful / Unsuccessful challenges	0/0	0/0		0/0	0/0	

	RANKIREDDY Satwik		1	2	3	4	5	6	7					9	10								16					18				
1	REDDY N. Sikki											8					11	12	13	14	15				17					19	20	21
'	BHATTI Muhammad Irfan Saeed							T		2	: 3					5								7					10			
	BASHIR Palwasha	1						T					4									6				8	9					

	RANKIREDDY Satwik			1	2	: 3	4	П	T	П				6	7	8	9	10									16			T.	18				2	:1
2	REDDY N. Sikki				Т		Τ	T		T		5									11	12	13	14	15				17		T		19	20	T	٦
-	BHATTI Muhammad Irfan Saeed	1	2				T	T					6													9				11					13	٦
	BASHIR Palwasha			Т		Т	Т	3	3 4	4	5								7	8								10				12				٦

#### NOTES

Match points will only be recorded as such, and not also as game points.

#### LEGEND





### **Badminton Mixed Team Event Group Play Stage**



#### **Results**

KIDAMBI Srikanth (IND) - ALI Murad (PAK) 21-16, 22-20

Men's Single				Match N	umber: XT112
Name	CGA Code Seed	Match	Game 1	Game 2	Game 3
KIDAMBI Srikanth	IND	2	21	22	
ALI Murad	PAK	0	16	20	
	Duration* (minutes)	33	13	18	
	Longest rally (seconds)	32	32	25	
	Longest rally (strokes)	29	29	25	
	Average rally (seconds)	10	10	10	
	Average rally (strokes)	6	6	6	
	Shuttles used	7	4	3	

Umpire: TEMPLE Stephen(WAL)

Service Judge:TAN AI TENG Kristil(MAS)

	KI	DAMBI Srika	nth		ALI Murad	
	Game 1	Game 2	Game 3	Game 1	Game 2	Game 3
Total points played	37	42		37	42	
Total points won	21	22		16	20	
Most consecutive points	4	4		2	4	
Match Points		2				
Game Points	1					
Points scored without service	10	12		9	12	
Points scored with service	11	10		7	8	
Biggest lead	5	4		1	2	
Biggest come back to win the game	1	2				
Service faults						
Penalties. Yellow / Red / Black Card (Score)						
Successful / Unsuccessful challenges	0/0	0/0		0/0	0/0	

1	KIDAMBI Srikanth		1	2	3	3	4				5	6	6	1	7	8	3 5	•	1	0	1	1		1	21	3		П	14			15	16			17	7 18	3 1	92	02	1						
	ALI Murad	1						2	3	4	Γ		- (	5		3		7	Т	8	3		9 1	0		1	11	12		13	14			15	16												
2	KIDAMBI Srikanth		1	2	3	3	4	5		Τ	6	;		T	7	Τ	8		9	•	Т	1	10	1	11	2 1	13	14	1					15		10	6	1	7 1	8	1	9 20	0	2	21 2	22	1

NOTES

Match points will only be recorded as such, and not also as game points.





### Badminton Mixed Team Event Group Play Stage



#### **Results**

NEHWAL Saina (IND) - SHAHZAD Mahoor (PAK) 21-7, 21-11

Women's Single Match Number: XT112

Tromon o omigio				matonii	u
Name	CGA Code Seed	Match	Game 1	Game 2	Game 3
NEHWAL Saina	IND	2	21	21	
SHAHZAD Mahoor	PAK	0	7	11	
	Duration* (minutes)	28	13	13	
	Longest rally (seconds)	40	40	23	
	Longest rally (strokes)	34	34	18	
	Average rally (seconds)	10	12	9	
	Average rally (strokes)	7	8	6	
	Shuttles used	7	4	3	

Umpire: ISMAIL Nazib(BAN)

Service Judge:BRAMLEY Richard(NZL)

	N	EHWAL Saiı	na	SH	AHZAD Mah	oor
	Game 1	Game 2	Game 3	Game 1	Game 2	Game 3
Total points played	28	32		28	32	
Total points won	21	21		7	11	
Most consecutive points	5	6		1	2	
Match Points		1				
Game Points	2					
Points scored without service	7	7		6	7	
Points scored with service	14	14		1	4	
Biggest lead	15	11				
Biggest come back to win the game						
Service faults						
Penalties. Yellow / Red / Black Card (Score)						
Successful / Unsuccessful challenges	0/0	0/0		0/0	0/0	

1	NEHWAL Saina	1	2	3	4	1	5	6		7	8	9	10	0	11	1 1	2	1	3	ŀ	14	15	16	1	7 1	8 1	9		2	20		21				
'	SHAHZAD Mahoor			Г	П				1				П	2			3	Т	4	4					Γ		1	5 (	6		7	П	1			
2	NEHWAL Saina	1	2				3	4	5	6		7		8	9	1	0 1	1 1	2 1	3	14			1	5 1	6	1	7 1	18				19		20	21
_	SHAHZAD Mahoor			1	2	2					3		4		П	Т		Т	Т			5	6	Г	Т	7	7	Т	- 1	8	9	10	П	11		

NOTES

Match points will only be recorded as such, and not also as game points.

LEGEND



# Badminton Mixed Team Event Group Play Stage



#### **Results**

### CHOPRA P/SHETTY CC (IND) - BHATTI MIS/ALI M (PAK) 21-9, 21-15

Men's Double					Match N	umber: XT112
Name	CGA Code	eed	Match	Game 1	Game 2	Game 3
CHOPRA Pranaav SHETTY Chirag Chandrashekhar	IND (	(1)	2	21	21	
BHATTI Muhammad Irfan Saeed ALI Murad	PAK (2	21)	0	9	15	
	Duration* (minu	utes)	26	11	14	
	Longest rally (seco	nds)	47	47	20	
	Longest rally (stro	kes)	41	41	18	
	Average rally (seco	nds)	10	10	10	
	Average rally (stro	kes)	8	8	8	
	Shuttles	used	8	5	3	

Umpire: TAN AI TENG Kristil(MAS)

Service Judge:TEMPLE Stephen(WAL)

		OPRA Pran		BHATTI M	luhammad Ir ALI Murad	fan Saeed
	Game 1	Game 2	Game 3	Game 1	Game 2	Game 3
Total points played	30	36		30	36	
Total points won	21	21		9	15	
Most consecutive points	7	4			2	
Match Points		1				
Game Points	2					
Points scored without service	9	10		8	10	
Points scored with service	12	11		1	5	
Biggest lead	12	6		1	1	
Biggest come back to win the game	1	1				
Service faults						
Penalties. Yellow / Red / Black Card (Score)						
Successful / Unsuccessful challenges	0/0	0/0		0/0	0/0	

	CHOPRA Pranaav				2				4	5	6	7				9	10	11							Т				20	ו	
1	SHETTY Chirag Chandrashekhar		1				3							8						12	13	14	11:	5 1	6 1	71	8 1	19	Т	Т	21
'	BHATTI Muhammad Irfan Saeed	1				3							5						7					Т	Т	Т	Т			9	
	ALI Murad			2				4							6								Т	Т	Т	Т	Т	8	8		

ſ		CHOPRA Pranaav		1	2			Г				7						9					11	12	13	14 1	15			П	17	181	9			٦
	2	SHETTY Chirag Chandrashekhar					3	4	5	6	Г			8							10					Т		Т	16	3					202	:1
	2	BHATTI Muhammad Irfan Saeed				2							4						8	9							1	111	2				14	15		٦
		ALI Murad	1			П					3				5	6	7					10								13						٦

#### NOTES

Match points will only be recorded as such, and not also as game points.

#### LEGEND



# Badminton Mixed Team Event Group Play Stage



#### **Results**

#### PONNAPPA A/GADDE R (IND) - SHAHZAD M/BASHIR P (PAK) 21-6, 21-10

Women's Double				Match N	umber: XT112
Name	CGA Code Seed	Match	Game 1	Game 2	Game 3
PONNAPPA Ashwini GADDE Ruthvika	IND (1)	2	21	21	
SHAHZAD Mahoor BASHIR Palwasha	PAK (21)	0	6	10	
	Duration* (minutes)	22	9	12	
	Longest rally (seconds)	46	25	46	
	Longest rally (strokes)	43	25	43	
	Average rally (seconds)	9	9	9	
	Average rally (strokes)	7	7	7	
	Shuttles used	5	2	3	

Umpire: BRAMLEY Richard(NZL)

Service Judge:ISMAIL Nazib(BAN)

	1	INAPPA Ash ADDE Ruthv			AHZAD Mah SHIR Palwa	
	Game 1	Game 2	Game 3	Game 1	Game 2	Game 3
Total points played	27	31		27	31	
Total points won	21	21		6	10	
Most consecutive points	5	7			2	
Match Points		2				
Game Points	2					
Points scored without service	6	7		6	7	
Points scored with service	15	14			3	
Biggest lead	15	11				
Biggest come back to win the game						
Service faults						
Penalties. Yellow / Red / Black Card (Score)						
Successful / Unsuccessful challenges	0/0	0/0		0/0	0/0	

	PONNAPPA Ashwini								7	8	9	10				12	13	14							12	20	
1	GADDE Ruthvika	1	2	3	4	5	6							11						15	16	17	18	19			21
l '	SHAHZAD Mahoor							1							3										5		
	BASHIR Palwasha												2						4							6	

	PONNAPPA Ashwini								7						9												18			П	2	1
2	GADDE Ruthvika	1	2	3	4	5	6						8				10	11	12	13	14	15	16	17					19	20		٦
-	SHAHZAD Mahoor							1						5											7	8				1	10	٦
	BASHIR Palwasha									2	3	4				6												9				٦

#### NOTES

Match points will only be recorded as such, and not also as game points.

#### LEGEND





# Badminton Mixed Team Event Group Play Stage



#### **Results**

#### Competition

Group	Α
Match No	XT117
Time	14:01~17:31
Court	1

#### **Competition Summary**

		Score	
	India	5 - 0	Scotland
WS	NEHWAL Saina	beat <b>2 - 0</b> 21:14 21:12	MACPHERSON Julie
MS	KIDAMBI Srikanth	beat <b>2 - 0</b> 21:18 21:2	MERRILEES Kieran
WD	REDDY N. Sikki	beat	GILMOUR Kirsty
	PONNAPPA Ashwini	<b>2 - 0</b> 21:8 21:12	O'DONNELL Eleanor
MD	RANKIREDDY Satwik	beat	MACHUGH Patrick
	SHETTY Chirag Chandrashekhar	<b>2 - 0</b> 21:16 21:19	HALL Adam
XD	CHOPRA Pranaav	beat	CAMPBELL Martin
	REDDY N. Sikki	<b>2 - 0</b> 21:17 21:15	MACPHERSON Julie

LEG	END								
MD	Men's Doubles	MS	Men's Singles	WD	Women's Doubles	ws	Women's Singles	XD	Mixed Doubles
XT	Mixed Team								





# Badminton Mixed Team Event Group Play Stage



#### **Results**

NEHWAL Saina (IND) - MACPHERSON Julie (SCO) 21-14, 21-12

Women's Single				Match N	umber: XT117
Name	CGA Code Seed	Match	Game 1	Game 2	Game 3
NEHWAL Saina	IND	2	21	21	
MACPHERSON Julie	SCO	0	14	12	
	Duration* (minutes)	39	17	19	
	Longest rally (seconds)	45	45	33	
	Longest rally (strokes)	40	40	26	
	Average rally (seconds)	9	10	9	
	Average rally (strokes)	6	7	6	
	Shuttles used	14	6	8	

Umpire: de ALWIS EDIRISINGHE Lakpriya(SRI)

Service Judge:ZUO Justin(NZL)

	N	EHWAL Sair	na	MAC	CPHERSON	Julie
	Game 1	Game 2	Game 3	Game 1	Game 2	Game 3
Total points played	35	33		35	33	
Total points won	21	21		14	12	
Most consecutive points	3	6		2	2	
Match Points		4				
Game Points	1					
Points scored without service	9	8		9	8	
Points scored with service	12	13		5	4	
Biggest lead	7	11		2	1	
Biggest come back to win the game	2	1				
Service faults						
Penalties. Yellow / Red / Black Card (Score)						
Successful / Unsuccessful challenges	0/0	0/0		0/0	0/0	

1	NEHWAL Saina		1	12	2	3	4	Γ	Τ		5			6	Τ	T	Τ	7	7	1	1	9	10	1	1 1:	2		13		14	15	16	17	1	18	3 1	9 20
'	MACPHERSON Julie	1						2	2 (	3		4	5		6	7	8	;	(	9	10	0			T	11	12		13					14	4	Г	
							_	_							•		Ċ								•		•										
2	NEHWAL Saina		1	2	2		3	4	1 1	5	6		7	8	T	9	T	1	0 1	111	2 1:	3 14	41:	5 1	6		17	18			19	20			Ī	2	1

NOTES

Match points will only be recorded as such, and not also as game points.

LEGEND





# Badminton Mixed Team Event Group Play Stage



#### **Results**

**KIDAMBI Srikanth (IND)** - MERRILEES Kieran (SCO) **21-18, 21-2** 

Men's Single				Match N	umber: XT117
Name	CGA Code Seed	Match	Game 1	Game 2	Game 3
KIDAMBI Srikanth	IND	2	21	21	
MERRILEES Kieran	SCO	0	18	2	
	Duration* (minutes)	32	21	10	
	Longest rally (seconds)	32	32	25	
	Longest rally (strokes)	24	24	21	
	Average rally (seconds)	8	9	8	
	Average rally (strokes)	5	6	5	
	Shuttles used	14	9	5	

Umpire: WONG David(MAS)

**Service Judge:**ROBERTSON Kamasha(TTO)

	KIE	DAMBI Srika	nth	ME	RRILEES Ki	eran
	Game 1	Game 2	Game 3	Game 1	Game 2	Game 3
Total points played	39	23		39	23	
Total points won	21	21		18	2	
Most consecutive points	4	16		3	1	
Match Points		1				
Game Points	1					
Points scored without service	10	1		9	1	
Points scored with service	11	20		9	1	
Biggest lead	5	19		4		
Biggest come back to win the game	4					
Service faults						
Penalties. Yellow / Red / Black Card (Score)						
Successful / Unsuccessful challenges	0/0	0/0		1/0	0/0	

1	KIDAMBI Srikanth	1				T	2		3	4	5			6			9		10	11		12	1	13 1	41:	5 16	17			18	3	-	19	20 21
	MERRILEES Kieran		1	2	3	4		5 6				7	8					9 1	0		11		12					13	14 1	5	16	17	18	
	KIDAMBI Crikenth	4	_	_	4	-		7 0	_	40	44	40	40	4 4	4 -	40	4 -7		40	40	-	04												

2	KIDAMBI Srikanth	1	2	3	4	5	6	7	8	9	10	11	12	13	14	15 1	6 1	7	П		18	19	202	1
2	MERRILEES Kieran																Т	П	1	2				٦

NOTES

Match points will only be recorded as such, and not also as game points.

LEGEND





# Badminton Mixed Team Event Group Play Stage



#### **Results**

### REDDY NS/PONNAPPA A (IND) - GILMOUR K/O'DONNELL E (SCO) 21-8, 21-12

Women's Double				Match N	umber: XT117
Name	CGA Code Seed	Match	Game 1	Game 2	Game 3
REDDY N. Sikki PONNAPPA Ashwini	IND (1)	2	21	21	
GILMOUR Kirsty O'DONNELL Eleanor	SCO (6)	0	8	12	
	Duration* (minutes)	27	13	14	
	Longest rally (seconds)	24	24	20	
	Longest rally (strokes)	23	23	16	
	Average rally (seconds)	9	10	8	
	Average rally (strokes)	6	7	5	
	Shuttles used	9	4	5	

Umpire: ZUO Justin(NZL)

Service Judge:de ALWIS EDIRISINGHE Lakpriya(SRI)

	1	EDDY N. Sik INAPPA Ash			ILMOUR Kirs ONNELL Ele	
	Game 1	Game 2	Game 3	Game 1	Game 2	Game 3
Total points played	29	33		29	33	
Total points won	21	21		8	12	
Most consecutive points	5	4		1	1	
Match Points		1				
Game Points	2					
Points scored without service	8	8		7	8	
Points scored with service	13	13		1	4	
Biggest lead	13	9				
Biggest come back to win the game						
Service faults						
Penalties. Yellow / Red / Black Card (Score)						
Successful / Unsuccessful challenges	1/0	0/0		0/1	1/0	

	REDDY N. Sikki			2	3	4	5	6	7						10	11	12	13 1	4			16 1	7			2
1	PONNAPPA Ashwini	1										8	9							15				18 1	9 20	
' '	GILMOUR Kirsty		1											4							6					8
	O'DONNELL Eleanor									2	3								5				7			

	REDDY N. Sikki	1	2	П				4	5	6	7	8									13 1	14		Т			17				2	20 21
,	PONNAPPA Ashwini				3										9	10	11	12				Т	1	5 16	6				18	19	Т	
1	GILMOUR Kirsty					2	3												6	7					9	10				1	12	
	O'DONNELL Eleanor			1						Т			4	5								8	3	T	T			11				$\top$

#### NOTES

Match points will only be recorded as such, and not also as game points.

#### LEGEND





# Badminton Mixed Team Event Group Play Stage



#### **Results**

### RANKIREDDY S/SHETTY CC (IND) - MACHUGH P/HALL A (SCO) 21-16, 21-19

Men's Double					Match N	umber: XT117
Name	CGA Code	Seed	Match	Game 1	Game 2	Game 3
RANKIREDDY Satwik SHETTY Chirag Chandrashekhar	IND	(1)	2	21	21	
MACHUGH Patrick HALL Adam	SCO	(6)	0	16	19	
	Duration* (n	ninutes)	41	15	24	
	Longest rally (se	econds)	32	28	32	
	Longest rally (s	strokes)	39	33	39	
	Average rally (se	econds)	8	8	9	
	Average rally (s	strokes)	7	6	8	
	Shuttle	es used	15	6	9	

Umpire: ROBERTSON Kamasha(TTO)

#### Service Judge:WONG David(MAS)

		KIREDDY Sa hirag Chand		MA	CHUGH Pat HALL Adam	
	Game 1	Game 2	Game 3	Game 1	Game 2	Game 3
Total points played	37	40		37	40	
Total points won	21	21		16	19	
Most consecutive points	7	1		2	3	
Match Points		2				
Game Points	2					
Points scored without service	11	15		10	15	
Points scored with service	10	6		6	4	
Biggest lead	5	3		3	1	
Biggest come back to win the game	3	1				
Service faults	1					
Penalties. Yellow / Red / Black Card (Score)						
Successful / Unsuccessful challenges	0/0	0/0		0/0	0/0	

	RANKIREDDY Satwik			2	3							6		Т		Τ	8	3 8	•				11				1	13	141	5 1	161	7 18	19 20	)	
1	SHETTY Chirag Chandrashekhar	1						4	5				7	7						10						12									21
	MACHUGH Patrick		1							4	5			7	7 8	9	)				11	12					15								
	HALL Adam					2	3						6						10					13	14									16	

		RANKIREDDY Satwik			2	3						6	7			9				11			13					15				18 19			21
	2	SHETTY Chirag Chandrashekhar	1						4	5				- 1				10			1	2				14			1	61	7		2	0	П
	2	MACHUGH Patrick		1							4				6	;			8			10					15				17			19	
		HALL Adam					2	ധ					1	5 T			7				9			11	13 14	4			16				18		П

#### NOTES

Match points will only be recorded as such, and not also as game points.

#### LEGEND





# Badminton Mixed Team Event Group Play Stage



## **Results**

# CHOPRA P/REDDY NS (IND) - CAMPBELL M/MACPHERSON J (SCO) 21-17, 21-15

Mixed Double				Match N	umber: XT117
Name	CGA Code Seed	Match	Game 1	Game 2	Game 3
CHOPRA Pranaav REDDY N. Sikki	IND (1)	2	21	21	
CAMPBELL Martin MACPHERSON Julie	SCO (6)	0	17	15	
	Duration* (minutes)	38	18	18	
	Longest rally (seconds)	47	47	40	
	Longest rally (strokes)	50	50	40	
	Average rally (seconds)	11	12	11	
	Average rally (strokes)	9	10	9	
	Shuttles used	10	4	6	

Umpire: de ALWIS EDIRISINGHE Lakpriya(SRI)

Service Judge:ZUO Justin(NZL)

		OPRA Pran EDDY N. Sik			MPBELL Ma CPHERSON	
	Game 1	Game 2	Game 3	Game 1	Game 2	Game 3
Total points played	38	36		38	36	
Total points won	21	21		17	15	
Most consecutive points	4	4		2	3	
Match Points		1				
Game Points	3					
Points scored without service	10	11		10	11	
Points scored with service	11	10		7	4	
Biggest lead	6	6			4	
Biggest come back to win the game		4				
Service faults					3	
Penalties. Yellow / Red / Black Card (Score)						
Successful / Unsuccessful challenges	0/0	0/1		0/0	0/0	

	CHOPRA Pranaav				3	4	5	6	7						9				11	12	13						15	16	,					18	192	0		
4	REDDY N. Sikki	1	2					Г			8	Г					10								14	ļ				17	1	Г					Т	21
'	CAMPBELL Martin	T	Т	Т		П		П		2		Г				6						8	9	10					12		Г	Г		T		11	617	朾
	MACPHERSON Julie			1								3	4	5				7								11					13	14	15	$\neg$	П	T	T	T
	•	•		•		•	•																		•						_	_						
	CHOPRA Pranaav	Т	1	Т	П	П	Π	Π		3	4	Г		П				8					11	12				Π	15	$\overline{}$	Г	П	17	18	192	02	1	
		-	-	-	-	-	-	+-	-	_	-	-	-	<del>  _  </del>	_		-	_	-	_		_	-	-	-			+	-	$\overline{}$		+	-	$\rightarrow$	_	-	-	

	CHOPRA Pranaav		1						3	4						- 1	8	- 1			1	1 12	4				15			1	7 18	8 19	20	21
2	REDDY N. Sikki						1	2					5	6	7			T	9 1	10				13	14	ļ			16					
-	CAMPBELL Martin			2	3	4	5				7	8					1	10					12					14						П
	MACPHERSON Julie	1						6								9				- 1	11					13			1	15				П

# NOTES

Match points will only be recorded as such, and not also as game points.

### LEGEND





# Badminton Mixed Team Event Group Play Stage



# **Results**

# Competition

Group	A
Match No	XT120
Time	14:01~17:31
Court	3

# **Competition Summary**

		Score	
	Pakistan	1 - 4	Sri Lanka
XD	BHATTI Muhammad Irfan Saeed BASHIR Palwasha	lost <b>0 - 2</b> 16:21 4:21	GOONETHILLEKA Buwaneka SIRIMANNAGE Kavidi
MS	ALI Murad	lost <b>0 - 2</b> 18:21 17:21	KARUNARATNA Dinuka
WS	SHAHZAD Mahoor	beat <b>2 - 0</b> 21:14 21:18	BERUWELAGE Madushika Dilrukshi
MD	ALI Murad BHATTI Muhammad Irfan Saeed	lost <b>0 - 2</b> 11:21 14:21	GOONETHILLEKA Buwaneka DIAS Sachin
WD	SHAHZAD Mahoor BASHIR Palwasha	lost <b>0 - 2</b> 7:21 11:21	HENDAHEWA Thilini Pramodika SIRIMANNAGE Kavidi

LEG	END									
MD	Men's Doubles	MS	Men's Singles	WD	Women's Doubles	ws	Women's Singles	XD	Mixed Doubles	
XT	Mixed Team									





# Badminton Mixed Team Event Group Play Stage



## **Results**

# BHATTI MIS/BASHIR P (PAK) - GOONETHILLEKA B/SIRIMANNAGE K (SRI) 16-21, 4-21

Mixed Double					Match N	umber: XT120
Name	CGA Code	Seed	Match	Game 1	Game 2	Game 3
BHATTI Muhammad Irfan Saeed BASHIR Palwasha	PAK	(21)	0	16	4	
GOONETHILLEKA Buwaneka SIRIMANNAGE Kavidi	SRI	(10)	2	21	21	
	Duration* (n	ninutes)	25	14	10	
	Longest rally (se	econds)	22	22	17	
	Longest rally (s	strokes)	24	24	20	
	Average rally (se	econds)	6	6	7	
	Average rally (	strokes)	6	6	6	
	Shuttle	es used	8	5	3	

Umpire: UPADHYE Vrushali(IND)

Service Judge:TAYLOR Susan(AUS)

		luhammad Ir SHIR Palwa			THILLEKA B MANNAGE K	
	Game 1	Game 2	Game 3	Game 1	Game 2	Game 3
Total points played	37	25		37	25	
Total points won	16	4		21	21	
Most consecutive points	2			4	11	
Match Points					1	
Game Points				2		
Points scored without service	8	4		9	4	
Points scored with service	8			12	17	
Biggest lead	4	1		5	17	
Biggest come back to win the game				4	1	
Service faults						
Penalties. Yellow / Red / Black Card (Score)						
Successful / Unsuccessful challenges	0/0	0/0		0/0	0/0	

	BHATTI Muhammad Irfan Saeed	1	2	3							5	6				Т	8	9	10							14				Т		T				16	$\neg$
1	BASHIR Palwasha							4							7						11	12	13							1	15						$\neg$
'	GOONETHILLEKA Buwaneka								4	5						8								10	11					П	1	16	171	8 19	20		$\neg$
	SIRIMANNAGE Kavidi				1	2	3						6	7						9							12	13	14	15							21
																																					_

_	BASHIR Palwasha	1			$\vdash$	_			3					4									$\dashv$	$\dashv$	+	$\dashv$
2	GOONETHILLEKA Buwaneka		1	2	3					6	7	8	9										T	T	寸	٦
	SIRIMANNAGE Kavidi						4	5							10	11	12	13	14	15	16	17	18	19	20 2	21

# NOTES

Match points will only be recorded as such, and not also as game points.

### LEGEND





# Badminton Mixed Team Event Group Play Stage



## **Results**

ALI Murad (PAK) - KARUNARATNA Dinuka (SRI) 18-21, 17-21

Men's Single				Match N	umber: XT120
Name	CGA Code Seed	Match	Game 1	Game 2	Game 3
ALI Murad	PAK	0	18	17	
KARUNARATNA Dinuka	SRI	2	21	21	
	Duration* (minutes)	36	17	17	
	Longest rally (seconds)	28	28	28	
	Longest rally (strokes)	25	25	25	
	Average rally (seconds)	9	9	9	
	Average rally (strokes)	7	7	8	
	Shuttles used	11	6	5	

Umpire: BARVE Sudip(IND)

**Service Judge:**SOOKDEO Shaun(TTO)

		ALI Murad		KARU	NARATNA [	Dinuka
	Game 1	Game 2	Game 3	Game 1	Game 2	Game 3
Total points played	39	38		39	38	
Total points won	18	17		21	21	
Most consecutive points	2	3		4	2	
Match Points					1	
Game Points				1		
Points scored without service	9	10		10	10	
Points scored with service	9	7		11	11	
Biggest lead	2			4	5	
Biggest come back to win the game				2		
Service faults						
Penalties. Yellow / Red / Black Card (Score)						
Successful / Unsuccessful challenges	0/0	0/0		0/0	0/0	

1	ALI Murad	1	2	Γ	3	Τ	Τ	4	1 :	5			6					Γ	7	8	9	T	1	0		11	12		13		1	Τ	Τ		$\neg$	15	16	3 1	7	1	18			$\neg$
'	KARUNARATNA Dinuka			1		2	2 ;			Т	4	5		6	7	8	9	10			Т	1	1	7	12			13			14	41	5 1	16	17			Т	1	8	Π.	19	20	21
																																												_
	ALI Murad	П	П	Т	1	Т	7	5 T :	$\overline{}$	Т		$\boldsymbol{\Lambda}$	_		6	П		П	Τ7	Τ8	Т	10		$\overline{}$	$\neg$	$\neg$	4.4		12	1		┰	7	12	$\neg$	1/	11	5 1	61	7	Т			
1 2	/ LI Maraa	1	1		1 '		-   4	٠١٠	<b>7</b>	- 1		4	၁၂		ļ۷	1		1	'	10	1	۱٤	ין י	ч			11		12	4		1	- 11	IJ	1	14	11,	י וכ	ЧI	/	- 1	- 1		

NOTES

Match points will only be recorded as such, and not also as game points.

LEGEND





# Badminton Mixed Team Event Group Play Stage



## **Results**

# SHAHZAD Mahoor (PAK) - BERUWELAGE Madushika Dilrukshi (SRI) 21-14, 21-18

Women's Single Match Number: XT120

Women's omigic				Matchill	uniber. Ar 120
Name	CGA Code Seed	Match	Game 1	Game 2	Game 3
SHAHZAD Mahoor	PAK	2	21	21	
BERUWELAGE Madushika Dilrukshi	SRI	0	14	18	
	Duration* (minutes)	27	12	14	
	Longest rally (seconds)	24	20	24	
	Longest rally (strokes)	24	15	24	
	Average rally (seconds)	8	8	8	
	Average rally (strokes)	6	6	6	
	Shuttles used	6	3	3	

Umpire: TAYLOR Susan(AUS)

Service Judge: UPADHYE Vrushali(IND)

	SH	AHZAD Mah	oor	BERUV	VELAGE Ma Dilrukshi	dushika
	Game 1	Game 2	Game 3	Game 1	Game 2	Game 3
Total points played	35	39		35	39	
Total points won	21	21		14	18	
Most consecutive points	5	4		2	3	
Match Points		1				
Game Points	1					
Points scored without service	9	9		9	9	
Points scored with service	12	12		5	9	
Biggest lead	8	3			4	
Biggest come back to win the game		4				
Service faults				1	1	
Penalties. Yellow / Red / Black Card (Score)						
Successful / Unsuccessful challenges	0/0	0/0		0/0	0/0	

1	SHAHZAD Mahoor	1		2	1	3	4	5	6	7		8	9		1	01	1		12	2	13		14				15	16	17	ŀ	18 1	19				20	2	1			
'	BERUWELAGE Madushika Dilrukshi		1		Т						2			3	Т		4	5	Π	6		7		8	9	10		П		11	П	7	12	13	14		П				
	,																						•				•														
2	SHAHZAD Mahoor	1	Γ	T	1	2					3	4	5	; [	Ī	T	6	<u> </u>	7	8			9	10	11	Ī	12	I		13	14	1	15	16			17	71	8 1	92	2(

NOTES

Match points will only be recorded as such, and not also as game points.

LEGEND





# Badminton Mixed Team Event Group Play Stage



## **Results**

# ALI M/BHATTI MIS (PAK) - GOONETHILLEKA B/DIAS S (SRI) 11-21, 14-21

Men's Double					Match N	umber: XT120
Name	CGA Code	Seed	Match	Game 1	Game 2	Game 3
ALI Murad BHATTI Muhammad Irfan Saeed	PAK	(21)	0	11	14	
GOONETHILLEKA Buwaneka DIAS Sachin	SRI	(10)	2	21	21	
	Duration* (r	minutes)	21	9	11	
	Longest rally (s	econds)	25	25	22	
	Longest rally (	strokes)	28	28	24	
	Average rally (s	econds)	7	7	7	
	Average rally (	strokes)	5	5	5	
	Shuttl	les used	9	4	5	

Umpire: SOOKDEO Shaun(TTO)

Service Judge:BARVE Sudip(IND)

	BHATTI M	ALI Murad luhammad Ir	fan Saeed		ΓHILLEKA Β DIAS Sachiι	
	Game 1	Game 2	Game 3	Game 1	Game 2	Game 3
Total points played	32	35		32	35	
Total points won	11	14		21	21	
Most consecutive points	1	2		9	5	
Match Points					3	
Game Points				1		
Points scored without service	8	11		9	11	
Points scored with service	3	3		12	10	
Biggest lead		1		11	8	
Biggest come back to win the game					1	
Service faults						
Penalties. Yellow / Red / Black Card (Score)						
Successful / Unsuccessful challenges	0/0	0/0		0/0	0/0	

	ALI Murad		1				3	Т		Т	П				П						5	6		Т		Γ		8	9								
1	BHATTI Muhammad Irfan Saeed				2			Τ		T									4							7					10	11					
'	GOONETHILLEKA Buwaneka			2				4	. 5	5	6	7	8	9	10	11	12	13					1	5 1	6 17	7				19							
	DIAS Sachin	1				3				T										14							18	3					20	21			
	ALI Murad	1			Γ	Τ	Τ	Т	13	3	Т	Т	П	П	5	6	7					Γ	Τ	Τ	T	ı	9				11				13	14	
1	ALI Murad BHATTI Muhammad Irfan Saeed	1			2		F	F	3	3		4	1	-	5	6	7			8			F	H	F	F	9		10		11		12		13	14	
2	[· ·=· ······	1			2	3	4	5	3	3		4	7		5	6	7				11	12	21:	3 1	4 1 !	5 10			10	18	11		12	20	13 ′	14	

# NOTES

Match points will only be recorded as such, and not also as game points.

### LEGEND





# Badminton Mixed Team Event Group Play Stage



## **Results**

# SHAHZAD M/BASHIR P (PAK) - **HENDAHEWA TP/SIRIMANNAGE K (SRI)** 7-21, 11-21

Women's Double					Match N	umber: XT120
Name	CGA Code	Seed	Match	Game 1	Game 2	Game 3
SHAHZAD Mahoor BASHIR Palwasha	PAK	(21)	0	7	11	
HENDAHEWA Thilini Pramodika SIRIMANNAGE Kavidi	SRI	(10)	2	21	21	
	Duration* (mi	inutes)	24	10	13	
	Longest rally (see	conds)	36	36	27	
	Longest rally (st	trokes)	40	40	33	
	Average rally (see	conds)	8	9	8	
	Average rally (st	trokes)	8	8	8	
	Shuttle	s used	5	2	3	

Umpire: UPADHYE Vrushali(IND)

Service Judge:TAYLOR Susan(AUS)

		AHZAD Mah SHIR Palwa			WA Thilini I	
	Game 1	Game 2	Game 3	Game 1	Game 2	Game 3
Total points played	28	32		28	32	
Total points won	7	11		21	21	
Most consecutive points	1	2		5	5	
Match Points					2	
Game Points				1		
Points scored without service	6	7		6	7	
Points scored with service	1	4		15	14	
Biggest lead	1			14	11	
Biggest come back to win the game				1		
Service faults						
Penalties. Yellow / Red / Black Card (Score)						
Successful / Unsuccessful challenges	0/0	0/0		0/0	0/0	

	SHAHZAD Mahoor	_	_	_	_	1	_	_	_	_	_	_		_	5		_	_	_	_	_			_	0	_				_	_	744	1	٦
	SIRIMANNAGE Kavidi							5	6	7	8						11	12	2 13	3				16	17	18	19	20	21	1				
ļ '	HENDAHEWA Thilini Pramodika		1	2	3	4							9	10	)						14	15												
1	BASHIR Palwasha						2								4	5							7											
	SHAHZAD Mahoor	1										3								6														

# NOTES

Match points will only be recorded as such, and not also as game points.

### LEGEND





# Badminton Mixed Team Event Group Play Stage



# **Results**

# Competition

Group	В
Match No	XT102
Time	09:01~12:31
Court	2

# **Competition Summary**

		Score	
	Singapore	5 - 0	Jamaica
XD	HEE Yong Kai Terry WONG Jia Ying Crystal	beat <b>2 - 0</b> 21:9 21:9	COKE Dennis WYNTER Katherine
MS	NG Zin Rei Ryan	beat <b>2 - 0</b> 21:16 21:10	RICKETTS Samuel
WS	CHUA Hui Zhen Grace	beat <b>2 - 0</b> 21:4 21:6	BAILEY Alana
MD	WONG Guang Liang Jason CHRISNANTA Danny Bawa	beat <b>2 - 0</b> 21:16 21:12	COKE Dennis McNEE Anthony
WD	ONG Ren-Ne WONG Jia Ying Crystal	beat <b>2 - 0</b> 21:3 21:6	BAILEY Alana WYNTER Katherine

LEG	END									
MD	Men's Doubles	MS	Men's Singles	WD	Women's Doubles	ws	Women's Singles	XD	Mixed Doubles	
XT	Mixed Team									





# Badminton Mixed Team Event Group Play Stage



## **Results**

# HEE Y K T/WONG J Y C (SGP) - COKE D/WYNTER K (JAM) 21-9, 21-9

Mixed Double				Match N	umber: XT102
Name	CGA Code Seed	Match	Game 1	Game 2	Game 3
HEE Yong Kai Terry WONG Jia Ying Crystal	SGP (4)	2	21	21	
COKE Dennis WYNTER Katherine	JAM (15)	0	9	9	
	Duration* (minutes)	19	10	9	
	Longest rally (seconds)	22	22	20	
	Longest rally (strokes)	21	20	21	
	Average rally (seconds)	7	8	7	
	Average rally (strokes)	5	6	5	
	Shuttles used	3	1	2	

Umpire: ZUO Justin(NZL) Service Judge: WONG David(MAS)

		E Yong Kai T G Jia Ying C			COKE Denni NTER Kathe	-
	Game 1	Game 2	Game 3	Game 1	Game 2	Game 3
Total points played	30	30		30	30	
Total points won	21	21		9	9	
Most consecutive points	3	3		1	3	
Match Points		1				
Game Points	2					
Points scored without service	9	6		8	6	
Points scored with service	12	15		1	3	
Biggest lead	12	12				
Biggest come back to win the game						
Service faults	1					
Penalties. Yellow / Red / Black Card (Score)						
Successful / Unsuccessful challenges	0/0	0/0		0/0	0/0	

	HEE Yong Kai Terry			2	3	4	5						9	10								15							20		
1	WONG Jia Ying Crystal	1							6	7	8					11	1 12	13	14					16	17	18	19	9			21
'	COKE Dennis							2							4								7							9	
	WYNTER Katherine		1									3								5	6							8	;		
		-	_	•	_	-	_			_		•	_	•			_	_	_	_							_				
	HEE Yong Kai Terry	T					5	6					_	10	11	1 12	2 13					16	17	1				T	T		
2	HEE Yong Kai Terry WONG Jia Ying Crystal	1	2	3	4		5	6		7	8	9		10	11	1 12	2 13		14	15		16	17					18	8 19	20	21
2	HEE Yong Kai Terry WONG Jia Ying Crystal COKE Dennis	1	2	3	4	1	5	6		7	8	9	3	10	11	1 12	2 13	\$	14	15	5	16	17	•				18	8 19	20	21

# NOTES

Match points will only be recorded as such, and not also as game points.

### LEGEND





# Badminton Mixed Team Event Group Play Stage



## **Results**

NG Zin Rei Ryan (SGP) - RICKETTS Samuel (JAM) 21-16, 21-10

Men's Single				Match N	umber: XT102
Name	CGA Code Seed	Match	Game 1	Game 2	Game 3
NG Zin Rei Ryan	SGP	2	21	21	
RICKETTS Samuel	JAM	0	16	10	
	Duration* (minutes)	24	12	11	
	Longest rally (seconds)	31	23	31	
	Longest rally (strokes)	28	16	28	
	Average rally (seconds)	9	9	9	
	Average rally (strokes)	6	6	6	
	Shuttles used	Ω	5	2	

Umpire: SEMUGABI Harriet(UGA)

Service Judge:de ALWIS EDIRISINGHE Lakpriya(SRI)

	NO	G Zin Rei Ry	an	RIC	CKETTS San	nuel
	Game 1	Game 2	Game 3	Game 1	Game 2	Game 3
Total points played	37	31		37	31	
Total points won	21	21		16	10	
Most consecutive points	2	3		4	1	
Match Points		1				
Game Points	2					
Points scored without service	12	8		11	8	
Points scored with service	9	13		5	2	
Biggest lead	5	11		1		
Biggest come back to win the game	1					
Service faults					2	
Penalties. Yellow / Red / Black Card (Score)						
Successful / Unsuccessful challenges	0/0	0/0		0/0	0/0	

1	NG Zin Rei Ryan	1		2		3	4	5		6	7						8		9		10	11		12	213			14	15	5	16	17	18	3	19	20	21
l '	RICKETTS Samuel		1		2				3			4	5	6	7	8		9		10			11			12	13			14	4			15	5		16
2	NG Zin Rei Ryan	1		2	3	4		5	6			7	8	9		10			11		12	13		14	115	16	17	1	18	19	20	21	1				

NOTES

Match points will only be recorded as such, and not also as game points.

LEGEND





# Badminton Mixed Team Event Group Play Stage



## **Results**

CHUA Hui Zhen Grace (SGP) - BAILEY Alana (JAM) 21-4, 21-6

Women's Single				Match N	umber: XT102
Name	CGA Code Seed	Match	Game 1	Game 2	Game 3
CHUA Hui Zhen Grace	SGP	2	21	21	
BAILEY Alana	JAM	0	4	6	
	Duration* (minutes)	18	7	10	
	Longest rally (seconds)	19	15	19	
	Longest rally (strokes)	17	12	17	
	Average rally (seconds)	7	7	8	
	Average rally (strokes)	4	4	4	
	Shuttles used	4	1	3	

Umpire: WONG David(MAS)

Service Judge:ZUO Justin(NZL)

	СНО	A Hui Zhen (	Grace	E	BAILEY Alan	а
	Game 1	Game 2	Game 3	Game 1	Game 2	Game 3
Total points played	25	27		25	27	
Total points won	21	21		4	6	
Most consecutive points	11	7		1	1	
Match Points		1				
Game Points	1					
Points scored without service	3	5		2	5	
Points scored with service	18	16		2	1	
Biggest lead	17	15		1		
Biggest come back to win the game	1					
Service faults	1			1		
Penalties. Yellow / Red / Black Card (Score)						
Successful / Unsuccessful challenges	0/0	0/0		0/0	0/0	

1	CHUA Hui Zhen Grace		1	2	3	4	5	6	7	8			9		10	11	12	13	14	15	16	17	18	19	20	21
'	BAILEY Alana	1								Π	2	3		4												

- 1	2		 -	-	1 -		 ١.			_	•	 			 . ~	 . –	. 9	 . 9		-01		
	_	BAILEY Alana				1		2	3				4	5					6			
-																					_	

NOTES

Match points will only be recorded as such, and not also as game points.

LEGEND





# Badminton Mixed Team Event Group Play Stage



## **Results**

# WONG G L J/CHRISNANTA D B (SGP) - COKE D/McNEE A (JAM) 21-16, 21-12

Men's Double				Match N	umber: XT102
Name	CGA Code Seed	Match	Game 1	Game 2	Game 3
WONG Guang Liang Jason CHRISNANTA Danny Bawa	SGP (4)	2	21	21	
COKE Dennis McNEE Anthony	JAM (15)	0	16	12	
	Duration* (minutes)	26	13	12	
	Longest rally (seconds)	24	24	17	
	Longest rally (strokes)	29	29	17	
	Average rally (seconds)	6	7	6	
	Average rally (strokes)	5	6	5	
	Shuttles used	9	5	4	

Umpire: de ALWIS EDIRISINGHE Lakpriya(SRI)

Service Judge:SEMUGABI Harriet(UGA)

		Guang Lian NANTA Danr			COKE Denni cNEE Antho	-
	Game 1	Game 2	Game 3	Game 1	Game 2	Game 3
Total points played	37	33		37	33	
Total points won	21	21		16	12	
Most consecutive points	5	9		5	2	
Match Points		1				
Game Points	1					
Points scored without service	6	8		6	8	
Points scored with service	15	13		10	4	
Biggest lead	7	9		2	4	
Biggest come back to win the game	2	4				
Service faults						
Penalties. Yellow / Red / Black Card (Score)						
Successful / Unsuccessful challenges	0/0	0/0		0/0	0/0	

1	WONG Guang Liang Jason CHRISNANTA Danny Bawa	1	2	3	4	5				6	7	8	9	10	0		11							12		13				14	15		16	3 17	7 18	19	20	21
'	COKE Dennis McNEE Anthony						1	2	3						4	. 5		6	7	R	a	10	11		12		13	14	15			16			L		F	
	iniert 22 / uranerry						Ι.	-	_									I۷	_ ′	10	13	10	ייי				10	ביו	10	1								
	WONG Guang Liang Jason CHRISNANTA Danny Bawa	1		-	2	-		3		4		5	F	F	F	6	F		Ī				12		14	15			17		18	19	20	021	 ]			

NOTES

Match points will only be recorded as such, and not also as game points.

LEGEND





# Badminton Mixed Team Event Group Play Stage



## **Results**

# ONG R N/WONG J Y C (SGP) - BAILEY A/WYNTER K (JAM) 21-3, 21-6

Women's Double				Match N	umber: XT102
Name	CGA Code Seed	Match	Game 1	Game 2	Game 3
ONG Ren-Ne WONG Jia Ying Crystal	SGP (4)	2	21	21	
BAILEY Alana WYNTER Katherine	JAM (15)	0	3	6	
	Duration* (minutes)	16	8	8	
	Longest rally (seconds)	42	42	24	
	Longest rally (strokes)	32	32	19	
	Average rally (seconds)	11	11	11	
	Average rally (strokes)	7	8	7	
	Shuttles used	2	1	1	

 Umpire: ZUO Justin(NZL)
 Service Judge:WONG David(MAS)

		ONG Ren-No G Jia Ying C	-	_	BAILEY Alan NTER Kathe	
	Game 1	Game 2	Game 3	Game 1	Game 2	Game 3
Total points played	24	27		24	27	
Total points won	21	21		3	6	
Most consecutive points	5	6			1	
Match Points		2				
Game Points	1					
Points scored without service	3	5		3	5	
Points scored with service	18	16			1	
Biggest lead	18	15				
Biggest come back to win the game						
Service faults						
Penalties. Yellow / Red / Black Card (Score)						
Successful / Unsuccessful challenges	0/0	0/0		0/0	0/0	

	ONG Ren-Ne	1	2	3	4	5	6									13	14	15							
1	WONG Jia Ying Crystal								7	8	9	10	11	12						16	17	18	19	20	21
'	BAILEY Alana							1											3					П	П
	WYNTER Katherine														2										П

	ONG Ren-Ne	1	2	3	4	.				6	7	8	9	10	11	12			1	41	51	617	18	19 2	ו	П
2	WONG Jia Ying Crystal						5											3		Τ						21
-	BAILEY Alana							2	3										5	Т						П
	WYNTER Katherine					1								П			4	T	T	Т					6	

# NOTES

Match points will only be recorded as such, and not also as game points.

### LEGEND





# Badminton Mixed Team Event Group Play Stage



# **Results**

# Competition

Group	В
Match No	XT103
Time	09:01~12:31
Court	4

# **Competition Summary**

		Score	
	Mauritius	5 - 0	Zambia
MS	PAUL Georges Julien	beat <b>2 - 0</b> 21:19 22:20	MULENGA Kalombo
WS	FOO KUNE Kate	beat <b>2 - 0</b> 21:15 21:8	SIAMUPANGILA Ogar
MD	LUBAH Aatish	beat	MULENGA Kalombo
	PAUL Christopher Jean	<b>2 - 0</b> 21:10 21:15	MULENGA Chongo
WD	FOO KUNE Kate	beat	SIAMUPANGILA Ogar
	ALLET Aurelie Marie Elisa	<b>2 - 0</b> 21:15 21:18	SIAMUPANGILA Everlyn
XD	PAUL Georges Julien	beat	MULENGA Chongo
	ALLET Aurelie Marie Elisa	<b>2 - 0</b> 21:9 21:16	SIAMUPANGILA Everlyn

LEG	END									
MD	Men's Doubles	MS	Men's Singles	WD	Women's Doubles	ws	Women's Singles	XD	Mixed Doubles	
XT	Mixed Team									





# Badminton Mixed Team Event Group Play Stage



## **Results**

PAUL Georges Julien (MRI) - MULENGA Kalombo (ZAM) 21-19, 22-20

Men's Single				Match N	umber: XT103
Name	CGA Code Seed	Match	Game 1	Game 2	Game 3
PAUL Georges Julien	MRI	2	21	22	
MULENGA Kalombo	ZAM	0	19	20	
	Duration* (minutes)	35	17	17	
	Longest rally (seconds)	33	33	22	
	Longest rally (strokes)	29	29	23	
	Average rally (seconds)	11	12	11	
	Average rally (strokes)	7	8	7	
	Shuttles used	5	2	3	

Umpire: TAN AI TENG Kristil(MAS)

Service Judge:TEMPLE Stephen(WAL)

	PAU	L Georges J	lulien	MUI	mbo	
	Game 1	Game 2	Game 3	Game 1	Game 2	Game 3
Total points played	40	42		40	42	
Total points won	21	22		19	20	
Most consecutive points	2	3		3	3	
Match Points		3				
Game Points	2					
Points scored without service	12	11		12	11	
Points scored with service	9	11		7	9	
Biggest lead	7	9				
Biggest come back to win the game						
Service faults						
Penalties. Yellow / Red / Black Card (Score)						
Successful / Unsuccessful challenges	0/0	0/0		0/0	0/0	

1	PAUL Georges Julien	1	2	2		3	1	4	5	5		6	<b>;</b>	7		-	8		1	9	ı		1	0 1	11	1	2						1	3					14	4	1	5	1	6	-		17	11	B 1	9			20	)	2	1		
'	MULENGA Kalombo		Г		1		Τ			Т	2		T		3			4	·T		5	5		Τ				6	7	Т	8	9			10	1	1 1	12		13		1.	4		5	16		Г	Т	7	17	18		19	9	1		
	•											_										_																_																		_		
2	PAUL Georges Julien	1	2	2 :	3	4	Т		5	5		6	;		Τ	Т	7	8	1	9	1	0		ŀ	11	1	2	13	Г	1	14	15		T	16		Т	П	_	Г	1	7	Τ	Т	7	18		Γ	1	9			20	)	Т	2	12	2

NOTES

Match points will only be recorded as such, and not also as game points.

LEGEND









## **Results**

FOO KUNE Kate (MRI) - SIAMUPANGILA Ogar (ZAM) 21-15, 21-8

Women's Single				Match N	umber: XT103
Name	CGA Code Seed	Match	Game 1	Game 2	Game 3
FOO KUNE Kate	MRI	2	21	21	
SIAMUPANGILA Ogar	ZAM	0	15	8	
	Duration* (minutes)	26	13	12	
	Longest rally (seconds)	25	25	25	
	Longest rally (strokes)	18	18	18	
	Average rally (seconds)	10	10	11	
	Average rally (strokes)	5	5	6	

Shuttles used

Umpire: BRAMLEY Richard(NZL)

Service Judge:ISMAIL Nazib(BAN)

	FC	OO KUNE K	ate	SIAN	MUPANGILA	Ogar
	Game 1	Game 2	Game 3	Game 1	Game 2	Game 3
Total points played	36	29		36	29	
Total points won	21	21		15	8	
Most consecutive points	4	8		3	1	
Match Points		1				
Game Points	3					
Points scored without service	11	7		10	7	
Points scored with service	10	14		5	1	
Biggest lead	9	13				
Biggest come back to win the game						
Service faults						
Penalties. Yellow / Red / Black Card (Score)						
Successful / Unsuccessful challenges	0/0	0/0		0/0	0/0	

1	FOO KUNE Kate	1		2		3	4	5	5		6	7	8	9	10	)	1	1	12	13	3		1	41	5					16		17		1	8 1	9	2	20			2	1
'	SIAMUPANGILA Ogar		1		2				3	3						4	ŀ				5	6			Ţ	7	8	9	10		11		12	2		1	3		14	1:	5	
2	FOO KUNE Kate	1		2	3			4	ŀ	1	5	6	7	8	9	1	0 1	1	12	13	3	14	11	5 1	6	ŀ	17		18	19		20	21									
	SIAMUPANGILA Ogar		1			2	3		4	1								T	П		5		Τ		(	ŝ		7			8			1								

NOTES

Match points will only be recorded as such, and not also as game points.

LEGEND





# Badminton Mixed Team Event Group Play Stage



## **Results**

# LUBAH A/PAUL CJ (MRI) - MULENGA K/MULENGA C (ZAM) 21-10, 21-15

Men's Double				Match N	umber: XT103
Name	CGA Code Seed	Match	Game 1	Game 2	Game 3
LUBAH Aatish PAUL Christopher Jean	MRI (8)	2	21	21	
MULENGA Kalombo MULENGA Chongo	ZAM (13)	0	10	15	
	Duration* (minutes)	24	11	12	
	Longest rally (seconds)	22	20	22	
	Longest rally (strokes)	18	18	16	
	Average rally (seconds)	10	11	10	
	Average rally (strokes)	5	6	5	
	Shuttles used	4	2	2	

Umpire: TEMPLE Stephen(WAL)

### Service Judge:TAN AI TENG Kristil(MAS)

		UBAH Aatis Christophe			LENGA Kalo LENGA Cho	
	Game 1	Game 2	Game 3	Game 1	Game 2	Game 3
Total points played	31	36		31	36	
Total points won	21	21		10	15	
Most consecutive points	4	4		2	1	
Match Points		1				
Game Points	1					
Points scored without service	8	10		7	10	
Points scored with service	13	11		3	5	
Biggest lead	11	6			3	
Biggest come back to win the game		3				
Service faults						
Penalties. Yellow / Red / Black Card (Score)						
Successful / Unsuccessful challenges	0/0	0/0		0/0	0/0	

	LUBAH Aatish	1	2	3				Τ							9	10	11	12				14						18					
1	PAUL Christopher Jean							7	4 !	5	6	7	8							13				15	16	17					19	20	21
'	MULENGA Kalombo				1	2	3	ī											5				7						9	10			
	MULENGA Chongo							T						4							6						8						
																																	_

	LUBAH Aatish				2						5			П	Г	Т	Т	8						11	12				Т	Т	Т		17	18	192	202	1
2	PAUL Christopher Jean		1					3	4					6	7			T			9	10		T	T			131	14	151	16			П	T	T	٦
2	MULENGA Kalombo	1				3	4					6	7						10	11						13	14				T						٦
	MULENGA Chongo			2						5					1	8	9						12		T						Π.	15	$\neg$	$\neg$	Т		٦

# NOTES

Match points will only be recorded as such, and not also as game points.

### LEGEND



# Badminton Mixed Team Event Group Play Stage



## **Results**

# FOO KUNE K/ALLET AME (MRI) - SIAMUPANGILA O/SIAMUPANGILA E (ZAM) 21-15, 21-18

Women's Double				Match N	umber: XT103
Name	CGA Code Seed	Match	Game 1	Game 2	Game 3
FOO KUNE Kate ALLET Aurelie Marie Elisa	MRI (8)	2	21	21	
SIAMUPANGILA Ogar SIAMUPANGILA Everlyn	ZAM (13)	0	15	18	
	Duration* (minutes)	24	11	11	
	Longest rally (seconds)	34	34	19	
	Longest rally (strokes)	32	32	16	
	Average rally (seconds)	9	10	9	
	Average rally (strokes)	5	6	5	
	Shuttles used	3	2	1	

Umpire: ISMAIL Nazib(BAN)

Service Judge:BRAMLEY Richard(NZL)

		OO KUNE Ka Aurelie Mar			MUPANGILA JPANGILA E	
	Game 1	Game 2	Game 3	Game 1	Game 2	Game 3
Total points played	36	39		36	39	
Total points won	21	21		15	18	
Most consecutive points	2	3		1	4	
Match Points		1				
Game Points	1					
Points scored without service	13	11		12	11	
Points scored with service	8	10		3	7	
Biggest lead	8	5			3	
Biggest come back to win the game		3				
Service faults						
Penalties. Yellow / Red / Black Card (Score)						
Successful / Unsuccessful challenges	0/0	0/0		0/0	0/0	

Г		FOO KUNE Kate	1	2	3					6					9			1	1 12	2			14	15	16					1	8			20	21
	1	ALLET Aurelie Marie Elisa					4	5				7	8			•	10				13	3						17				19			٦
	'	SIAMUPANGILA Ogar				1					3					5				7						9	10				13				
		SIAMUPANGILA Everlyn							2					4			6	3				8							11	12			15		П

	FOO KUNE Kate		1	2	3					6						10										12				1	516		Т	1	81	92	0 2	1
2	ALLET Aurelie Marie Elisa						4	5	П			7	8	9								11					•	13	14				17		Т	Т	Т	7
_	SIAMUPANGILA Ogar					2					4						6	7	8	9	10						15					17			T			7
	SIAMUPANGILA Everlyn	1							3						5					П			1111	213	14	. 1			1	6			1	18	Т	Т		٦

NOTES

Match points will only be recorded as such, and not also as game points.

LEGEND





# Badminton Mixed Team Event Group Play Stage



## **Results**

# PAUL GJ/ALLET AME (MRI) - MULENGA C/SIAMUPANGILA E (ZAM) 21-9, 21-16

Mixed Double				Match N	umber: XT103
Name	CGA Code Seed	Match	Game 1	Game 2	Game 3
PAUL Georges Julien ALLET Aurelie Marie Elisa	MRI (8)	2	21	21	
MULENGA Chongo SIAMUPANGILA Everlyn	ZAM (13)	0	9	16	
	Duration* (minutes)	22	9	12	
	Longest rally (seconds)	20	20	19	
	Longest rally (strokes)	20	20	17	
	Average rally (seconds)	9	10	9	
	Average rally (strokes)	6	6	6	
	Shuttles used	3	2	1	

Umpire: TAN AI TENG Kristil(MAS)

Service Judge:TEMPLE Stephen(WAL)

		L Georges J Aurelie Mar			LENGA Cho JPANGILA E	
	Game 1	Game 2	Game 3	Game 1	Game 2	Game 3
Total points played	30	37		30	37	
Total points won	21	21		9	16	
Most consecutive points	6	3		2	1	
Match Points		2				
Game Points	1					
Points scored without service	6	11		5	11	
Points scored with service	15	10		4	5	
Biggest lead	12	6			1	
Biggest come back to win the game		1				
Service faults						
Penalties. Yellow / Red / Black Card (Score)						
Successful / Unsuccessful challenges	0/0	0/0		0/0	0/0	

_							,					_		_		_											_			_		_
		PAUL Georges Julien	1	2	3	4	5	6	7						10									15	16	3 17	118	š	1	'		.
	1	ALLET Aurelie Marie Elisa										8	9				11	12	13	14	1			T		T	Ī			19	20	21
		MULENGA Chongo								1	2					4												8	9			
		SIAMUPANGILA Everlyn												3							5	6	7					Ī				

	PAUL Georges Julien		1	2	3						6	7			9	9 1	01	112				14	15 1	6			18	19			2	1
2	ALLET Aurelie Marie Elisa						4	5						8		Т			1	3					17			П		20		7
2	MULENGA Chongo	1							4	5				7	7					9	10					12 13	3				16	1
	SIAMUPANGILA Everlyn				2	2 3	Т						6			Т			8	T				11				ľ	14 15			٦

# NOTES

Match points will only be recorded as such, and not also as game points.

### LEGEND





# Badminton Mixed Team Event Group Play Stage



# **Results**

# Competition

Group	В
Match No	XT110
Time	19:01~22:31
Court	3

# **Competition Summary**

		Score	
	Singapore	5 - 0	Zambia
XD	WONG Guang Liang Jason	beat	MULENGA Kalombo
	ONG Ren-Ne	<b>2 - 0</b> 21:10 21:10	SIAMUPANGILA Ogar
MS	NG Zin Rei Ryan	beat <b>2 - 0</b> 21:14 21:11	MULENGA Chongo
WS	CHUA Hui Zhen Grace	beat <b>2 - 0</b> 21:3 21:2	SIAMUPANGILA Everlyn
MD	HEE Yong Kai Terry	beat	MULENGA Kalombo
	CHRISNANTA Danny Bawa	<b>2 - 0</b> 21:4 21:18	MULENGA Chongo
WD	ONG Ren-Ne	beat	SIAMUPANGILA Ogar
	WONG Jia Ying Crystal	<b>2 - 0</b> 21:7 21:9	SIAMUPANGILA Everlyn

LEG	END									
MD	Men's Doubles	MS	Men's Singles	WD	Women's Doubles	ws	Women's Singles	XD	Mixed Doubles	
XT	Mixed Team									





# Badminton Mixed Team Event Group Play Stage



## **Results**

# WONG G L J/ONG R N (SGP) - MULENGA K/SIAMUPANGILA O (ZAM) 21-10, 21-10

Mixed Double				Match N	umber: XT110
Name	CGA Code Seed	Match	Game 1	Game 2	Game 3
WONG Guang Liang Jason ONG Ren-Ne	SGP (4)	2	21	21	
MULENGA Kalombo SIAMUPANGILA Ogar	ZAM (13)	0	10	10	
	Duration* (minutes)	21	10	10	
	Longest rally (seconds)	24	24	20	
	Longest rally (strokes)	23	23	20	
	Average rally (seconds)	8	8	8	
	Average rally (strokes)	5	6	5	
	Shuttles used	4	2	2	

Umpire: KGABOETSILE Emmanuel(BOT)

### Service Judge: ROBERTSON Kamasha (TTO)

		Guang Lian ONG Ren-No			LENGA Kalo //UPANGILA	
	Game 1	Game 2	Game 3	Game 1	Game 2	Game 3
Total points played	31	31		31	31	
Total points won	21	21		10	10	
Most consecutive points	5	5		3	1	
Match Points		2				
Game Points	1					
Points scored without service	7	9		6	9	
Points scored with service	14	12		4	1	
Biggest lead	13	11			1	
Biggest come back to win the game		1				
Service faults						
Penalties. Yellow / Red / Black Card (Score)						
Successful / Unsuccessful challenges	0/0	0/0		0/0	0/0	

	WONG Guang Liang Jason								6	7									14						18	19						
1	ONG Ren-Ne	1	2	3	4	5						8	9	10	11	12	13				15	16	17								20	21
'	MULENGA Kalombo						1	2										4						6								
	SIAMUPANGILA Ogar		Г								3									5							7	8	9	10		
			_	•	_		•	•									•				_	•		•	•			•				
	WONG Guang Liang Jason			Г	Π	3	Г	Π	Τ					Γ	10		Г	Π	Г	12	13						17	118	B 19	9 20	)	
2	WONG Guang Liang Jason ONG Ren-Ne		1	2		3		4	5	6	7	8	9		10		11			12	13	_	14	15	16	i	17	18	8 19	9 20	-	21
2			1	2	2	3		4	5	6	7	8	9	4	10		11	6	7	12	13	_	14	15	16	9	17	18	8 19	9 20	-	21

# NOTES

Match points will only be recorded as such, and not also as game points.

### LEGEND





# Badminton Mixed Team Event Group Play Stage



## **Results**

NG Zin Rei Ryan (SGP) - MULENGA Chongo (ZAM) 21-14, 21-11

Men's Single				Match N	umber: XT110
Name	CGA Code Seed	Match	Game 1	Game 2	Game 3
NG Zin Rei Ryan	SGP	2	21	21	
MULENGA Chongo	ZAM	0	14	11	
	Duration* (minutes)	25	12	12	
	Longest rally (seconds)	24	24	21	
	Longest rally (strokes)	17	17	17	
	Average rally (seconds)	10	11	10	
	Average rally (strokes)	6	6	6	
	Shuttles used	6	4	2	

Umpire: SPEIGHT Gail(AUS)

Service Judge:HOARE Kelly(AUS)

	NO	3 Zin Rei Ry	<i>r</i> an	MU	LENGA Cho	ngo
	Game 1	Game 2	Game 3	Game 1	Game 2	Game 3
Total points played	35	32		35	32	
Total points won	21	21		14	11	
Most consecutive points	8	4		2	1	
Match Points		2				
Game Points	1					
Points scored without service	9	9		8	9	
Points scored with service	12	12		6	2	
Biggest lead	7	11		3		
Biggest come back to win the game	3					
Service faults						
Penalties. Yellow / Red / Black Card (Score)						
Successful / Unsuccessful challenges	0/0	0/0		0/0	0/0	

1	NG Zin Rei Ryan	1	2				3	4	Γ		5	6			7	7	Τ	8	3	9			T	7	10		11	12	13	14	15	16	17	11	81	9	20	0 21
'	MULENGA Chongo			1	1 :	2			3	4	Т		5	6	3 🗆	7	8	3	9	1	1	0 1	1 1	2		13	П		П						Т	1	4	
2	NG Zin Rei Ryan	1	2	3	3	4	5		6	7	Т	8	9	T	1	01	1 1:	2	Т	1:	3	14	41	5	T	16	17		18	19			20	)	2	1		

NOTES

Match points will only be recorded as such, and not also as game points.

LEGEND





# Badminton Mixed Team Event Group Play Stage



## **Results**

CHUA Hui Zhen Grace (SGP) - SIAMUPANGILA Everlyn (ZAM) 21-3, 21-2

Women's Single				Match N	umber: XT110
Name	CGA Code Seed	Match	Game 1	Game 2	Game 3
CHUA Hui Zhen Grace	SGP	2	21	21	
SIAMUPANGILA Everlyn	ZAM	0	3	2	
	Duration* (minutes)	16	8	7	
	Longest rally (seconds)	18	18	16	
	Longest rally (strokes)	14	14	13	
	Average rally (seconds)	7	8	7	
	Average rally (strokes)	4	4	4	
	Shuttles used	4	2	2	

Umpire: MUKHERJEE Bikash(NZL)

Service Judge:KGABOETSILE Emmanuel(BOT)

	СНО	A Hui Zhen (	Grace	SIAMI	JPANGILA E	Everlyn
	Game 1	Game 2	Game 3	Game 1	Game 2	Game 3
Total points played	24	23		24	23	
Total points won	21	21		3	2	
Most consecutive points	11	8				
Match Points		1				
Game Points	1					
Points scored without service	4	2		3	2	
Points scored with service	17	19				
Biggest lead	18	19				
Biggest come back to win the game						
Service faults						
Penalties. Yellow / Red / Black Card (Score)						
Successful / Unsuccessful challenges	0/0	0/0		0/0	0/0	

1	CHUA Hui Zhen Grace	1		2	3	4	5	6		7	8	9		10	11	12	13	14	15	16	17	18	19	20 21
'	SIAMUPANGILA Everlyn		1						2				3											
2	CHUA Hui Zhen Grace	1	2	3	4	5	6	7	8	9		10	11	12	13	14	15		16	17	18	19	20	21

NOTES

Match points will only be recorded as such, and not also as game points.

LEGEND





# Badminton Mixed Team Event Group Play Stage



### Results

# HEE Y K T/CHRISNANTA D B (SGP) - MULENGA K/MULENGA C (ZAM) 21-4, 21-18

Men's Double Match Number: XT110 CGA Game 2 Name Seed Match Game 1 Game 3 Code SGP 2 21 21 **HEE Yong Kai Terry** (4) **CHRISNANTA Danny Bawa** ZAM 0 18 (13) 4 MULENGA Kalombo MULENGA Chongo Duration\* (minutes) 13 21 7 Longest rally (seconds) 30 19 30 Longest rally (strokes) 35 17 35 Average rally (seconds) 6 5 8 Average rally (strokes) 5 3 7 Shuttles used 5 1 4

Umpire: ROBERTSON Kamasha(TTO)

Service Judge:SPEIGHT Gail(AUS)

	HEE CHRISN	Yong Kai T NANTA Danr	erry ny Bawa		LENGA Kalo ILENGA Cho	
	Game 1	Game 2	Game 3	Game 1	Game 2	Game 3
Total points played	25	39		25	39	
Total points won	21	21		4	18	
Most consecutive points	11	3		1	4	
Match Points		3				
Game Points	3					
Points scored without service	4	10		3	10	
Points scored with service	17	11		1	8	
Biggest lead	18	5			1	
Biggest come back to win the game		1				
Service faults		1			1	
Penalties. Yellow / Red / Black Card (Score)						
Successful / Unsuccessful challenges	0/0	0/0		0/0	0/0	

	HEE Yong Kai Terry	1	2	3	4	5	6	7				9	10	11	12	13	14	15	16	17	18	19	20	П	П	
1	CHRISNANTA Danny Bawa									8													П	$\neg$		21
'	MULENGA Kalombo								1												П			3	4	
	MULENGA Chongo										2		П							П	П	П	П	T	$\neg$	

	HEE Yong Kai Terry					3	4				7											1:	2			14						18	192	20		
1 2	CHRISNANTA Danny Bawa	1	2		Π			5	6					8	9	10	11							13				7	15 1	61	7					21
-	MULENGA Kalombo							3				5	6										12	2			14	15						1	7 18	;
	MULENGA Chongo			1	2				Т	4								7	8	9	10 ·	11			13						16	3				

### NOTES

Match points will only be recorded as such, and not also as game points.

### LEGEND



# Badminton Mixed Team Event Group Play Stage



## **Results**

ONG R N/WONG J Y C (SGP) - SIAMUPANGILA O/SIAMUPANGILA E (ZAM) 21-7, 21-9

Women's Double				Match N	umber: XT110
Name	CGA Code Seed	Match	Game 1	Game 2	Game 3
ONG Ren-Ne WONG Jia Ying Crystal	SGP (4)	2	21	21	
SIAMUPANGILA Ogar SIAMUPANGILA Everlyn	ZAM (13)	0	7	9	
	Duration* (minutes)	19	8	10	
	Longest rally (seconds)	37	37	20	
	Longest rally (strokes)	32	32	19	
	Average rally (seconds)	10	10	10	
	Average rally (strokes)	7	6	8	
	Shuttles used	4	1	3	

Umpire: HOARE Kelly(AUS)

### Service Judge:MUKHERJEE Bikash(NZL)

		ONG Ren-Ne G Jia Ying C	-		MUPANGILA JPANGILA E	
	Game 1	Game 2	Game 3	Game 1	Game 2	Game 3
Total points played	28	30		28	30	
Total points won	21	21		7	9	
Most consecutive points	7	4		2	2	
Match Points		2				
Game Points	1					
Points scored without service	5	7		5	7	
Points scored with service	16	14		2	2	
Biggest lead	14	12				
Biggest come back to win the game						
Service faults						
Penalties. Yellow / Red / Black Card (Score)						
Successful / Unsuccessful challenges	0/0	0/0		0/0	0/0	

	ONG Ren-Ne								7	8				10	11							14	41:	5 16	17	18	19	20	21
1	WONG Jia Ying Crystal	1	2	3	4	5	6					9							12	13	1								
l '	SIAMUPANGILA Ogar										2					4	5	6											
	SIAMUPANGILA Everlyn							1					3								7								

	ONG Ren-Ne	1					П	П		7	8										14	15		Т	Т		П	2	0	Т
2	WONG Jia Ying Crystal			2	3	4	5	6					9	10	11	12	13					T	1	6 1	7	18	19			21
-	SIAMUPANGILA Ogar								2									4	5	6					1			8		
	SIAMUPANGILA Everlyn		1									3											7	T	Т				9	

# NOTES

Match points will only be recorded as such, and not also as game points.

### LEGEND





# Badminton Mixed Team Event Group Play Stage



# **Results**

# Competition

Group	В
Match No	XT111
Time	19:01~22:31
Court	4

# **Competition Summary**

		Score	
	Mauritius	5 - 0	Jamaica
MS	PAUL Georges Julien	beat <b>2 - 1</b> 18:21 21:17 21:14	RICKETTS Samuel
WS	FOO KUNE Kate	beat <b>2 - 0</b> 21:7 21:6	BAILEY Alana
MD	LUBAH Aatish	beat	McNEE Anthony
	PAUL Christopher Jean	<b>2 - 1</b> 21:19 18:21 21:13	COKE Dennis
WD	FOO KUNE Kate	beat	BAILEY Alana
	CHAN-LAM Nicki	<b>2 - 1</b> 17:21 21:14 21:5	WYNTER Katherine
XD	PAUL Georges Julien	beat	WYNTER Katherine
	ALLET Aurelie Marie Elisa	<b>2 - 0</b> 21:14 21:15	McNEE Anthony

LEG	END								
MD	Men's Doubles	MS	Men's Singles	WD	Women's Doubles	ws	Women's Singles	XD	Mixed Doubles
XT	Mixed Team								





# Badminton Mixed Team Event Group Play Stage



## **Results**

PAUL Georges Julien (MRI) - RICKETTS Samuel (JAM) 18-21, 21-17, 21-14

			Match N	umber: XT111
CGA Code Seed	Match	Game 1	Game 2	Game 3
MRI	2	18	21	21
JAM	1	21	17	14
Duration* (minutes)	50	14	17	15
Longest rally (seconds)	31	31	26	25
Longest rally (strokes)	30	30	25	25
	MRI  JAM  Duration* (minutes)  Longest rally (seconds)	MRI         2           JAM         1           Duration* (minutes)         50           Longest rally (seconds)         31	MRI         2         18           JAM         1         21           Duration* (minutes)         50         14           Longest rally (seconds)         31         31	CGA Code         Seed         Match         Game 1         Game 2           MRI         2         18         21           JAM         1         21         17           Duration* (minutes)         50         14         17           Longest rally (seconds)         31         31         26

9

7

13

Average rally (seconds)

Average rally (strokes)

Shuttles used

Umpire: VAN-DER-MERWE Andre(RSA)

Service Judge:YUH-CHERNG Ting(SGP)

10

9

7

10

7

4

	PAU	L Georges J	ulien	RIC	CKETTS San	nuel
	Game 1	Game 2	Game 3	Game 1	Game 2	Game 3
Total points played	39	38	35	39	38	35
Total points won	18	21	21	21	17	14
Most consecutive points	2	3	3	5	2	1
Match Points			2			
Game Points		3		3		
Points scored without service	10	9	12	10	8	12
Points scored with service	8	12	9	11	9	2
Biggest lead	3	6	7	4	1	2
Biggest come back to win the game		1	2	3		
Service faults						
Penalties. Yellow / Red / Black Card (Score)						
Successful / Unsuccessful challenges	0/0	0/0	0/0	0/0	0/0	0/0

1	PAUL Georges Julien	1	2			3		4	5		16	3 7	7 8		9							10	11			1	12	13		1.	4	15	16		1	71	8
_ '	RICKETTS Samuel			1	2		3		4	ŀ	5			6		7	8	9	10	11	12			13	141	15		1	61	7	18	3		192	20		21
2	PAUL Georges Julien		1	2	3			4	5 6	3 7	7			8			9	10		11	12	13	14	1	15 1	16			1	7		18	19	20		2	1
-	RICKETTS Samuel	1				2	3				4	1 5	5 6		7	8			9					10		1	11	12 1	13	1.	415	5		1	161	7	
2	PAUL Georges Julien			1	2		3		4	Ļ		5 6	3	7	8		9	10	11		12	13		14	1	15	•	16	1	7 1	8 19	20	)	21			
3	RICKETTS Samuel	1	2			3	T	4	5	6	3	Т	7	Т		8				9			10	1	11	1	12	7	3				14				

NOTES

Match points will only be recorded as such, and not also as game points.

LEGEND





# **Badminton Mixed Team Event Group Play Stage**



## **Results**

FOO KUNE Kate (MRI) - BAILEY Alana (JAM) 21-7, 21-6

Women's Single Match Number: XT111

Name	CGA Code Seed	Match	Game 1	Game 2	Game 3
FOO KUNE Kate	MRI	2	21	21	
BAILEY Alana	JAM	0	7	6	
	Duration* (minutes)	19	9	9	
	Longest rally (seconds)	127	127	18	
	Longest rally (strokes)	14	13	14	
	Average rally (seconds)	11	13	9	
	Average rally (strokes)	5	5	5	
	Shuttles used	2	1	1	

Umpire: PILVEN Greg(AUS)

Service Judge:GUBB Trish(NZL)

	FC	OO KUNE K	ate	E	BAILEY Alan	а
	Game 1	Game 2	Game 3	Game 1	Game 2	Game 3
Total points played	28	27		28	27	
Total points won	21	21		7	6	
Most consecutive points	8	7				
Match Points		2				
Game Points	2					
Points scored without service	8	6		7	6	
Points scored with service	13	15				
Biggest lead	14	15				
Biggest come back to win the game						
Service faults						
Penalties. Yellow / Red / Black Card (Score)						
Successful / Unsuccessful challenges	0/0	0/0		0/0	0/0	

1	FOO KUNE Kate	1		2	3	4	5	6	7	8	9	10		11	12		13	14	1	5	16	3	17	18	19	20		21
'	BAILEY Alana		1										2			3		-	4	5		6					7	
2	FOO KUNE Kate	1	2	3		4	5	6		7	8	9	10		11		12	131	141	5 1	6 17	18	19		20		21	

NOTES

Match points will only be recorded as such, and not also as game points.



# Badminton Mixed Team Event Group Play Stage



## **Results**

# **LUBAH A/PAUL CJ (MRI)** - McNEE A/COKE D (JAM) **21-19**, **18-21**, **21-13**

Men's Double				Match N	umber: XT111
Name	CGA Code Seed	Match	Game 1	Game 2	Game 3
LUBAH Aatish PAUL Christopher Jean	MRI (8)	2	21	18	21
McNEE Anthony COKE Dennis	JAM (15)	1	19	21	13
	Duration* (minutes)	47	14	17	13
	Longest rally (seconds)	26	25	22	26
	Longest rally (strokes)	30	28	24	30
	Average rally (seconds)	8	8	10	6
	Average rally (strokes)	6	6	8	5
	Shuttles used	7	3	2	2

Umpire: YUH-CHERNG Ting(SGP)

### Service Judge: VAN-DER-MERWE Andre(RSA)

	_	UBAH Aatis Christophe			cNEE Antho COKE Denni	
	Game 1	Game 2	Game 3	Game 1	Game 2	Game 3
Total points played	40	39	34	40	39	34
Total points won	21	18	21	19	21	13
Most consecutive points	6	3	8	3	6	2
Match Points			2			
Game Points	2				2	
Points scored without service	10	9	9	9	10	8
Points scored with service	11	9	12	10	11	5
Biggest lead	2	1	9	5	6	3
Biggest come back to win the game	5		3		1	
Service faults						
Penalties. Yellow / Red / Black Card (Score)						
Successful / Unsuccessful challenges	0/0	0/0	0/0	0/0	0/0	0/0

	LUBAH Aatish		1	2							5 6	7							9					- 1	12						7	14	15	161	71	18 1	92	20	
1	PAUL Christopher Jean					T	1	3 4	4		T	T	Т	8					T		101	11	T	T		T				13	T	T	T	T	Т	Т	T	Т	21
'	McNEE Anthony				2	3 4	4						6							11						14	15	16	17		$\Box$	$\Box$	$\Box$				T	19	9
	COKE Dennis	1							5	5					7	8	9	10				- 1	12	13						- [	18	$\Box$		Т	T		T		Т
	LUBAH Aatish											Т	4				6	7	8	9			- [	11	12						Т		7	15 1	61	17	Т		1
2	PAUL Christopher Jean			1	2	3	T		Т			T	Т		5						1	10	T	T		T				13	14	$\top$	T	T	Т	T	1	18	1
-	McNEE Anthony					7	3 4	4 5	5 6	3 7	7 8	9				11							13								7	18	19		П		Т	2	Ī
	COKE Dennis	1	2				1		T					10	)						12					14	15	16	17		T	T	T	T	T	2	:0	T	1
																																							_
	LUBAH Aatish				1	Т	Т		4	1 5	5	Т	Т	Т		8			П		T		П	П		П		18	19	П	Т	Т	7	21					
3	PAUL Christopher Jean						2 ;	3	Т			6	7					9	10	11	121	13	14	15	16	17					7:	20	П	٦					
3	McNEE Anthony	1	2	3					5			T		7	8												10					1	13						
	COKE Dennis					4					6						9													11	12	T	T	٦					

# NOTES

Match points will only be recorded as such, and not also as game points.

### LEGEND



# Badminton Mixed Team Event Group Play Stage



## **Results**

# **FOO KUNE K/CHAN-LAM N (MRI)** - BAILEY A/WYNTER K (JAM) **17-21, 21-14, 21-5**

Women's Double				Match N	umber: XT111
Name	CGA Code Seed	Match	Game 1	Game 2	Game 3
FOO KUNE Kate CHAN-LAM Nicki	MRI (8)	2	17	21	21
BAILEY Alana WYNTER Katherine	JAM (15)	1	21	14	5
	Duration* (minutes)	35	11	11	11
	Longest rally (seconds)	45	23	20	45
	Longest rally (strokes)	49	19	19	49
	Average rally (seconds)	10	10	11	11
	Average rally (strokes)	7	6	7	8
	Shuttles used	6	1	2	3

Umpire: GUBB Trish(NZL)

### Service Judge:PILVEN Greg(AUS)

		OO KUNE Ka IAN-LAM Ni		_	BAILEY Alan NTER Kathe	
	Game 1	Game 2	Game 3	Game 1	Game 2	Game 3
Total points played	38	35	26	38	35	26
Total points won	17	21	21	21	14	5
Most consecutive points	2	4	8	3	2	1
Match Points			2			
Game Points		2		2		
Points scored without service	10	11	4	12	10	4
Points scored with service	5	10	17	9	4	1
Biggest lead	2	7	16	4	1	1
Biggest come back to win the game		1	1	2		
Service faults						
Penalties. Yellow / Red / Black Card (Score)						
Successful / Unsuccessful challenges	0/0	0/0	0/0	0/0	0/0	0/0

		FOO KUNE Kate							3						П	7				9	10	11							14						7	16		
Ι.	1	CHAN-LAM Nicki		1								4	5	6				8						12	13								15		П		17	1
		BAILEY Alana			2	3	4	5							8				10							12	13	14						18	19			21
		WYNTER Katherine	1							6	7				T		9					1	11							15	16	17			T	20	0	

	FOO KUNE Kate			2	2 3	4							7								13	14				17			192	0	$\Box$
1 2	CHAN-LAM Nicki		1			Т		5	6							8	9	101	11	2			П	15	16		18				21
-	BAILEY Alana	1					3							7	8				Т				10			1	2			1	4
	WYNTER Katherine		12	2						4	5	6							Т	9					1	1		13			

	FOO KUNE Kate								5	6	7	8	9	10	11	12	13									2	
,	CHAN-LAM Nicki		1	2	3	4													14	15	16	17	18	19	20		٦
٦	BAILEY Alana	1																4									٦
	WYNTER Katherine						2	3																		5	٦

# NOTES

Match points will only be recorded as such, and not also as game points.

### LEGEND





# Badminton Mixed Team Event Group Play Stage



## **Results**

# PAUL GJ/ALLET AME (MRI) - WYNTER K/McNEE A (JAM) 21-14, 21-15

Mixed Double				Match N	umber: XT111
Name	CGA Code Seed	Match	Game 1	Game 2	Game 3
PAUL Georges Julien ALLET Aurelie Marie Elisa	MRI (8)	2	21	21	
WYNTER Katherine McNEE Anthony	JAM (15)	0	14	15	
	Duration* (minutes)	22	10	11	
	Longest rally (seconds)	25	25	17	
	Longest rally (strokes)	19	19	13	
	Average rally (seconds)	7	7	7	
	Average rally (strokes)	4	5	4	
	Shuttles used	5	2	3	

Umpire: VAN-DER-MERWE Andre(RSA)

Service Judge:YUH-CHERNG Ting(SGP)

		L Georges J Aurelie Mar			NTER Kathe	
	Game 1	Game 2	Game 3	Game 1	Game 2	Game 3
Total points played	35	36		35	36	
Total points won	21	21		14	15	
Most consecutive points	2	3		1	1	
Match Points		1				
Game Points	2					
Points scored without service	13	10		12	10	
Points scored with service	8	11		2	5	
Biggest lead	7	8		1		
Biggest come back to win the game	1					
Service faults						
Penalties. Yellow / Red / Black Card (Score)						
Successful / Unsuccessful challenges	0/0	0/0		0/0	0/0	

	PAUL Georges Julien		1	2					5	6	П		8	3				11 1	2						16	17		П	7	19		П	21
1	ALLET Aurelie Marie Elisa					3	4				T.	7	Г		9	10				1:	3 1	4 1	5					18	П		2	ו	П
'	WYNTER Katherine	1						3				5	Γ				7						9	10	)			-	12		Т	14	П
	McNEE Anthony				2						4			6					8	;							11			1;	3	П	П
	DALII Caarres Indian	-		_	_		_		$\neg$	-	$\neg$		Τ,		$\overline{}$	$\overline{}$	4 4	-	$\neg$	$\neg$	$\neg$	-		- 40			$\neg$	-	$\neg$	144	_	$\overline{}$	$\sim$

	PAUL Georges Julien			2	3	4	5						8	9			·	11	Т				14	15 1	6 17	7		П		19	9	Т	Т	٦
2	ALLET Aurelie Marie Elisa	1							6	7						10			Т	1	2 13		П	Т				18			П	72	202	1
2	WYNTER Katherine		1								3	4					6					9						1	121	3				٦
	McNEE Anthony							2							5			7	7 8							10	11				14	15		٦

# NOTES

Match points will only be recorded as such, and not also as game points.

### LEGEND





# Badminton Mixed Team Event Group Play Stage



# Results

# Competition

Group	В
Match No	XT118
Time	14:01~17:31
Court	4

# **Competition Summary**

		Score	
	Zambia	0 - 5	Jamaica
XD	MULENGA Chongo	lost	McNEE Anthony
	SIAMUPANGILA Everlyn	<b>1 - 2</b> 21:14 9:21 9:21	BAILEY Alana
MS	MULENGA Kalombo	lost <b>0 - 2</b> 12:21 9:21	RICKETTS Samuel
WS	SIAMUPANGILA Ogar	lost 1 - 2 22:20 20:22 15:21	WYNTER Katherine
MD	MULENGA Kalombo	lost	McNEE Anthony
	MULENGA Chongo	<b>0 - 2</b> 9:21 21:23	COKE Dennis
WD	SIAMUPANGILA Ogar	lost	BAILEY Alana
	SIAMUPANGILA Everlyn	<b>1 - 2</b> 15:21 21:15 19:21	WYNTER Katherine

LEG	END								
MD	Men's Doubles	MS	Men's Singles	WD	Women's Doubles	ws	Women's Singles	XD	Mixed Doubles
XT	Mixed Team								





# Badminton Mixed Team Event Group Play Stage



## **Results**

# MULENGA C/SIAMUPANGILA E (ZAM) - McNEE A/BAILEY A (JAM) 21-14, 9-21, 9-21

Mixed Double				Match N	lumber: XT118
Name	CGA Code Seed	Match	Game 1	Game 2	Game 3
MULENGA Chongo SIAMUPANGILA Everlyn	ZAM (13)	1	21	9	9
McNEE Anthony BAILEY Alana	JAM (15)	2	14	21	21
	Duration* (minutes)	33	10	9	11
	Longest rally (seconds)	25	16	25	25
	Longest rally (strokes)	32	14	28	32
	Average rally (seconds)	5	6	5	6
	Average rally (strokes)	5	5	4	6
	Shuttles used	8	3	2	3

Umpire: TEMPLE Stephen(WAL)

### Service Judge:BRAMLEY Richard(NZL)

		LENGA Cho UPANGILA E			cNEE Antho BAILEY Alan	•
	Game 1	Game 2	Game 3	Game 1	Game 2	Game 3
Total points played	35	30	30	35	30	30
Total points won	21	9	9	14	21	21
Most consecutive points	4	1	1	1	3	4
Match Points						1
Game Points	1				3	
Points scored without service	9	6	7	8	7	7
Points scored with service	12	3	2	6	14	14
Biggest lead	7	1		3	13	12
Biggest come back to win the game	3				1	
Service faults					1	
Penalties. Yellow / Red / Black Card (Score)						
Successful / Unsuccessful challenges	0/0	0/0	0/0	0/0	0/0	0/0

	MULENGA Chongo		Т	1								П	6	П			T	8	Т	Т			10	11	12	13	14			Г	Г		Τ	T
1	SIAMUPANGILA Everlyn						2	3	4	5		T		7		7	1		1	9				T	T				15	16	17	18	ī	T
1	McNEE Anthony				3	4						T		7	8			1	0	T				T	T			13	П				ī	T
	BAILEY Alana	1	1 2								5	6		1			9		T	1	11	12											1	4
	,																																	
	MULENGA Chongo						2							П		4			Т							7								
2	SIAMUPANGILA Everlyn	1	П									3		T		T			T		5	6		T					8	9				
_	McNEE Anthony							5	6	7	8			T		T.	121	13 1	41	15				T			19	20	П			1		
	BAILEY Alana		1	2	3	4							9	10	11				1				16	17	18						21	Ī		
																																_		
	MULENGA Chongo		Т		1	2				4				П	П	П	6	7	Т					Т	П			9				]		
^	SIAMUPANGILA Everlyn							3				5		T		T		T	1					8					П			1		
3	McNEE Anthony						4				6	T		7			T	1	11	12	13	14	15		T				19	20	21			
	BAILEY Alana	14	1 2	3					5				7	Ω	a ·	10		T	1	_	T	_	T	1	16	17	18		$\neg$	Г		1		

# NOTES

Match points will only be recorded as such, and not also as game points.

### LEGEND





# Badminton Mixed Team Event Group Play Stage



## **Results**

MULENGA Kalombo (ZAM) - RICKETTS Samuel (JAM) 12-21, 9-21

Men's Single				Match N	umber: XT118
Name	CGA Code Seed	Match	Game 1	Game 2	Game 3
MULENGA Kalombo	ZAM	0	12	9	
RICKETTS Samuel	JAM	2	21	21	
	Duration* (minutes)	26	13	12	
	Longest rally (seconds)	21	18	21	
	Longest rally (strokes)	17	13	17	
	Average rally (seconds)	8	9	8	
	Average rally (strokes)	6	6	6	
	Shuttles used	9	5	4	

Umpire: TAN AI TENG Kristil(MAS)

Service Judge:ISMAIL Nazib(BAN)

	MUI	LENGA Kalo	mbo	RIC	KETTS San	nuel
	Game 1	Game 2	Game 3	Game 1	Game 2	Game 3
Total points played	33	30		33	30	
Total points won	12	9		21	21	
Most consecutive points	3	1		5	5	
Match Points					2	
Game Points				1		
Points scored without service	7	8		7	8	
Points scored with service	5	1		14	13	
Biggest lead	1			9	12	
Biggest come back to win the game				1		
Service faults						
Penalties. Yellow / Red / Black Card (Score)						
Successful / Unsuccessful challenges	0/0	0/0		0/0	0/0	

1	MULENGA Kalombo	Г	1	Τ	T		2	3	4	1				Τ	1	5	6	7	8		9	Τ	Т		10	)	Τ	T	11					T	П		12	2	Π	Г	1
'	RICKETTS Samuel	1	П	12	2	3			Τ		4	5	6	7	Т					8	Γ	5	7	10		1	1 1	2		13	14	15	1	6 1	17	18	3	19	20	2	Ī
2	MULENGA Kalombo		1						12	2		3		4	1	5			6		ı		Τ				7	7		8			Γ	Т	T	9					

NOTES

Match points will only be recorded as such, and not also as game points.

LEGEND





# **Badminton Mixed Team Event Group Play Stage**



## **Results**

SIAMUPANGILA Ogar (ZAM) - WYNTER Katherine (JAM) 22-20, 20-22, 15-21

Women's Single				Match N	umber: XT118
Name	CGA Code Seed	Match	Game 1	Game 2	Game 3
SIAMUPANGILA Ogar	ZAM	1	22	20	15
WYNTER Katherine	JAM	2	20	22	21
	Duration* (minutes)	43	14	14	13
	Longest rally (seconds)	26	21	26	22
	Longest rally (strokes)	20	18	20	18
	Average rally (seconds)	8	9	8	9
	Average rally (strokes)	5	5	5	5

4

Shuttles used Umpire: BRAMLEY Richard(NZL) Service Judge:TEMPLE Stephen(WAL)

	SIAN	MUPANGILA	Ogar	WY	NTER Kathe	rine
	Game 1	Game 2	Game 3	Game 1	Game 2	Game 3
Total points played	42	42	36	42	42	36
Total points won	22	20	15	20	22	21
Most consecutive points	3	4	6	1	6	8
Match Points		5				1
Game Points	1			1	1	
Points scored without service	12	9	6	11	10	6
Points scored with service	10	11	9	9	12	15
Biggest lead	2	5	5	2	2	6
Biggest come back to win the game	2				5	5
Service faults						
Penalties. Yellow / Red / Black Card (Score)						
Successful / Unsuccessful challenges	0/0	0/0	0/0	0/0	0/0	0/0

1	SIAMUPANGILA Ogar			1	2	3	4			5			6			7	8 9	9 1	0	1	11		1:	2		13	14		15	16		1	7		18	19	)	20	21 22
'	WYNTER Katherine	1	2					3	4		5	6		7	8					9	1	101	1	12	13	3		14		1	151	6	1	7 18	1	9	20		
2	SIAMUPANGILA Ogar			1	2		3		4	5	6	7	8				9 1	10	П	1	11		1:	2 13	3		14		15	16 1	171	8 1	9	20					
-	WYNTER Katherine	1	2			3		4						5	6	7		1	B !	9	1	101	1		12	13		14					1	5	161	7 18	19	20	21 22
				•				•	•					•				•					•			•							•			•	•		
3	SIAMUPANGILA Ogar	Т		1	2	3	4	5	6	7		8					- (	9	П	1	10 1	111	2	13	14	ļ.	15												
3	WYNTER Katherine	1	2			Г		Π		Π	3		4	5	6	7	8		9 1	10		T	1	1	Π	12		13	14	151	61	7 1	8 19	20	21				

NOTES

Match points will only be recorded as such, and not also as game points.





# Badminton Mixed Team Event Group Play Stage



## Results

# MULENGA K/MULENGA C (ZAM) - McNEE A/COKE D (JAM) 9-21, 21-23

Men's Double				Match N	umber: XT118
Name	CGA Code Seed	Match	Game 1	Game 2	Game 3
MULENGA Kalombo MULENGA Chongo	ZAM (13)	0	9	21	
McNEE Anthony COKE Dennis	JAM (15)	2	21	23	
	Duration* (minutes)	29	10	17	
	Longest rally (seconds)	18	18	17	
	Longest rally (strokes)	22	22	19	
	Average rally (seconds)	5	5	6	
	Average rally (strokes)	5	5	5	
	Shuttles used	6	2	4	

Umpire: ISMAIL Nazib(BAN) Service Judge: TAN AI TENG Kristil(MAS)

		LENGA Kalo LENGA Cho			cNEE Antho	
	Game 1	Game 2	Game 3	Game 1	Game 2	Game 3
Total points played	30	44		30	44	
Total points won	9	21		21	23	
Most consecutive points	1	1		4	2	
Match Points					2	
Game Points		1		1		
Points scored without service	8	16		8	16	
Points scored with service	1	5		13	7	
Biggest lead		4		12	2	
Biggest come back to win the game					4	
Service faults	2	1		1		
Penalties. Yellow / Red / Black Card (Score)						
Successful / Unsuccessful challenges	0/0	0/0		0/0	0/0	

1	MULENGA Kalombo				1			3	3		Ţ,					5	T			7		8	1		Ţ													
1 1	MULENGA Chongo McNEE Anthony					4	2		6	3 7	14	+				1	213	314	6	7		+	16	9	t													
	COKE Dennis	1	2	3				5				8	9	10	11						15			1	7 1	8 19	9 20	21										
	MULENGA Kalombo	Г		2			Т	- 5	5 6	3	Τ	Т	8	9	Т	Т	Т	11			1	Т	1	13	Т	Т	Т	15	_	Т	Т	Т	1	8			$\top$	21
2	MULENGA Chongo	1				3	4		T		7	1			1	10				12		T			1	4			1	16	17	T			19	20		П
-	McNEE Anthony COKE Dennis		1		2		-;	3		4	ı	5			6	7	7 8		9		10	11 ′	12	1	3	14	415		16	-	-	171	18	19			20 2	1
	MULENGA Kalombo MULENGA Chongo														•		•			•	•				•					•								
-	McNEE Anthony COKE Dennis	22	23																																			

### NOTES

Match points will only be recorded as such, and not also as game points.

### LEGEND





## **Badminton Mixed Team Event Group Play Stage**



#### Results

### SIAMUPANGILA O/SIAMUPANGILA E (ZAM) - BAILEY A/WYNTER K (JAM) 15-21, 21-15, 19-21

Women's Double					Match N	umber: XT118
Name	CGA Code	Seed	Match	Game 1	Game 2	Game 3
SIAMUPANGILA Ogar SIAMUPANGILA Everlyn	ZAM	(13)	1	15	21	19
BAILEY Alana WYNTER Katherine	JAM	(15)	2	21	15	21
	Duration* (m	ninutes)	36	11	11	12
	Longest rally (se	econds)	30	17	30	23
	Longest rally (s	strokes)	33	16	33	24
	Average rally (se	econds)	8	8	9	7
	Average rally (s	strokes)	6	7	6	5
	Shuttle	es used	7	3	2	2

Umpire: TEMPLE Stephen(WAL)

#### Service Judge:BRAMLEY Richard(NZL)

		//UPANGILA UPANGILA E		_	BAILEY Alan	
	Game 1	Game 2	Game 3	Game 1	Game 2	Game 3
Total points played	36	36	40	36	36	40
Total points won	15	21	19	21	15	21
Most consecutive points	3	6	3	5	3	4
Match Points						3
Game Points		2		1		
Points scored without service	8	8	9	9	7	10
Points scored with service	7	13	10	12	8	11
Biggest lead	4	6	2	6	5	5
Biggest come back to win the game		5		4		2
Service faults						
Penalties. Yellow / Red / Black Card (Score)						
Successful / Unsuccessful challenges	0/0	0/0	0/0	0/0	0/0	0/0

	SIAMUPANGILA Ogar	Τ							5						9		Т			Π						12	13								15		]	
1	SIAMUPANGILA Everlyn		1	2	3	4					6	7	8				1	10	11	П													14				1	
'	BAILEY Alana	1								4						6	7			П								14	15	16	17	18			2	0 2	í]	
	WYNTER Katherine						2	3						5						8	9 1	10	11	12	13									19			1	
						•																															_	
	SIAMUPANGILA Ogar						2									Т	Т	7	10	Т		Т					13	14	15	16	17					2	ij	
2	SIAMUPANGILA Everlyn		1								3	4	5	6	7	8 9	9			T		T	-	11	12								18	19	20		1	
4	BAILEY Alana	1						5	6	7							T			9	10 1	11	12									14			$\top$		1	
	WYNTER Katherine			2	3	4											- 1	8		T		T				13									1	5	1	
																								'													_	
	SIAMUPANGILA Ogar	1								3									8	9		Т			11	12	13	14							Т	17	7	П
3	SIAMUPANGILA Everlyn			2									4	5	6	7	T			T	1	10								15	16				$\top$		П	18 1
3	BAILEY Alana		1								7	8		T			T			1	11								14						$\top$		20	T
	WYNTER Katherine				2	3	4	5	6					T		1	9 1	10	T	1		1	12	13								15	16	17	18 1	9	П	

Match points will only be recorded as such, and not also as game points.

Includes breaks during and between games XTMixed Team





# Badminton Mixed Team Event Group Play Stage



### **Results**

### Competition

Group	В
Match No	XT119
Time	14:01~17:31
Court	2

## **Competition Summary**

		Score	
	Singapore	5 - 0	Mauritius
MD	HEE Yong Kai Terry CHRISNANTA Danny Bawa	beat <b>2 - 0</b> 21:13 21:11	LUBAH Aatish PAUL Christopher Jean
WS	YEO Jia Min	beat <b>2 - 0</b> 21:15 21:16	FOO KUNE Kate
MS	LOH Kean Yew	beat <b>2 - 0</b> 21:14 21:15	PAUL Georges Julien
WD	ONG Ren-Ne WONG Jia Ying Crystal	beat <b>2 - 0</b> 21:9 21:12	FOO KUNE Kate ALLET Aurelie Marie Elisa
XD	HEE Yong Kai Terry TAN Wei Han	beat <b>2 - 0</b> 21:10 21:14	LUBAH Aatish CHAN-LAM Nicki

LEG	END									
MD	Men's Doubles	MS	Men's Singles	WD	Women's Doubles	ws	Women's Singles	XD	Mixed Doubles	
XT	Mixed Team									





# Badminton Mixed Team Event Group Play Stage



#### Results

### HEE Y K T/CHRISNANTA D B (SGP) - LUBAH A/PAUL CJ (MRI) 21-13, 21-11

Men's Double				Match N	umber: XT119
Name	CGA Code Seed	Match	Game 1	Game 2	Game 3
HEE Yong Kai Terry CHRISNANTA Danny Bawa	SGP (4)	2	21	21	
LUBAH Aatish PAUL Christopher Jean	MRI (8)	0	13	11	
	Duration* (minutes)	24	12	10	
	Longest rally (seconds)	22	22	0	
	Longest rally (strokes)	21	21	0	
	Average rally (seconds)	10	10	0	
	Average rally (strokes)	7	7	0	
	Shuttles used	4	4	1	

Umpire: SEMUGABI Harriet(UGA)

#### Service Judge:MUKHERJEE Bikash(NZL)

		E Yong Kai T NANTA Dann		_	UBAH Aatis Christopher	
	Game 1	Game 2	Game 3	Game 1	Game 2	Game 3
Total points played	34	32		34	32	
Total points won	21	21		13	11	
Most consecutive points	5	8		2	2	
Match Points		3				
Game Points	1					
Points scored without service	9	8		8	8	
Points scored with service	12	13		5	3	
Biggest lead	8	11		1		
Biggest come back to win the game	1					
Service faults						
Penalties. Yellow / Red / Black Card (Score)						
Successful / Unsuccessful challenges	0/0	0/0		0/0	0/0	

1 CHRISNANTA I	Danny Rawa												9	10				1	3						16	17					192	20 2	:1
I LIBAH Astich	Dailily Dawa				3	4	5	6	7	8					1	1 1	2			14	4 15	j							18				٦
LUDALIAGISII				2										,	5				7		Т						11	12					٦
PAUL Christoph	her Jean	1									3	4					6	3			Т	8	9	10						13			٦

	HEE Yong Kai Terry	1								Γ		Γ		Γ	Τ	11	12			1	4	Т			17 1	8 19				2	21
2	CHRISNANTA Danny Bawa			2	3	4	5	6	7	8	9	10	0	Γ					13			15	16					20		П	П
-	LUBAH Aatish		1															5			7	7					9				
	PAUL Christopher Jean												2	13	4					6				8				П	10	11	7

### NOTES

Match points will only be recorded as such, and not also as game points.

#### LEGEND





# Badminton Mixed Team Event Group Play Stage



#### Results

YEO Jia Min (SGP) - FOO KUNE Kate (MRI) 21-15, 21-16

Women's Single				Match N	umber: XT119
Name	CGA Code Seed	Match	Game 1	Game 2	Game 3
YEO Jia Min	SGP	2	21	21	
FOO KUNE Kate	MRI	0	15	16	
	Duration* (minutes)	35	16	19	
	Longest rally (seconds)	34	34	26	
	Longest rally (strokes)	26	26	21	
	Average rally (seconds)	11	12	11	
	Average rally (strokes)	6	7	6	
	Shuttles used	6	3	3	

Umpire: SPEIGHT Gail(AUS)

Service Judge:KGABOETSILE Emmanuel(BOT)

		YEO Jia Mir	1	FC	OO KUNE K	ate
	Game 1	Game 2	Game 3	Game 1	Game 2	Game 3
Total points played	36	37		36	37	
Total points won	21	21		15	16	
Most consecutive points	4	4		3	2	
Match Points		1				
Game Points	3					
Points scored without service	9	8		9	8	
Points scored with service	12	13		6	8	
Biggest lead	7	6				
Biggest come back to win the game						
Service faults					1	
Penalties. Yellow / Red / Black Card (Score)						
Successful / Unsuccessful challenges	0/0	0/0		0/0	0/0	

1	YEO Jia Min	1	2	2		3	4			5		E	7	Т	8	3 9	9 1	10	11	12		1	13					14	115		16	17	1	18	8 1	92	0		2	1
	FOO KUNE Kate			1	1			2	3		4	Т		5	5	Т			Т		6	7		8	9	10	11			12			13	3	Τ		1	4 15	5	7
																																								_
2	YEO Jia Min	1	2	2	;	3	4	5	6	7	Т	T	Ť	8	3	Ī	T		9	T	1	0 1	11		12	13	14	15	5	Π		16		17	7 1	8 1	9	Т	20	02

NOTES

Match points will only be recorded as such, and not also as game points.

LEGEND





# Badminton Mixed Team Event Group Play Stage



#### Results

LOH Kean Yew (SGP) - PAUL Georges Julien (MRI) 21-14, 21-15

Men's Single				Match N	umber: XT119
Name	CGA Code Seed	Match	Game 1	Game 2	Game 3
LOH Kean Yew	SGP	2	21	21	
PAUL Georges Julien	MRI	0	14	15	
	Duration* (minutes)	31	14	15	
	Longest rally (seconds)	27	27	27	
	Longest rally (strokes)	27	27	24	
	Average rally (seconds)	10	11	9	
	Average rally (strokes)	6	7	6	

Shuttles used

Umpire: HOARE Kelly(AUS)

Service Judge:SEMUGABI Harriet(UGA)

	L	OH Kean Ye	ew	PAU	IL Georges J	ulien
	Game 1	Game 2	Game 3	Game 1	Game 2	Game 3
Total points played	35	36		35	36	
Total points won	21	21		14	15	
Most consecutive points	2	5		1	5	
Match Points		2				
Game Points	1					
Points scored without service	11	8		11	8	
Points scored with service	10	13		3	7	
Biggest lead	7	7			5	
Biggest come back to win the game		5				
Service faults						
Penalties. Yellow / Red / Black Card (Score)						
Successful / Unsuccessful challenges	0/0	0/0		0/0	0/0	

1	LOH Kean Yew	1	2		3			4			5		6	7		8	9		10	11	12		13		14		15			16	17	1	18	8	1	92	20 2	21	
'	PAUL Georges Julien					1	2		3	4	Γ	5		Π	6			7				8		9		10		11	12			13	3	1.	4		Т		
2	LOH Kean Yew	1		Τ	Т					2	3	4		5		6		7	8	9	10	11		12	13	14	15	16	17	1	18		Γ	Τ	1	9 2	20		21

NOTES

Match points will only be recorded as such, and not also as game points.

LEGEND





# Badminton Mixed Team Event Group Play Stage



#### Results

# ONG R N/WONG J Y C (SGP) - FOO KUNE K/ALLET AME (MRI) 21-9, 21-12

Women's Double				Match N	lumber: XT119
Name	CGA Code Seed	Match	Game 1	Game 2	Game 3
ONG Ren-Ne WONG Jia Ying Crystal	SGP (4)	2	21	21	
FOO KUNE Kate ALLET Aurelie Marie Elisa	MRI (8)	0	9	12	
	Duration* (minutes	) 23	10	11	
	Longest rally (seconds	) 36	27	36	
	Longest rally (strokes	) 34	27	34	
	Average rally (seconds	) 10	10	10	
	Average rally (strokes	) 6	7	6	
	Shuttles used	3	2	1	

Umpire: MUKHERJEE Bikash(NZL)

#### Service Judge:SPEIGHT Gail(AUS)

		ONG Ren-No G Jia Ying C	-		OO KUNE Ka Aurelie Mar	
	Game 1	Game 2	Game 3	Game 1	Game 2	Game 3
Total points played	30	33		30	33	
Total points won	21	21		9	12	
Most consecutive points	5	3		1	2	
Match Points		2				
Game Points	3					
Points scored without service	7	8		7	8	
Points scored with service	14	13		2	4	
Biggest lead	13	9			2	
Biggest come back to win the game		2				
Service faults	1					
Penalties. Yellow / Red / Black Card (Score)						
Successful / Unsuccessful challenges	0/0	0/0		0/0	0/0	

Γ		ONG Ren-Ne	1	2				П	4	5	6	7	8	9				11	12					П	16	17	18	19	20		П	П
	1	WONG Jia Ying Crystal					3		Т							10					13	14	115	<b>i</b>								21
	'	FOO KUNE Kate			1	2									4					6				Т						8	9	П
		ALLET Aurelie Marie Elisa		П		П		3									5					П		7	T		П	П	П		П	

Г		ONG Ren-Ne	1						3	4	5	6	i 🗆						10	11	12	13			П		1	6 17	18	19		Т	2	
	2	WONG Jia Ying Crystal					2						Т		7	8	9							14	15			Т				20	Т	
	2	FOO KUNE Kate						4										7								9	10	T				1	12	
		ALLET Aurelie Marie Elisa		1	2	3							5	6									8					T			11			٦

### NOTES

Match points will only be recorded as such, and not also as game points.

#### LEGEND





# Badminton Mixed Team Event Group Play Stage



#### Results

# HEE Y K T/TAN W H (SGP) - LUBAH A/CHAN-LAM N (MRI) 21-10, 21-14

Mixed Double				Match N	umber: XT119
Name	CGA Code Seed	Match	Game 1	Game 2	Game 3
HEE Yong Kai Terry TAN Wei Han	SGP (4)	2	21	21	
LUBAH Aatish CHAN-LAM Nicki	MRI (8)	0	10	14	
	Duration* (minutes)	21	9	11	
	Longest rally (seconds)	23	17	23	
	Longest rally (strokes)	23	13	23	
	Average rally (seconds)	8	8	9	
	Average rally (strokes)	4	4	5	
	Shuttles used	4	2	2	

Umpire: KGABOETSILE Emmanuel(BOT)

#### Service Judge:HOARE Kelly(AUS)

		E Yong Kai T TAN Wei Haı		_	UBAH Aatis HAN-LAM Ni	
	Game 1	Game 2	Game 3	Game 1	Game 2	Game 3
Total points played	31	35		31	35	
Total points won	21	21		10	14	
Most consecutive points	3	5		1	1	
Match Points		1				
Game Points	2					
Points scored without service	10	11		9	11	
Points scored with service	11	10		1	3	
Biggest lead	11	8				
Biggest come back to win the game						
Service faults	1			1		
Penalties. Yellow / Red / Black Card (Score)						
Successful / Unsuccessful challenges	0/0	0/0		0/0	0/0	

1	HEE Yong Kai Terry TAN Wei Han	1	2	3	4		5	6	7	8		9		10	11	1 12	2		1:	3 1	41	5	1	61	7	1	8	19		20	2
'	LUBAH Aatish										2						4	5							7				9		
	CHAN-LAM Nicki					1							3									6	3				8				10

	HEE Yong Kai Terry				3		Г		5						8	9										16			1	18			20	21
2	TAN Wei Han	1	2				4					6	7					10	11	12	13	14	15					17		Т	19			
2	LUBAH Aatish			1				3						6										8	9				11			14		
	CHAN-LAM Nicki				Г	2	Π			4	5						7										10			1:	3			

### NOTES

Match points will only be recorded as such, and not also as game points.

#### LEGEND





# Badminton Mixed Team Event Group Play Stage



## Results

### Competition

Group	С
Match No	XT106
Time	14:01~17:31
Court	2

## **Competition Summary**

		Score	
	England	5 - 0	Uganda
XD	ADCOCK Chris	beat	KASIRYE Brian
	ADCOCK Gabrielle	<b>2 - 0</b> 21:5 21:9	NAKIYEMBA Aisha
MS	OUSEPH Rajiv	beat <b>2 - 0</b> 21:11 21:15	EKIRING Edwin
WS	BIRCH Chloe	beat <b>2 - 0</b> 21:12 21:10	BANGI Shamim
MD	LANGRIDGE Chris	beat	KASIRYE Brian
	ELLIS Marcus	<b>2 - 0</b> 21:9 21:5	EKIRING Edwin
WD	PUGH Jessica	beat	NAKIYEMBA Aisha
	BIRCH Chloe	<b>2 - 0</b> 21:12 21:12	BANGI Shamim

LEG	END									-
MD	Men's Doubles	MS	Men's Singles	WD	Women's Doubles	ws	Women's Singles	XD	Mixed Doubles	
XT	Mixed Team									





# Badminton Mixed Team Event Group Play Stage



#### Results

# ADCOCK C/ADCOCK G (ENG) - KASIRYE B/NAKIYEMBA A (UGA) 21-5, 21-9

Mixed Double				Match N	umber: XT106
Name	CGA Code Seed	Match	Game 1	Game 2	Game 3
ADCOCK Chris ADCOCK Gabrielle	ENG (3)	2	21	21	
KASIRYE Brian NAKIYEMBA Aisha	UGA (14)	0	5	9	
	Duration* (minutes)	19	8	10	
	Longest rally (seconds)	31	31	31	
	Longest rally (strokes)	27	27	27	
	Average rally (seconds)	8	8	9	
	Average rally (strokes)	5	5	5	
	Shuttles used	4	2	2	

Umpire: GUBB Trish(NZL)

#### Service Judge:PILVEN Greg(AUS)

		DCOCK Chr COCK Gabri			ASIRYE Bria KIYEMBA Ai	
	Game 1	Game 2	Game 3	Game 1	Game 2	Game 3
Total points played	26	30		26	30	
Total points won	21	21		5	9	
Most consecutive points	8	6		1	1	
Match Points		1				
Game Points	1					
Points scored without service	4	6		4	6	
Points scored with service	17	15		1	3	
Biggest lead	16	12			1	
Biggest come back to win the game		1				
Service faults	1	2				
Penalties. Yellow / Red / Black Card (Score)						
Successful / Unsuccessful challenges	0/0	0/0		0/0	0/0	

			_												_												_
	ADCOCK Chris				3	4	5	6	7	8	9	10	11							16	4	'	!		iΙ		
1	ADCOCK Gabrielle	1	2												12	13	14	15				Г	17	18	19	20	21
'	KASIRYE Brian			1															3						П		П
	NAKIYEMBA Aisha													2							4	5			П		П

	ADCOCK Chris				2						6											14	15	16	17	18	19		П	Т	П
2	ADCOCK Gabrielle	1					3	4	5				7	8	9	10	11	12	13										П	202	21
-	KASIRYE Brian		1	2						4										6	7										$\neg$
	NAKIYEMBA Aisha					3						5																8	9	$\neg$	

### NOTES

Match points will only be recorded as such, and not also as game points.

#### LEGEND



# Badminton Mixed Team Event Group Play Stage



#### Results

OUSEPH Rajiv (ENG) - EKIRING Edwin (UGA) 21-11, 21-15

Men's Single				Match N	umber: XT106
Name	CGA Code Seed	Match	Game 1	Game 2	Game 3
OUSEPH Rajiv	ENG	2	21	21	
EKIRING Edwin	UGA	0	11	15	
	Duration* (minutes)	34	15	18	
	Longest rally (seconds)	37	28	37	
	Longest rally (strokes)	34	22	34	
	Average rally (seconds)	11	11	11	
	Average rally (strokes)	7	7	7	
	Shuttles used	10	4	6	

Umpire: VAN-DER-MERWE Andre(RSA)

**Service Judge:**YUH-CHERNG Ting(SGP)

	С	USEPH Raj	iv	Е	KIRING Edw	vin
	Game 1	Game 2	Game 3	Game 1	Game 2	Game 3
Total points played	32	36		32	36	
Total points won	21	21		11	15	
Most consecutive points	5	4		1	2	
Match Points		1				
Game Points	2					
Points scored without service	9	10		9	10	
Points scored with service	12	11		2	5	
Biggest lead	10	6		1	1	
Biggest come back to win the game	1	1				
Service faults				1		
Penalties. Yellow / Red / Black Card (Score)						
Successful / Unsuccessful challenges	0/0	0/0		0/0	0/0	

1	OUSEPH Rajiv		1		1	2	3		4		1	5	6			7	8	9	10	0	11	1 1:	2 1	3 1	4	151	6		7 1	18			19	20	)	2	1			
_ '	EKIRING Edwin	1		12	2			3		4	1			5	6					7			Π		T			<b>B</b> [		П	9	10		Π	1	1				
2	OUSEPH Rajiv		1	2	2 :	3			4	Ī		5		6	7	8	9			Ī	10		Ī	1	11		2 1	13	1	14		15	16	17	7 18	8 19	9	Τ	2	0

NOTES

Match points will only be recorded as such, and not also as game points.

LEGEND



# Badminton Mixed Team Event Group Play Stage



#### Results

BIRCH Chloe (ENG) - BANGI Shamim (UGA) 21-12, 21-10

Women's Single				Match N	umber: XT106
Name	CGA Code Seed	Match	Game 1	Game 2	Game 3
BIRCH Chloe	ENG	2	21	21	
BANGI Shamim	UGA	0	12	10	
	Duration* (minutes)	24	12	10	
	Longest rally (seconds)	22	22	17	
	Longest rally (strokes)	16	16	13	
	Average rally (seconds)	8	9	8	
	Average rally (strokes)	4	5	4	
	Shuttles used	6	3	3	

Umpire: PILVEN Greg(AUS)

Service Judge:GUBB Trish(NZL)

		BIRCH Chlo	•	Р	ANGI Shami	m
	"	DIRCH CIIIO	е	P	ANGI SHAIII	Ш
	Game 1	Game 2	Game 3	Game 1	Game 2	Game 3
Total points played	33	31		33	31	
Total points won	21	21		12	10	
Most consecutive points	3	4		2	2	
Match Points		1				
Game Points	1					
Points scored without service	10	6		9	6	
Points scored with service	11	15		3	4	
Biggest lead	9	12				
Biggest come back to win the game						
Service faults				1		
Penalties. Yellow / Red / Black Card (Score)						
Successful / Unsuccessful challenges	0/0	0/0		0/0	0/0	

1	BIRCH Chloe	1		2		3		4	1 :	5	6		7	8	9	10	)		1	11	2	-	13	14			Π	1	15	16	17		18	B 1	9	2	202
	BANGI Shamim		1		2		3					4					5	6				7			8	9	1	0				11		Τ	1	2	I
2	BIRCH Chloe	1	2	3		4	5	Т	(	6	7	8	9	10		11		12	2 1	3 1	4	П			15	10	6 1	7	18	19			Г	2	02	1	
~	BANGI Shamim		Γ		1		Π	2	2	T					3		4		Т		1	5	6	7			Т	T			8	9		ol	Т		

NOTES

Match points will only be recorded as such, and not also as game points.

LEGEND





# Badminton Mixed Team Event Group Play Stage



#### Results

# LANGRIDGE C/ELLIS M (ENG) - KASIRYE B/EKIRING E (UGA) 21-9, 21-5

Men's Double				Match N	umber: XT106
Name	CGA Code Seed	Match	Game 1	Game 2	Game 3
LANGRIDGE Chris ELLIS Marcus	ENG (3)	2	21	21	
KASIRYE Brian EKIRING Edwin	UGA (14)	0	9	5	
	Duration* (minutes)	27	13	12	
	Longest rally (seconds)	50	38	50	
	Longest rally (strokes)	48	39	48	
	Average rally (seconds)	10	11	10	
	Average rally (strokes)	8	8	8	
	Shuttles used	6	3	3	

Umpire: YUH-CHERNG Ting(SGP)

#### Service Judge: VAN-DER-MERWE Andre(RSA)

		NGRIDGE C			ASIRYE Bria KIRING Edw	
	Game 1	Game 2	Game 3	Game 1	Game 2	Game 3
Total points played	30	26		30	26	
Total points won	21	21		9	5	
Most consecutive points	6	4		1		
Match Points		1				
Game Points	2					
Points scored without service	7	5		6	5	
Points scored with service	14	16		3		
Biggest lead	12	16		2		
Biggest come back to win the game	2					
Service faults					1	
Penalties. Yellow / Red / Black Card (Score)						
Successful / Unsuccessful challenges	0/0	0/0		0/0	0/0	

	LANGRIDGE Chris			1	2	3	4	5	6	7				9					12	13	14	15	16						Т	21
1	ELLIS Marcus											8				10	11									17	18	19 20	וֹכ	
'	KASIRYE Brian	1	2										4					6											9	
	EKIRING Edwin										3				5									7	8					
	,																													

	LANGRIDGE Chris	1	2	3	4		П				8	9	10	11								17					٦
2	ELLIS Marcus						5	6	7							12	13	14	15	16				18	19	20 2	21
-	KASIRYE Brian					1									3								5				٦
	EKIRING Edwin									2											4						٦

### NOTES

Match points will only be recorded as such, and not also as game points.

#### LEGEND





# Badminton Mixed Team Event Group Play Stage



#### Results

### PUGH J/BIRCH C (ENG) - NAKIYEMBA A/BANGI S (UGA) 21-12, 21-12

Women's Double				Match N	umber: XT106
Name	CGA Code Seed	Match	Game 1	Game 2	Game 3
PUGH Jessica BIRCH Chloe	ENG (3)	2	21	21	
NAKIYEMBA Aisha BANGI Shamim	UGA (14)	0	12	12	
	Duration* (minutes)	27	12	13	
	Longest rally (seconds)	42	42	33	
	Longest rally (strokes)	40	40	30	
	Average rally (seconds)	10	11	10	
	Average rally (strokes)	6	7	6	
	Shuttles used	4	2	2	

Umpire: GUBB Trish(NZL)

#### Service Judge:PILVEN Greg(AUS)

	_	PUGH Jessic BIRCH Chlo			KIYEMBA Ai ANGI Shami	
	Game 1	Game 2	Game 3	Game 1	Game 2	Game 3
Total points played	33	33		33	33	
Total points won	21	21		12	12	
Most consecutive points	5	5		1	2	
Match Points		2				
Game Points	2					
Points scored without service	11	9		10	9	
Points scored with service	10	12		2	3	
Biggest lead	9	9			1	
Biggest come back to win the game		1				
Service faults	2	1		2	1	
Penalties. Yellow / Red / Black Card (Score)						
Successful / Unsuccessful challenges	0/0	0/0		0/0	0/0	

	PUGH Jessica	1	П	П		3	4	5	6	7	8		Г					13						15						19	•			2
1	BIRCH Chloe		П	2									9	10	11	12					14					16	17	18				20		
1	NAKIYEMBA Aisha	Т	1				Т					3	П						5	6					9						1	1		
	BANGI Shamim				2							T					4					7	8						10	)			12	
		_	_	_	_	_	_	_		_		_	_	-	_			_	_	_	_	-	-	_	_	_	_	_	_	_	-	_	_	_
	PUGH Jessica	<u> </u>	_ _	<u></u>		3	4	T	<u> </u>	_	+		T	8							11	12			' 						19	20		Г
2	PUGH Jessica BIRCH Chloe	F	1	2		3	4	H	İ	5	6	7		8				9	10		11	12		13	14	15	16	17	18	_	19	20	-	2
2		1	1	2		3	4	3	4	5	6	7			6	7	8	9	10		11	12		13	14	15	16	17	18	_	19	20	-	2

### NOTES

Match points will only be recorded as such, and not also as game points.

#### LEGEND





# Badminton Mixed Team Event Group Play Stage



### **Results**

### Competition

Group	C
Match No	XT107
Time	14:01~17:31
Court	1

## **Competition Summary**

		Score	
	Australia	5 - 0	South Africa
MS	JOE Anthony	beat <b>2 - 0</b> 24:22 22:20	VIJAYANATH Prakash
WS	CHEN Hsuan-Yu Wendy	beat <b>2 - 0</b> 21:5 21:13	SCHOLTZ Johanita
MD	SERASINGHE Sawan	beat	COETZER Cameron
	CHAU Matthew	<b>2 - 0</b> 21:8 21:12	von BODENSTEIN Bongani
WD	MAPASA Setyana	beat	BUTLER-EMMETT Michelle
	SOMERVILLE Gronya	<b>2 - 0</b> 21:6 21:13	de VILLIERS Elsie
XD	SERASINGHE Sawan	beat	VIJAYANATH Prakash
	MAPASA Setyana	<b>2 - 0</b> 21:8 21:17	BUTLER-EMMETT Michelle

LEG	END									
MD	Men's Doubles	MS	Men's Singles	WD	Women's Doubles	ws	Women's Singles	XD	Mixed Doubles	
XT	Mixed Team									





# Badminton Mixed Team Event Group Play Stage



#### Results

JOE Anthony (AUS) - VIJAYANATH Prakash (RSA) 24-22, 22-20

Men's Single				Match N	umber: XT107
Name	CGA Code Seed	Match	Game 1	Game 2	Game 3
JOE Anthony	AUS	2	24	22	
VIJAYANATH Prakash	RSA	0	22	20	
	Duration* (minutes)	41	21	19	
	Longest rally (seconds)	39	39	29	
	Longest rally (strokes)	39	39	26	
	Average rally (seconds)	8	9	7	
	Average rally (strokes)	6	7	6	
	Shuttles used	13	6	7	

Umpire: SEMUGABI Harriet(UGA)

Service Judge:de ALWIS EDIRISINGHE Lakpriya(SRI)

		JOE Anthon	у	VIJA	YANATH Pra	akash
	Game 1	Game 2	Game 3	Game 1	Game 2	Game 3
Total points played	46	42		46	42	
Total points won	24	22		22	20	
Most consecutive points	2	3		2	2	
Match Points		1				
Game Points	1			3	2	
Points scored without service	15	12		14	12	
Points scored with service	9	10		8	8	
Biggest lead	3	3		1	2	
Biggest come back to win the game	1	2				
Service faults						
Penalties. Yellow / Red / Black Card (Score)						
Successful / Unsuccessful challenges	0/1	0/0		0/0	0/0	

	JOE Anthony	1		2			3	4	1 5	6	<b>;</b> [			7	1	3 9	)	10	1	1 12	2	13	14			151	16			1	7 18	8			19	20	) :	21
1	VIJAYANATH Prakash		1		2	3	Π.	4			5	6	7		8		9		10		11			12	13	П	1	14 1	51	6		1	7 18	3 19	1	20	21	٦
'	JOE Anthony		22	23	24			·																														_
	VIJAYANATH Prakash	22																																				
•																																						
	IOF A disc		_		_																					_ T.			_			14.	_				- 4	

2	JOE Anthony	1	2	- [	3		4	ı	5	6	7		8			- 19	9		1	0 11	ı	12		13	14	ļ.	15	16	17		18	3	П	1	9 20	0 21	122	2
_	VIJAYANATH Prakash			1	П:	2 3	3	4	ΙT		Т	5		6	7	8	1	9 1	0		11		12	13		14			T.	15	7	18	192			Т	Т	1

### NOTES

Match points will only be recorded as such, and not also as game points.

#### LEGEND





# Badminton Mixed Team Event Group Play Stage



#### Results

CHEN Hsuan-Yu Wendy (AUS) - SCHOLTZ Johanita (RSA) 21-5, 21-13

Women's Single Match Number: XT107 CGA Name Seed Match Game 1 Game 2 Game 3 Code CHEN Hsuan-Yu Wendy AUS 2 21 21 SCHOLTZ Johanita RSA 0 5 13 Duration\* (minutes) 25 10 14 27 Longest rally (seconds) 27 17 Longest rally (strokes) 21 12 21 Average rally (seconds) 9 9 9

5

7

Average rally (strokes)

Shuttles used

Umpire: WONG David(MAS)

Service Judge:ZUO Justin(NZL)

6

5

2

	CHEN	Hsuan-Yu \	Wendy	sc	HOLTZ Joha	ınita
	Game 1	Game 2	Game 3	Game 1	Game 2	Game 3
Total points played	26	34		26	34	
Total points won	21	21		5	13	
Most consecutive points	5	6			1	
Match Points		1				
Game Points	1					
Points scored without service	5	9		5	9	
Points scored with service	16	12			4	
Biggest lead	16	8		1		
Biggest come back to win the game	1					
Service faults						
Penalties. Yellow / Red / Black Card (Score)						
Successful / Unsuccessful challenges	0/0	0/0		0/0	0/0	

1	CHEN Hsuan-Yu Wendy		1	1	2	3	4	5	<b>)</b>		6	1	8		1	9  '	10	11	12	4	13	3 1	141	15		16	1/	18	19	20	21	1							
_ '	SCHOLTZ Johanita	1	Τ							2				3	3					4		T			5							]							
2	CHEN Hsuan-Yu Wendy	1	72	2	3	4	5	1	3	7		8	Π	Τ	7	9	$\neg$		10	11	1 1:	2 1	13	П		14		15	16		17	T	18	3	Т	1	9	20	21

NOTES

Match points will only be recorded as such, and not also as game points.

LEGEND



# Badminton Mixed Team Event Group Play Stage



#### Results

# SERASINGHE S/CHAU M (AUS) - COETZER C/von BODENSTEIN B (RSA) 21-8, 21-12

Men's Double				Match N	umber: XT107
Name	CGA Code Seed	Match	Game 1	Game 2	Game 3
SERASINGHE Sawan CHAU Matthew	AUS (5)	2	21	21	
COETZER Cameron von BODENSTEIN Bongani	RSA (9)	0	8	12	
	Duration* (minutes)	21	10	10	
	Longest rally (seconds)	16	15	16	
	Longest rally (strokes)	18	16	18	
	Average rally (seconds)	5	6	5	
	Average rally (strokes)	4	5	4	
	Shuttles used	6	3	3	

Umpire: de ALWIS EDIRISINGHE Lakpriya(SRI)

Service Judge:SEMUGABI Harriet(UGA)

		ASINGHE S			ETZER Cam DENSTEIN I	
	Game 1	Game 2	Game 3	Game 1	Game 2	Game 3
Total points played	29	33		29	33	
Total points won	21	21		8	12	
Most consecutive points	4	5		1	2	
Match Points		3				
Game Points	1					
Points scored without service	7	7		7	7	
Points scored with service	14	14		1	5	
Biggest lead	13	10				
Biggest come back to win the game						
Service faults				1		
Penalties. Yellow / Red / Black Card (Score)						
Successful / Unsuccessful challenges	0/0	0/0		0/0	0/0	

	SERASINGHE Sawan							5	6	7	8	9				11	12	13	141	5		1	17			202
1	CHAU Matthew	1	2	3	4		T							10							16			18 19	)	
	COETZER Cameron					1	2	2							4							6			8	
	von BODENSTEIN Bongani												3							5			7			

	SERASINGHE Sawan					4						7	8	9								131	4		Г				Т		Т	21
2	CHAU Matthew	1	2	3				5	6							10	11	12							15	16	17	181	192	20		
-	COETZER Cameron				1					3	4								6	7	8									1	112	П
	von BODENSTEIN Bongani						2								5								9	10	)							

### NOTES

Match points will only be recorded as such, and not also as game points.

#### LEGEND



# Badminton Mixed Team Event Group Play Stage



#### Results

# MAPASA S/SOMERVILLE G (AUS) - BUTLER-EMMETT M/de VILLIERS E (RSA) 21-6, 21-13

Women's Double				Match N	umber: XT107
Name	CGA Code Seed	Match	Game 1	Game 2	Game 3
MAPASA Setyana SOMERVILLE Gronya	AUS (5)	2	21	21	
BUTLER-EMMETT Michelle de VILLIERS Elsie	RSA (9)	0	6	13	
	Duration* (minutes)	23	10	12	
	Longest rally (seconds)	31	18	31	
	Longest rally (strokes)	27	16	27	
	Average rally (seconds)	10	10	10	
	Average rally (strokes)	7	7	7	
	Shuttles used	4	2	2	

Umpire: ZUO Justin(NZL) Service Judge: WONG David(MAS)

		APASA Setya ERVILLE G			R-EMMETT VILLIERS E	
	Game 1	Game 2	Game 3	Game 1	Game 2	Game 3
Total points played	27	34		27	34	
Total points won	21	21		6	13	
Most consecutive points	4	5			2	
Match Points		4				
Game Points	1					
Points scored without service	7	10		6	10	
Points scored with service	14	11			3	
Biggest lead	15	10			1	
Biggest come back to win the game		1				
Service faults						
Penalties. Yellow / Red / Black Card (Score)						
Successful / Unsuccessful challenges	0/0	0/0		0/0	0/0	

	MAPASA Setyana	1	2	3								9	10	11	12					15	16	17	18				20 2	1:1
1	SOMERVILLE Gronya					4	5	6	7	8							13	14							19			
'	BUTLER-EMMETT Michelle										2								4							6		
	de VILLIERS Elsie				1											3								5				

	MAPASA Setyana		1									8	9	10					12	Т		Т	15	16			1	9 20			П	П
1 2	SOMERVILLE Gronya				2	3	4	5	6	7							11			1	3 1	4			1	17 18						21
-	BUTLER-EMMETT Michelle			2											4	5			7	1				!	9				11	12	13	
	de VILLIERS Elsie	1									3						П	6		Т		8				1	10				П	$\neg$

### NOTES

Match points will only be recorded as such, and not also as game points.

#### LEGEND





# Badminton Mixed Team Event Group Play Stage



#### Results

# SERASINGHE S/MAPASA S (AUS) - VIJAYANATH P/BUTLER-EMMETT M (RSA) 21-8, 21-17

Mixed Double				Match N	lumber: XT107
Name	CGA Code Seed	Match	Game 1	Game 2	Game 3
SERASINGHE Sawan MAPASA Setyana	AUS (5)	2	21	21	
VIJAYANATH Prakash BUTLER-EMMETT Michelle	RSA (9)	0	8	17	
	Duration* (minutes)	23	9	13	
	Longest rally (seconds	) 22	22	22	
	Longest rally (strokes)	26	26	22	
	Average rally (seconds)	7	7	7	
	Average rally (strokes	5	5	5	
	Shuttles used	8	3	5	

Umpire: SEMUGABI Harriet(UGA)

Service Judge:de ALWIS EDIRISINGHE Lakpriya(SRI)

		ASINGHE S			YANATH Pra R-EMMETT	
	Game 1	Game 2	Game 3	Game 1	Game 2	Game 3
Total points played	29	38		29	38	
Total points won	21	21		8	17	
Most consecutive points	6	5		1	3	
Match Points		3				
Game Points	1					
Points scored without service	6	9		6	9	
Points scored with service	15	12		2	8	
Biggest lead	13	5			4	
Biggest come back to win the game		4				
Service faults						
Penalties. Yellow / Red / Black Card (Score)						
Successful / Unsuccessful challenges	0/0	0/0		0/0	0/0	

	SERASINGHE Sawan					3	3	4						Τ	Τ					12								18	П		$\perp$	
1	MAPASA Setyana	1	2				T			5	6	7	8	9	١.	10	11					13	14	15	16	17			T	19	20 2	1
,	VIJAYANATH Prakash			1	2	2	T							Т	T			4	5								7		П	П		7
	BUTLER-EMMETT Michelle				Т		T		3				Г	Т	Т	╗					6						$\neg$	- 1	8			7

	SERASINGHE Sawan				1	2									9	101	1			Т			13	14	15 °	16 17	7		1	9			2	1
2	MAPASA Setyana			Т				3	4	5	6	7	8						12	2								18			20		Т	٦
-	VIJAYANATH Prakash	1	2 :	3 4	1									6						9	101	1 12	2					-	14			161	7	٦
	BUTLER-EMMETT Michelle						5											7 8	3								13			15	5		$\top$	٦

### NOTES

Match points will only be recorded as such, and not also as game points.

#### LEGEND





# Badminton Mixed Team Event Group Play Stage



## Results

### Competition

Group	C
Match No	XT114
Time	09:01~12:31
Court	1

## **Competition Summary**

		Score	
	England	5 - 0	South Africa
XD	LANE Ben	beat	VIJAYANATH Prakash
	PUGH Jessica	<b>2 - 0</b> 21:12 21:15	BUTLER-EMMETT Michelle
MS	OUSEPH Rajiv	beat <b>2 - 0</b> 21:7 21:7	von BODENSTEIN Bongani
WS	BIRCH Chloe	beat <b>2 - 0</b> 21:10 21:10	SCHOLTZ Johanita
MD	ADCOCK Chris	beat	COETZER Cameron
	LANE Ben	<b>2 - 0</b> 21:7 21:6	von BODENSTEIN Bongani
WD	WALKER Sarah	beat	BUTLER-EMMETT Michelle
	SMITH Lauren	<b>2 - 0</b> 21:12 21:17	de VILLIERS Elsie

LEG	END									
MD	Men's Doubles	MS	Men's Singles	WD	Women's Doubles	ws	Women's Singles	XD	Mixed Doubles	
XT	Mixed Team									





# Badminton Mixed Team Event Group Play Stage



#### Results

# LANE B/PUGH J (ENG) - VIJAYANATH P/BUTLER-EMMETT M (RSA) 21-12, 21-15

Mixed Double				Match N	lumber: XT114
Name	CGA Code Seed	Match	Game 1	Game 2	Game 3
LANE Ben PUGH Jessica	ENG (3)	2	21	21	
VIJAYANATH Prakash BUTLER-EMMETT Michelle	RSA (9)	0	12	15	
	Duration* (minutes)	23	10	12	
	Longest rally (seconds)	36	19	36	
	Longest rally (strokes)	40	19	40	
	Average rally (seconds)	7	6	9	
	Average rally (strokes)	5	4	7	
	Shuttles used	7	4	3	

Umpire: TURNER David(AUS)

#### Service Judge:BHATT Jiten(AUS)

	F	LANE Ben PUGH Jessic	a		YANATH Pra R-EMMETT	
	Game 1	Game 2	Game 3	Game 1	Game 2	Game 3
Total points played	33	36		33	36	
Total points won	21	21		12	15	
Most consecutive points	2	3		1	2	
Match Points		3				
Game Points	1					
Points scored without service	10	11		9	11	
Points scored with service	11	10		3	4	
Biggest lead	9	7			1	
Biggest come back to win the game		1				
Service faults	1			1		
Penalties. Yellow / Red / Black Card (Score)						
Successful / Unsuccessful challenges	0/0	0/0		0/0	0/0	

	LANE Ben			2	3					П		7	8							12	13					16						20	21
1	PUGH Jessica	1					4	5	6							9	10	11					14	15				1	7 18	B 19	9		
'	VIJAYANATH Prakash		1							3	4								7						9						12		
	BUTLER-EMMETT Michelle					2								5	6							8					10 1	1					

Γ		LANE Ben		1				3	4	5	Γ		Г			7							11	12				1	5 16	171	8			Т	2	1
	2	PUGH Jessica				2					Г			6				8	9	10					1	13 1	4	Τ		П		19	20		Т	1
	2	VIJAYANATH Prakash	1				3								7						9	10					1:	2					-	14 1	15	1
		BUTLER-EMMETT Michelle			2						4	5	6				8								11			Т			1:					٦

### NOTES

Match points will only be recorded as such, and not also as game points.

#### LEGEND





# Badminton Mixed Team Event Group Play Stage



#### Results

OUSEPH Rajiv (ENG) - von BODENSTEIN Bongani (RSA) 21-7, 21-7

Men's Single				Match N	umber: XT114
Name	CGA Code Seed	Match	Game 1	Game 2	Game 3
OUSEPH Rajiv	ENG	2	21	21	
von BODENSTEIN Bongani	RSA	0	7	7	
	Duration* (minutes)	22	10	10	
	Longest rally (seconds)	31	20	31	
	Longest rally (strokes)	33	16	33	
	Average rally (seconds)	9	10	9	
	Average rally (strokes)	6	7	6	
	Shuttles used	6	3	3	

Umpire: SAIRALLY Yassan(MRI)

Service Judge:MARTIN Kelvin(BAR)

	C	USEPH Raj	iv	von BO	DENSTEIN I	Bongani
	Game 1	Game 2	Game 3	Game 1	Game 2	Game 3
Total points played	28	28		28	28	
Total points won	21	21		7	7	
Most consecutive points	6	5		2		
Match Points		1				
Game Points	3					
Points scored without service	4	7		4	7	
Points scored with service	17	14		3		
Biggest lead	15	14				
Biggest come back to win the game						
Service faults					1	
Penalties. Yellow / Red / Black Card (Score)						
Successful / Unsuccessful challenges	0/0	0/0		1/0	0/0	

1	OUSEPH Rajiv	1	2	3	4	T				5	6	7	8	9	10	11		121	3 14	1	15	16	17	18	19	20		2	21
'	von BODENSTEIN Bongani	Π				1	1 :	2	3								4			5							6	7	
											•								•										
2	OUSEPH Rajiv	1	2	3	4	Ţ	1	5	i	6	7	8		9	10		11	121	3	14		15		16	17	18	19	20 2	21

NOTES

Match points will only be recorded as such, and not also as game points.

LEGEND





# Badminton Mixed Team Event Group Play Stage



#### Results

BIRCH Chloe (ENG) - SCHOLTZ Johanita (RSA) 21-10, 21-10

Women's Single				Match N	umber: XT114
Name	CGA Code Seed	Match	Game 1	Game 2	Game 3
BIRCH Chloe	ENG	2	21	21	
SCHOLTZ Johanita	RSA	0	10	10	
	Duration* (minutes)	24	11	11	
	Longest rally (seconds)	29	21	29	
	Longest rally (strokes)	22	17	22	
	Average rally (seconds)	9	10	9	
	Average rally (strokes)	6	6	6	
	Shuttles used	5	2	3	

Umpire: BHATT Jiten(AUS)

Service Judge:TURNER David(AUS)

	i	BIRCH Chlo	е	sc	HOLTZ Joha	ınita
	Game 1	Game 2	Game 3	Game 1	Game 2	Game 3
Total points played	31	31		31	31	
Total points won	21	21		10	10	
Most consecutive points	3	5		1	1	
Match Points		3				
Game Points	1					
Points scored without service	8	6		8	6	
Points scored with service	13	15		2	4	
Biggest lead	11	12				
Biggest come back to win the game						
Service faults						
Penalties. Yellow / Red / Black Card (Score)						
Successful / Unsuccessful challenges	0/0	0/0		0/0	0/0	

1 E	BIRCH Chloe	1	2	3	4		5	6		7		8	9			10		11	12	13	1	14	15	16	5	Г	1	7 1	8 1	9	2	0 21
' S	SCHOLTZ Johanita					1			2		3			4	5		6				7				8	9		Τ		1	0	
2 E	BIRCH Chloe	1	2	3			4	5	6	7	8	9		10	11	12	13	14	П		15			16	3	17	7 1	8 1	92	0	Т	21
<sup>2</sup>   S	SCHOLTZ Johanita				1	2							3						4	5		6	7		8	П		Т		9	1	o

NOTES

Match points will only be recorded as such, and not also as game points.

LEGEND





## **Badminton Mixed Team Event Group Play Stage**



#### Results

### ADCOCK C/LANE B (ENG) - COETZER C/von BODENSTEIN B (RSA) 21-7, 21-6

Men's Double					Match N	umber: XT114
Name	CGA Code See	ed	Match	Game 1	Game 2	Game 3
ADCOCK Chris LANE Ben	ENG (3	)	2	21	21	
COETZER Cameron von BODENSTEIN Bongani	RSA (9	)	0	7	6	
	Duration* (minut	es)	19	9	10	
	Longest rally (secon	ds)	34	19	34	
	Longest rally (stroke	es)	30	22	30	
	Average rally (secon	ds)	8	8	9	
	Average rally (strok	es)	6	6	7	
	Shuttles us	sed	6	3	3	

Umpire: MARTIN Kelvin(BAR)

#### Service Judge:SAIRALLY Yassan(MRI)

	А	DCOCK Chr LANE Ben	is		ETZER Cam DENSTEIN I	
	Game 1	Game 2	Game 3	Game 1	Game 2	Game 3
Total points played	28	27		28	27	
Total points won	21	21		7	6	
Most consecutive points	7	5		1	1	
Match Points		1				
Game Points	1					
Points scored without service	6	5		6	5	
Points scored with service	15	16		1	1	
Biggest lead	14	15		1	1	
Biggest come back to win the game	1	1				
Service faults	1					
Penalties. Yellow / Red / Black Card (Score)						
Successful / Unsuccessful challenges	0/0	0/0		0/0	0/0	

	ADCOCK Chris LANE Ben		1		2	3	4		5	4		6	7	8	9	10	11	12	13		14	15	1	6 17	7 18	3	19	20	21
1	COETZER Cameron von BODENSTEIN Bongani	1		2	_		<u> </u>	Ť	_	3	4									5	-	_	6	Ŧ		7			
	ADCOCK Chris LANE Ben	4			2	3	4		5	6		7	8	0	10	111	1 12		13	14	_	15	161	741	0 40		20	21	

Γ		ADCOCK Chris			Г	2	3	4	5	6									13	14							20	21
	2	LANE Ben	1	Г								7	8	9	10	11	12					151	617	7 18	19		П	П
	2	COETZER Cameron		1	2													4								6		
		von BODENSTEIN Bongani									3										5				П			

### NOTES

Match points will only be recorded as such, and not also as game points.





# Badminton Mixed Team Event Group Play Stage



#### Results

# **WALKER S/SMITH L (ENG)** - BUTLER-EMMETT M/de VILLIERS E (RSA) 21-12, 21-17

Women's Double					Match N	umber: XT114
Name	CGA Code S	eed	Match	Game 1	Game 2	Game 3
WALKER Sarah SMITH Lauren	ENG	(3)	2	21	21	
BUTLER-EMMETT Michelle de VILLIERS Elsie	RSA	(9)	0	12	17	
	Duration* (min	utes)	31	16	14	
	Longest rally (seco	onds)	37	37	28	
	Longest rally (stro	okes)	38	38	28	
	Average rally (seco	onds)	9	11	8	
	Average rally (stro	okes)	8	9	7	
	Shuttles	used	4	1	3	

Umpire: TURNER David(AUS)

#### Service Judge:BHATT Jiten(AUS)

	1	ALKER Sara			R-EMMETT VILLIERS E	
	Game 1	Game 2	Game 3	Game 1	Game 2	Game 3
Total points played	33	38		33	38	
Total points won	21	21		12	17	
Most consecutive points	4	3		2	2	
Match Points		4				
Game Points	1					
Points scored without service	9	9		8	9	
Points scored with service	12	12		4	8	
Biggest lead	9	6			2	
Biggest come back to win the game		2				
Service faults						
Penalties. Yellow / Red / Black Card (Score)						
Successful / Unsuccessful challenges	0/0	0/0		0/0	0/0	

Γ		WALKER Sarah		Г		Г	Γ	Τ	6	7		T	Т	Τ	T	Т	П		12						15			Π	Г	Г	17	18					ı
	1	SMITH Lauren	1	2	3	4	5		Т			8	9	1	0 1	11						13	14						16	_			П	19	20	21	
	'	BUTLER-EMMETT Michelle									2			Τ						5	6					8	9	10	)				12				
		de VILLIERS Elsie						1			П		Т	Т	T		3	4	$\neg$					7						11						П	

	WALKER Sarah			1	2	3	4						7	8							10	11 1	2							17 1	8			П	Т	2	1
2	SMITH Lauren								5	6							9							13	14	15	16					19	20	П		Т	1
2	BUTLER-EMMETT Michelle	1	2								4	5						8	9	10								12	13					151	61	7	1
	de VILLIERS Elsie							3							6	7							1	1							14	1				$\top$	٦

### NOTES

Match points will only be recorded as such, and not also as game points.

#### LEGEND





# Badminton Mixed Team Event Group Play Stage



## Results

### Competition

Group	C
Match No	XT115
Time	09:01~12:31
Court	2

## **Competition Summary**

		Score	
	Australia	4 - 1	Uganda
XD	SMITH Ross	beat	KASIRYE Brian
	CHOO Leanne	<b>2 - 0</b> 21:13 21:15	NAKIYEMBA Aisha
MS	JOE Anthony	lost <b>1 - 2</b> 21:23 21:19 10:21	EKIRING Edwin
WS	CHEN Hsuan-Yu Wendy	beat <b>2 - 0</b> 21:5 21:12	BANGI Shamim
MD	MIDDLETON Robin	beat	EKIRING Edwin
	SMITH Ross	<b>2 - 0</b> 21:12 21:6	KASIRYE Brian
WD	CHOO Leanne	beat	BANGI Shamim
	VEERAN Renuga	<b>2 - 0</b> 21:7 21:5	NAKIYEMBA Aisha

LEG	END									
MD	Men's Doubles	MS	Men's Singles	WD	Women's Doubles	ws	Women's Singles	XD	Mixed Doubles	
XT	Mixed Team									





# Badminton Mixed Team Event Group Play Stage



#### Results

### SMITH R/CHOO L (AUS) - KASIRYE B/NAKIYEMBA A (UGA) 21-13, 21-15

Mixed Double				Match N	umber: XT115
Name	CGA Code Seed	Match	Game 1	Game 2	Game 3
SMITH Ross CHOO Leanne	AUS (5)	2	21	21	
KASIRYE Brian NAKIYEMBA Aisha	UGA (14)	0	13	15	
	Duration* (minutes)	23	11	12	
	Longest rally (seconds)	22	22	20	
	Longest rally (strokes)	20	20	16	
	Average rally (seconds)	9	10	8	
	Average rally (strokes)	4	5	4	
	Shuttles used	5	2	3	

Umpire: ISMAIL Nazib(BAN) Service Judge: TAN AI TENG Kristil(MAS)

		SMITH Ross	-		ASIRYE Bria KIYEMBA Ai	
	Game 1	Game 2	Game 3	Game 1	Game 2	Game 3
Total points played	34	36		34	36	
Total points won	21	21		13	15	
Most consecutive points	3	4		3	5	
Match Points		2				
Game Points	1					
Points scored without service	9	9		9	9	
Points scored with service	12	12		4	5	
Biggest lead	10	7				
Biggest come back to win the game						
Service faults						
Penalties. Yellow / Red / Black Card (Score)						
Successful / Unsuccessful challenges	0/0	0/0		0/0	0/0	

	SMITH Ross	П	Т	Т	Т	4	5	6	7	7		Т		10	11	12					14	ŀ	П			17						П	Т	2	20 2	21
1	CHOO Leanne	1	2	2 3			T	T		T	8	9	1	Т	Г				13			П	15	16	5			18	19		Г	Г	T	T		
	KASIRYE Brian	T	T		1		T	T		T		Т	3		Г					6		П	П		8					10	11	12	21	3		Т
	NAKIYEMBA Aisha				T		T	T		12	2	T					4	5				7					9						T			
		-	_				_							_	_	_		_	_	_	_		_		_		_									
	SMITH Ross	T	T	2	T	T	T	T	Ť	Ť		8	9	10			_	_				_	_	13	14						18	3	T	T	_	_
2	SMITH Ross CHOO Leanne	1	F	2	H	3	4		5 6	3 7	7	8	9	10					F		11	12	2	13	14	-	15	16	17	F	18	3	1	9 2	20	_
2		1	1	2		3	4	. 5	5 6	3 7	7 3	Ĺ	9	10							11	12	11	13	14	-	15	16	17	13		3	1	92	-	1:

### NOTES

Match points will only be recorded as such, and not also as game points.

#### LEGEND





## **Badminton Mixed Team Event Group Play Stage**



#### Results

JOE Anthony (AUS) - EKIRING Edwin (UGA) 21-23, 21-19, 10-21

Men's Single Match Number: XT115

Name	CGA Code Seed	Match	Game 1	Game 2	Game 3
JOE Anthony	AUS	1	21	21	10
EKIRING Edwin	UGA	2	23	19	21
	Duration* (minutes)	68	22	25	18
	Longest rally (seconds)	72	45	72	47
	Longest rally (strokes)	56	38	56	39
	Average rally (seconds)	15	14	17	14
	Average rally (strokes)	10	9	12	9
	Shuttles used	17	6	6	5

Umpire: TEMPLE Stephen(WAL)

Service Judge:BRAMLEY Richard(NZL)

		JOE Anthony	/	E	KIRING Edw	<i>i</i> in
	Game 1	Game 2	Game 3	Game 1	Game 2	Game 3
Total points played	44	40	31	44	40	31
Total points won	21	21	10	23	19	21
Most consecutive points	3	4	2	7	4	12
Match Points						1
Game Points	1	1		3		
Points scored without service	12	9	5	12	8	6
Points scored with service	9	12	5	11	11	15
Biggest lead	3	4	3	5	3	11
Biggest come back to win the game		3		3		3
Service faults						
Penalties. Yellow / Red / Black Card (Score)						
Successful / Unsuccessful challenges	0/0	0/0	0/0	0/0	0/0	0/0

	JOE Anthony	Π	1		2	3	4	Τ	5	6		7		8	1	9	T		1	Т		П			10		11	1	12	13	14	5	T	1	6 1	7	18		19	202	21	٦
1	EKIRING Edwin	1		2				3			4		5		6		7	8	9	10	11	12	13	14		15		16				1	71	8		19	9	20			1	21
'	JOE Anthony					•	•	•	•	•																																_
	EKIRING Edwin	22	23																																							
2	JOE Anthony			1	2	3	4	5		6	7				8	9			10			11	12						13	14	15	1	6	1	7 18	В		19	20	21		
	EKIRING Edwin	1	2						3			4	5	6			7	8		9	10			11	12	13	14	15				6	1	7		18	19					

2	JOE Anthony	1		2	3	4		5		Π		6	П	П	7		8	9	10	)				Г		П	П		П		Г	]
٦	EKIRING Edwin		1				2		3	4	5		6	7		8				9	10	11	13	14	115	5 16	17	7 18	3 19	20	21	1

**NOTES** 

Match points will only be recorded as such, and not also as game points.





# Badminton Mixed Team Event Group Play Stage



#### Results

CHEN Hsuan-Yu Wendy (AUS) - BANGI Shamim (UGA) 21-5, 21-12

Women's Single				Match N	umber: XT115
Name	CGA Code Seed	Match	Game 1	Game 2	Game 3
CHEN Hsuan-Yu Wendy	AUS	2	21	21	
BANGI Shamim	UGA	0	5	12	
	Duration* (minutes)	25	11	13	
	Longest rally (seconds)	21	20	21	
	Longest rally (strokes)	16	13	16	
	Average rally (seconds)	9	9	9	
	Average rally (strokes)	5	5	5	

Shuttles used

Umpire: TAN AI TENG Kristil(MAS)

Service Judge:ISMAIL Nazib(BAN)

	CHEN	Hsuan-Yu	Wendy	В	ANGI Shami	m
	Game 1	Game 2	Game 3	Game 1	Game 2	Game 3
Total points played	26	33		26	33	
Total points won	21	21		5	12	
Most consecutive points	6	4			2	
Match Points		4				
Game Points	1					
Points scored without service	5	8		4	8	
Points scored with service	16	13		1	4	
Biggest lead	16	11		1		
Biggest come back to win the game	1					
Service faults					1	
Penalties. Yellow / Red / Black Card (Score)						
Successful / Unsuccessful challenges	0/0	0/0		0/0	0/0	

1	CHEN Hsuan-Yu Wendy		1	2	2 3	3	4	5	6	7	1	8	8 9	1	01	112	13		14	15	16	17	1	18	1	19 2	0 2	1						
٠.	BANGI Shamim	1		Т	Т						12	2		Т		Т		3					4		5	Т		7						
	-		_						_								-	-										_						
2	CHEN Hsuan-Yu Wendy	1	2	:	;	3	4	5		6	  -	Ť	Ť	7	7	8	9	10		11	 	12	13 ·	14	15	1	6 1	71	8 1	9 20	)	Π	Τ	_

NOTES

Match points will only be recorded as such, and not also as game points.

LEGEND





# Badminton Mixed Team Event Group Play Stage



#### Results

# MIDDLETON R/SMITH R (AUS) - EKIRING E/KASIRYE B (UGA) 21-12, 21-6

Men's Double				Match N	umber: XT115
Name	CGA Code Seed	Match	Game 1	Game 2	Game 3
MIDDLETON Robin SMITH Ross	AUS (5)	2	21	21	
EKIRING Edwin KASIRYE Brian	UGA (14)	0	12	6	
	Duration* (minutes)	21	11	9	
	Longest rally (seconds)	39	22	39	
	Longest rally (strokes)	25	21	25	
	Average rally (seconds)	8	8	8	
	Average rally (strokes)	4	4	5	
	Shuttles used	5	2	3	

Umpire: BRAMLEY Richard(NZL)

#### Service Judge:TEMPLE Stephen(WAL)

		DLETON ROSS		_	KIRING Edw ASIRYE Bria	
	Game 1	Game 2	Game 3	Game 1	Game 2	Game 3
Total points played	33	27		33	27	
Total points won	21	21		12	6	
Most consecutive points	4	8		3		
Match Points		1				
Game Points	2					
Points scored without service	8	6		7	6	
Points scored with service	11	15		5		
Biggest lead	9	15		1		
Biggest come back to win the game	1					
Service faults	1	1			1	
Penalties. Yellow / Red / Black Card (Score)						
Successful / Unsuccessful challenges	0/0	0/0		0/0	0/0	

	MIDDLETON Robin	1							4	1			7	8							14	15	5		Т				Т	Т			2	1
4	SMITH Ross		Г	Г	2	3				T	е	3				9	10	12	13								1	6 1	71	18	192	20	Т	٦
'	EKIRING Edwin						3	4	ļ						6								8	9	1	0 1	1					Т		٦
	KASIRYE Brian		1	2						T		5								7				Т	Т		Т	T	T	П	П	1	12	٦

	MIDDLETON Robin	1				3	4							9	10	11	12	13	14	15	16 17					20	21
2	SMITH Ross			2					5	6	7	8											18	19		П	П
2	EKIRING Edwin		1					3														5				П	
	KASIRYE Brian				2								4												6	П	

### NOTES

Match points will only be recorded as such, and not also as game points.

#### LEGEND





# Badminton Mixed Team Event Group Play Stage



#### Results

# CHOO L/VEERAN R (AUS) - BANGI S/NAKIYEMBA A (UGA) 21-7, 21-5

Women's Double				Match N	lumber: XT115
Name	CGA Code Seed	Match	Game 1	Game 2	Game 3
CHOO Leanne VEERAN Renuga	AUS (5)	2	21	21	
BANGI Shamim NAKIYEMBA Aisha	UGA (14)	0	7	5	
	Duration* (minutes)	22	11	11	
	Longest rally (seconds)	30	30	20	
	Longest rally (strokes)	31	31	20	
	Average rally (seconds)	10	10	10	
	Average rally (strokes)	8	8	8	
	Shuttles used	3	1	2	

Umpire: ISMAIL Nazib(BAN) Service Judge: TAN AI TENG Kristil(MAS)

	_	HOO Leann ERAN Renu		_	ANGI Shami KIYEMBA Ai	
	Game 1	Game 2	Game 3	Game 1	Game 2	Game 3
Total points played	28	26		28	26	
Total points won	21	21		7	5	
Most consecutive points	7	9		1	1	
Match Points		2				
Game Points	1					
Points scored without service	6	4		6	4	
Points scored with service	15	17		1	1	
Biggest lead	14	16		1	1	
Biggest come back to win the game	1	1				
Service faults				1		
Penalties. Yellow / Red / Black Card (Score)						
Successful / Unsuccessful challenges	0/0	0/0		0/0	0/0	

	CHOO Leanne											9					11	12						10	6 1	17	18	19	20	) 2
1	VEERAN Renuga		1	2	3	4	5	6	7	8					10	)	Г			13	14	115	5	Т	T				Т	Т
'	BANGI Shamim										2					5							7	Т	T					Т
	NAKIYEMBA Aisha	1											3	4					6					Т	T					Т
	•	•	•	•	•	_	•	•		•	•	•	•	•	_	•	•	•	•	•	_	•	•						-	_
	CHOO Leanne	Т		Г	Γ	T	Т	Τ	6	7	8	9	10				Г	Π					Τ	Т	Т	Т		21	1	
2	CHOO Leanne VEERAN Renuga		1	2	3	4	5		6	7	8	9	10			11	12	13	14	15	16	3 1 7	7 18	3 19	9 2	20		21	]	
2			1	2	3	4	5	2	Ĭ	7	8	9	10			11	12	13	14	15	16	3 1 7	7 18	3 19	9 2	20		21		

### NOTES

Match points will only be recorded as such, and not also as game points.

#### LEGEND





# Badminton Mixed Team Event Group Play Stage



### **Results**

### Competition

Group	C
Match No	XT122
Time	19:01~22:31
Court	1

## **Competition Summary**

		Score	
	England	5 - 0	Australia
XD	ADCOCK Chris ADCOCK Gabrielle	beat <b>2 - 0</b> 21:15 21:15	SERASINGHE Sawan MAPASA Setyana
MS	OUSEPH Rajiv	beat <b>2 - 0</b> 21:13 21:11	JOE Anthony
MD	ELLIS Marcus LANGRIDGE Chris	beat <b>2 - 0</b> 21:14 21:8	SERASINGHE Sawan CHAU Matthew
WS	BIRCH Chloe	beat <b>2 - 0</b> 21:15 21:15	CHEN Hsuan-Yu Wendy
WD	SMITH Lauren WALKER Sarah	beat <b>2 - 0</b> 21:17 21:19	MAPASA Setyana SOMERVILLE Gronya

LEG	END									
MD	Men's Doubles	MS	Men's Singles	WD	Women's Doubles	ws	Women's Singles	XD	Mixed Doubles	
XT	Mixed Team									





# Badminton Mixed Team Event Group Play Stage



#### Results

# ADCOCK C/ADCOCK G (ENG) - SERASINGHE S/MAPASA S (AUS) 21-15, 21-15

Mixed Double				Match N	umber: XT122
Name	CGA Code Seed	Match	Game 1	Game 2	Game 3
ADCOCK Chris ADCOCK Gabrielle	ENG (3)	2	21	21	
SERASINGHE Sawan MAPASA Setyana	AUS (5)	0	15	15	
	Duration* (minutes)	35	15	18	
	Longest rally (seconds)	30	28	30	
	Longest rally (strokes)	31	31	31	
	Average rally (seconds)	8	8	9	
	Average rally (strokes)	7	7	7	
	Shuttles used	12	6	6	

Umpire: WONG David(MAS)

#### Service Judge:GUBB Trish(NZL)

		DCOCK Chr COCK Gabri			ASINGHE S APASA Setya	
	Game 1	Game 2	Game 3	Game 1	Game 2	Game 3
Total points played	36	36		36	36	
Total points won	21	21		15	15	
Most consecutive points	2	2		2	2	
Match Points		1				
Game Points	1					
Points scored without service	11	12		11	12	
Points scored with service	10	9		4	3	
Biggest lead	6	6				
Biggest come back to win the game						
Service faults		1		1		
Penalties. Yellow / Red / Black Card (Score)						
Successful / Unsuccessful challenges	0/1	0/0		0/0	0/0	

	ADCOCK Chris		П	Г	Τ	4	4 !	5					8		Т	1	101	1			Т			13						15	16	17	7	Т		1	192	20 2
4	ADCOCK Gabrielle	1	2	3	3			T		6	7		П		9						1	2				14								1	8			
1	SERASINGHE Sawan				T	T	T		2				٦.	4	T			16	3 7	8	T	T	T		10							Т	1.	4	T			
	MAPASA Setyana			T	1	1	1	T		┪		3	$\top$			5		T			T	T	9				11	12	13	3			Т	T	1	15		
		•	•								•										_											•	_					
	ADCOCK Chris		T	T	T	T	T	T	4	 			6	Ť	T	Ť		1	0	T	T	1	12	13						17	1	Г	Т	Т	1	19	T	
2	ADCOCK Chris ADCOCK Gabrielle	1	2	3	3		Ŧ	_ _	4	4	5	1	6	1	7	8	9	9 1	0	1	1	1	12	13		14	15	16		17		18	3	F	1	19	1	20 2
2		1	2	3	3 /	1 2	2 (		4		-	5	6	-	7	-	7	9 1	0	1	1		12	13		14	15	16	11	17		18	1	3 1		19	2	20 2

### NOTES

Match points will only be recorded as such, and not also as game points.

#### LEGEND





# Badminton Mixed Team Event Group Play Stage



#### Results

OUSEPH Rajiv (ENG) - JOE Anthony (AUS) 21-13, 21-11

Men's Single				Match N	umber: XT122
Name	CGA Code Seed	Match	Game 1	Game 2	Game 3
OUSEPH Rajiv	ENG	2	21	21	
JOE Anthony	AUS	0	13	11	
	Duration* (minutes)	29	14	14	
	Longest rally (seconds)	58	39	58	
	Longest rally (strokes)	52	35	52	
	Average rally (seconds)	11	12	10	
	Average rally (strokes)	8	8	8	
	Shuttles used	10	5	5	

Umpire: ZUO Justin(NZL)

Service Judge:de ALWIS EDIRISINGHE Lakpriya(SRI)

	С	USEPH Raj	iv		JOE Anthony	/
	Game 1	Game 2	Game 3	Game 1	Game 2	Game 3
Total points played	34	32		34	32	
Total points won	21	21		13	11	
Most consecutive points	4	5		2	4	
Match Points		1				
Game Points	2					
Points scored without service	9	6		9	6	
Points scored with service	12	15		4	5	
Biggest lead	8	10		1	5	
Biggest come back to win the game	1	5				
Service faults	1					
Penalties. Yellow / Red / Black Card (Score)						
Successful / Unsuccessful challenges	0/0	0/0		0/0	0/0	

1	OUSEPH Rajiv		1	2		3			4	5	5	6	7	8		9	1	0 1	1			12	1:	3 1	4		15			Γ	1	6		17	18	B 1	19		2	ו	2
'	JOE Anthony	1					2	3			Т				4			Т		5	6				T	7		8	9	1	0	7	11			Τ		12		13	3
2	OUSEPH Rajiv			Τ	Τ	Т	Т	1	2	3	3	4	5	6	Π	7	1	3 9	9 /	10	11		Γ	1	2	П	13		14	1	5 1	6	17		18	B 1	19	20	2	1	

NOTES

Match points will only be recorded as such, and not also as game points.

LEGEND





# Badminton Mixed Team Event Group Play Stage



#### Results

# ELLIS M/LANGRIDGE C (ENG) - SERASINGHE S/CHAU M (AUS) 21-14, 21-8

Men's Double				Match N	umber: XT122
Name	CGA Code Seed	Match	Game 1	Game 2	Game 3
ELLIS Marcus LANGRIDGE Chris	ENG (3)	2	21	21	
SERASINGHE Sawan CHAU Matthew	AUS (5)	0	14	8	
	Duration* (minutes)	35	19	14	
	Longest rally (seconds)	43	43	26	
	Longest rally (strokes)	48	48	25	
	Average rally (seconds)	8	8	8	
	Average rally (strokes)	6	7	6	
	Shuttles used	13	9	4	

Umpire: GUBB Trish(NZL)

#### Service Judge:WONG David(MAS)

	_	LLIS Marcu NGRIDGE C	-	I .	ASINGHE S HAU Matthe	
	Game 1	Game 2	Game 3	Game 1	Game 2	Game 3
Total points played	35	29		35	29	
Total points won	21	21		14	8	
Most consecutive points	5	4		2	1	
Match Points		1				
Game Points	1					
Points scored without service	8	6		8	6	
Points scored with service	13	15		6	2	
Biggest lead	7	13		2		
Biggest come back to win the game	2					
Service faults	1					
Penalties. Yellow / Red / Black Card (Score)						
Successful / Unsuccessful challenges	0/0	0/0		0/1	0/0	

	ELLIS Marcus				2					4	- 5	6	7	8	9						1	21	3								16	17	18				
1	LANGRIDGE Chris	1					3			Т								10	1	1	Τ				1	41	15							•	19	20	21
1 '	SERASINGHE Sawan					3				Τ						6	7			Т	Τ		9	10	0	T								14			
	CHAU Matthew		1	2				4	5											8	3					T		11	12	13							

	ELLIS Marcus								6						9	10	11	12	13						17	18			Т	٦
2	LANGRIDGE Chris	1	2	3	4	5					7	8									14	15	16					19 2	20 2	21
2	SERASINGHE Sawan									3										6							8			٦
	CHAU Matthew						1	2					4	5										7	П					٦

### NOTES

Match points will only be recorded as such, and not also as game points.

#### LEGEND





# Badminton Mixed Team Event Group Play Stage



#### Results

BIRCH Chloe (ENG) - CHEN Hsuan-Yu Wendy (AUS) 21-15, 21-15

Women's Single Match Number: XT122

Wollien's Single	Watch Num													
Name	CGA Code Seed	Match	Game 1	Game 2	Game 3									
BIRCH Chloe	ENG	2	21	21										
CHEN Hsuan-Yu Wendy	AUS	0	15	15										
	Duration* (minutes)	38	19	18										
	Longest rally (seconds)	64	64	30										
	Longest rally (strokes)	29	29	23										
	Average rally (seconds)	10	12	9										
	Average rally (strokes)	6	7	6										
	Shuttles used	14	8	6										

Umpire: de ALWIS EDIRISINGHE Lakpriya(SRI)

Service Judge:ZUO Justin(NZL)

	ı	BIRCH Chlo	e	CHEN Hsuan-Yu Wendy								
	Game 1	Game 2	Game 3	Game 1	Game 2	Game 3						
Total points played	36	36		36	36							
Total points won	21	21		15	15							
Most consecutive points	3	3		2	2							
Match Points		2										
Game Points	1											
Points scored without service	9	10		8	10							
Points scored with service	12	11		7	5							
Biggest lead	6	6		1								
Biggest come back to win the game	1											
Service faults												
Penalties. Yellow / Red / Black Card (Score)												
Successful / Unsuccessful challenges	0/0	0/0		0/1	0/0							

1	BIRCH Chloe	1		2	3			Π	4	5	6	7	T	8			9	П	10	11	12	13			14	11	5 16	3		Г	1	7 1	8	Τ	19	9 20	21
'	CHEN Hsuan-Yu Wendy		1			2	3	4					5		6	7		8					9	10				11	1 12	13	3		1	4 1	5		
2	BIRCH Chloe	1	2		3	4	5	6		Г	7	8	9			10		11		12		13			П	1	4	Г	15	16	1	7 1	8	1	9 20	0	21
~	CHEN Hsuan-Yu Wendy			1					2	3			Т	4	5		6	П	7		Я		9	10	11	1	12	13	2	П	Т	Т	1	4		15	_

NOTES

Match points will only be recorded as such, and not also as game points.

LEGEND





# Badminton Mixed Team Event Group Play Stage



### Results

### SMITH L/WALKER S (ENG) - MAPASA S/SOMERVILLE G (AUS) 21-17, 21-19

Women's Double				Match N	umber: XT122
Name	CGA Code Seed	Match	Game 1	Game 2	Game 3
SMITH Lauren WALKER Sarah	ENG (3)	2	21	21	
MAPASA Setyana SOMERVILLE Gronya	AUS (5)	0	17	19	
	Duration* (minutes)	41	18	22	
	Longest rally (seconds)	37	28	37	
	Longest rally (strokes)	37	28	37	
	Average rally (seconds)	9	9	10	
	Average rally (strokes)	9	8	10	
	Shuttles used	9	6	3	

Umpire: WONG David(MAS)

#### Service Judge:GUBB Trish(NZL)

	_	MITH Laure			APASA Setya IERVILLE G	
	Game 1	Game 2	Game 3	Game 1	Game 2	Game 3
Total points played	38	40		38	40	
Total points won	21	21		17	19	
Most consecutive points	8	2		7	2	
Match Points		2				
Game Points	1					
Points scored without service	9	13		8	13	
Points scored with service	12	8		9	6	
Biggest lead	4	3		6	3	
Biggest come back to win the game	6	3				
Service faults		1			1	
Penalties. Yellow / Red / Black Card (Score)						
Successful / Unsuccessful challenges	1/0	0/0		0/1	0/0	

	SMITH Lauren	1		Т	3	4						7										9	10	0 1	1	Т			1	13	14	15	16	17	18	19	20/2	21
1	WALKER Sarah	П	2	2				5	6											8							1	2	Ι									
'	MAPASA Setyana	П		2						4	5										14	1	Г					1	7									
	SOMERVILLE Gronya	П	1				3						6	7	8	9	10		13						1:	5 1	6		Ι									

	SMITH Lauren	1	2			7	1	Т				7					1	0					T.	12				1516					20	
2	WALKER Sarah				3			5	6					8	9	П		Т		11			П		1	3 1	4			17	18 1	19		21
-	MAPASA Setyana					2				4	5					7	8				11	12	13				16	3				18		П
	SOMERVILLE Gronva			1			3		Т		П		6					9	110	)				14	15	Т	Т		17				1:	9

### NOTES

Match points will only be recorded as such, and not also as game points.

#### LEGEND





# Badminton Mixed Team Event Group Play Stage



### Results

### Competition

Group	C
Match No	XT123
Time	19:01~22:31
Court	3

### **Competition Summary**

		Score	
	South Africa	3 - 2	Uganda
XD	VIJAYANATH Prakash	beat	KASIRYE Brian
	BUTLER-EMMETT Michelle	<b>2 - 0</b> 21:16 21:15	NAKIYEMBA Aisha
MS	von BODENSTEIN Bongani	lost <b>0 - 2</b> 13:21 11:21	EKIRING Edwin
WS	SCHOLTZ Johanita	lost <b>0 - 2</b> 13:21 20:22	BANGI Shamim
MD	VIJAYANATH Prakash	beat	EKIRING Edwin
	COETZER Cameron	<b>2 - 0</b> 21:16 21:16	KASIRYE Brian
WD	BUTLER-EMMETT Michelle	beat	NAKIYEMBA Aisha
	de VILLIERS Elsie	<b>2 - 0</b> 21:10 21:10	BANGI Shamim

LEG	END									
MD	Men's Doubles	MS	Men's Singles	WD	Women's Doubles	ws	Women's Singles	XD	Mixed Doubles	
XT	Mixed Team									





# Badminton Mixed Team Event Group Play Stage



### Results

### VIJAYANATH P/BUTLER-EMMETT M (RSA) - KASIRYE B/NAKIYEMBA A (UGA) 21-16, 21-15

Mixed Double				Match N	umber: XT123
Name	CGA Code Seed	Match	Game 1	Game 2	Game 3
VIJAYANATH Prakash BUTLER-EMMETT Michelle	RSA (9)	2	21	21	
KASIRYE Brian NAKIYEMBA Aisha	UGA (14)	0	16	15	
	Duration* (minutes)	22	11	11	
	Longest rally (seconds)	23	23	12	
	Longest rally (strokes)	24	24	13	
	Average rally (seconds)	7	8	7	
	Average rally (strokes)	5	6	5	
	Shuttles used	4	1	3	

Umpire: SPEIGHT Gail(AUS)

#### Service Judge:KGABOETSILE Emmanuel(BOT)

		YANATH Pra R-EMMETT I			ASIRYE Bria KIYEMBA Ai	
	Game 1	Game 2	Game 3	Game 1	Game 2	Game 3
Total points played	37	36		37	36	
Total points won	21	21		16	15	
Most consecutive points	4	6		5	2	
Match Points		1				
Game Points	1					
Points scored without service	10	8		10	8	
Points scored with service	11	13		6	7	
Biggest lead	8	8		1	3	
Biggest come back to win the game	1	3				
Service faults						
Penalties. Yellow / Red / Black Card (Score)						
Successful / Unsuccessful challenges	0/0	0/0		0/0	0/0	

	VIJAYANATH Prakash		1	2					5						9						12	13	14	15	16									181	19		
1	BUTLER-EMMETT Michelle					3	4				6	7	8					10	11													17				2	021
'	KASIRYE Brian	1						3						5						8													15				П
	NAKIYEMBA Aisha				2					4						6	7									9	10	11	12	13	14				1	6	П
		_						_		_			•									_	_	•													
	VIJAYANATH Prakash			1	2		П					П	Π				10	11	12	13	14						16					18				Т	
2	BUTLER-EMMETT Michelle								3	4	5	6	7	8	9									15						17		П		1	192	02	1
-	KASIRYE Brian	1	2													6									9	10					13						
																																	14				

NOTES

Match points will only be recorded as such, and not also as game points.

LEGEND





# Badminton Mixed Team Event Group Play Stage



### Results

von BODENSTEIN Bongani (RSA) - **EKIRING Edwin (UGA)**13-21, 11-21

Men's Single				Match N	umber: XT123
Name	CGA Code Seed	Match	Game 1	Game 2	Game 3
von BODENSTEIN Bongani	RSA	0	13	11	
EKIRING Edwin	UGA	2	21	21	
	Duration* (minutes)	29	14	14	
	Longest rally (seconds)	32	32	23	
	Longest rally (strokes)	28	28	20	
	Average rally (seconds)	11	11	11	
	Average rally (strokes)	7	8	7	
	Shuttles used	7	3	4	

Umpire: HOARE Kelly(AUS)

**Service Judge:**ROBERTSON Kamasha(TTO)

	von BO	DENSTEIN I	Bongani	E	KIRING Edw	vin
	Game 1	Game 2	Game 3	Game 1	Game 2	Game 3
Total points played	34	32		34	32	
Total points won	13	11		21	21	
Most consecutive points	2	5		4	7	
Match Points					1	
Game Points				1		
Points scored without service	7	6		7	6	
Points scored with service	6	5		14	15	
Biggest lead	1	3		8	10	
Biggest come back to win the game				1	3	
Service faults						
Penalties. Yellow / Red / Black Card (Score)						
Successful / Unsuccessful challenges	0/0	0/0		0/0	0/0	

1	von BODENSTEIN Bongani				Т		1	2	13	3		4	5	16	5		T.	7				Γ		1	8	9	10				11				1.	2	1	3		
'	EKIRING Edwin	1	2	2 ;	3	4			Τ		5				16	3	7		8	9	10	11	12	2				13	14	15		16	17	18	3	1	9	2	0 2	21
2	von BODENSTEIN Bongani	1	Т	72	2			3	Τ	Т		Π	4	T 5	5 6	3 7	7   8	8	9			10		Т	Т				11	Г				Г	Т	Τ	Τ	٦		

NOTES

Match points will only be recorded as such, and not also as game points.

LEGEND





# Badminton Mixed Team Event Group Play Stage



### Results

SCHOLTZ Johanita (RSA) - BANGI Shamim (UGA) 13-21, 20-22

Women's Single				Match N	umber: XT123
Name	CGA Code Seed	Match	Game 1	Game 2	Game 3
SCHOLTZ Johanita	RSA	0	13	20	
BANGI Shamim	UGA	2	21	22	

SCHOLTZ Johanita	RSA	0	13	20	
BANGI Shamim	UGA	2	21	22	
	Duration* (minutes)	30	13	17	
	Longest rally (seconds)	35	32	35	
	Longest rally (strokes)	36	23	36	
	Average rally (seconds)	11	11	11	
	Average rally (strokes)	7	6	8	
	Shuttles used	3	1	2	

Umpire: MUKHERJEE Bikash(NZL)

Service Judge:SPEIGHT Gail(AUS)

	sc	HOLTZ Joha	nita	В	ANGI Shami	im
	Game 1	Game 2	Game 3	Game 1	Game 2	Game 3
Total points played	34	42		34	42	
Total points won	13	20		21	22	
Most consecutive points	1	3		4	4	
Match Points					5	
Game Points				2		
Points scored without service	11	11		11	11	
Points scored with service	2	9		10	11	
Biggest lead	2	1		8	9	
Biggest come back to win the game				2	1	
Service faults						
Penalties. Yellow / Red / Black Card (Score)						
Successful / Unsuccessful challenges	0/0	0/0		0/0	0/0	

1 SCHOLTZ Johanita BANGI Shamim	1 2 3 4 5 6 7 8 9 101112 1314 1516 17 18 1920 21
2 SCHOLTZ Johanita BANGI Shamim	1   2       3   4   5   6   7     8       9

Match points will only be recorded as such, and not also as game points.

#### LEGEND





# Badminton Mixed Team Event Group Play Stage



### Results

### VIJAYANATH P/COETZER C (RSA) - EKIRING E/KASIRYE B (UGA) 21-16, 21-16

Men's Double				Match N	umber: XT123
Name	CGA Code Seed	Match	Game 1	Game 2	Game 3
VIJAYANATH Prakash COETZER Cameron	RSA (9)	2	21	21	
EKIRING Edwin KASIRYE Brian	UGA (14)	0	16	16	
	Duration* (minutes)	23	11	10	
	Longest rally (seconds)	18	18	16	
	Longest rally (strokes)	19	19	17	
	Average rally (seconds)	6	6	6	
	Average rally (strokes)	5	5	5	
	Shuttles used	6	2	4	

Umpire: KGABOETSILE Emmanuel(BOT)

Service Judge:HOARE Kelly(AUS)

	1	YANATH Pra		_	KIRING Edw ASIRYE Bria	
	Game 1	Game 2	Game 3	Game 1	Game 2	Game 3
Total points played	37	37		37	37	
Total points won	21	21		16	16	
Most consecutive points	4	6		3	3	
Match Points		5				
Game Points	1					
Points scored without service	11	9		10	9	
Points scored with service	10	12		6	7	
Biggest lead	7	10				
Biggest come back to win the game						
Service faults	1					
Penalties. Yellow / Red / Black Card (Score)						
Successful / Unsuccessful challenges	0/0	0/0		0/0	0/0	

l	VIJAYANATH Prakash	1	2	: [				4	5				7	8	9	10	0 1	1					$\Box$	$\Box$		13	14	115					17				19	9 20	21
1	COETZER Cameron			T		3					6							Т	Т			12	2	Τ							16				18	8		T	
' '	EKIRING Edwin			1	1					3								5	6	7	8		П	Τ					12	13	П			15	5	T		T	
	KASIRYE Brian			Т			2					4											9	10	11							14			Т	16	3		
		_	_											•																	_			_					
	VIJAYANATH Prakash	1	2		3 4	4	5				_		7	8	9	10	0 1	1 1	2 1	3	Т	Γ	15	<u> </u>	<u> </u>	Π		T		18				20	0	T	T	T	
l	VIJAYANATH Prakash COETZER Cameron	1	2	:   3	3 /	4	5	4			6		7	8	9	10	0 1	11	2 1	3	14	ı	18	5	16	17				18		19		20	0	F	F	F	21
2		1	2	2 3	3 /	4	5	1	2	3	6		7	8	9	10	0 1	11	21	<b>3</b>	14	1	1	7	16	17				18	11			20		3 14	115	516	

NOTES

Match points will only be recorded as such, and not also as game points.

LEGEND





# Badminton Mixed Team Event Group Play Stage



### Results

### BUTLER-EMMETT M/de VILLIERS E (RSA) - NAKIYEMBA A/BANGI S (UGA) 21-10, 21-10

Women's Double					Match N	umber: XT123
Name	CGA Code	Seed	Match	Game 1	Game 2	Game 3
BUTLER-EMMETT Michelle de VILLIERS Elsie	RSA	(9)	2	21	21	
NAKIYEMBA Aisha BANGI Shamim	UGA	(14)	0	10	10	
	Duration* (m	inutes)	20	9	10	
	Longest rally (se	conds)	26	20	26	
	Longest rally (s	trokes)	33	24	33	
	Average rally (se	conds)	6	6	7	
	Average rally (s	trokes)	5	5	5	
	Shuttle	s used	3	1	2	

Umpire: ROBERTSON Kamasha(TTO)

#### Service Judge:MUKHERJEE Bikash(NZL)

		R-EMMETT I VILLIERS E			KIYEMBA Ai ANGI Shami	
	Game 1	Game 2	Game 3	Game 1	Game 2	Game 3
Total points played	31	31		31	31	
Total points won	21	21		10	10	
Most consecutive points	4	4		1	1	
Match Points		3				
Game Points	1					
Points scored without service	7	8		7	8	
Points scored with service	14	13		3	2	
Biggest lead	11	12				
Biggest come back to win the game						
Service faults						
Penalties. Yellow / Red / Black Card (Score)						
Successful / Unsuccessful challenges	0/0	0/0		0/0	0/0	

	BUTLER-EMMETT Michelle	1	2	3	4						7	8	9	10	0 1	1							15					18	8 19	9		
1	de VILLIERS Elsie							5	6						Т			12	2 13	14	4				16	17	7				20	21
'	NAKIYEMBA Aisha					1	2								Т	4	5							8						10	)	
	BANGI Shamim						T			3		Т	Г		Т			Г			6	7					9	Г			Т	П
	•	•	•	•	•	•		•	-	•		•	•	•				•	•	•	•				•	•		•			•	
	BUTLER-EMMETT Michelle	1	2	3	4	5	Τ	Т	Τ	Τ	7	Т	Τ	Τ	Т	Τ	11	12	2 13	14	15				17	118	19	9	Т	Τ	Т	21
2	BUTLER-EMMETT Michelle de VILLIERS Elsie	1	2	3	4	5	H	6		F	7	F	8	9	10	0	11	12	2 1 3	14	15		16		17	18	3 19		20	0		21
2		1	2	3	4	5		6	2	3	7	F	8	9	10	5		12	213	14	15		16	7	17	18	3 19	9	20	<b>0</b>	10	21

NOTES

Match points will only be recorded as such, and not also as game points.

LEGEND





# Badminton Mixed Team Event Group Play Stage



### **Results**

### Competition

Group	D
Match No	XT105
Time	14:01~17:31
Court	3

### **Competition Summary**

		Score	
	Malaysia	5 - 0	Ghana
MD	GOH V Shem	beat	AYITTEY Abraham
	TAN Wee Kiong	<b>2 - 0</b> 21:8 21:11	BAAH Michael Opoku
WS	CHEAH Soniia	beat <b>2 - 0</b> 21:3 21:5	AMASAH Stella Koteikai
MS	LEE Chong Wei	beat <b>2 - 0</b> 21:2 21:7	SAM Daniel
WD	HOO Vivian	beat	ATIPAKA Grace
	CHOW Mei Kuan	<b>2 - 0</b> 21:2 21:3	MIGBODZI Eyram
XD	GOH Liu Ying	beat	MENSAH Gifty
	CHAN Peng Soon	<b>2 - 0</b> 21:7 21:6	DONKOR Emmanuel

LEG	END									
MD	Men's Doubles	MS	Men's Singles	WD	Women's Doubles	ws	Women's Singles	XD	Mixed Doubles	
XT	Mixed Team									





### Badminton Mixed Team Event Group Play Stage



### Results

### GOH VS/TAN WK (MAS) - AYITTEY/BAAH (GHA) 21-8, 21-11

Men's Double				Match N	umber: XT105
Name	CGA Code Seed	Match	Game 1	Game 2	Game 3
GOH V Shem TAN Wee Kiong	MAS (2)	2	21	21	
AYITTEY Abraham BAAH Michael Opoku	GHA (16)	0	8	11	
	Duration* (minutes)	21	10	10	
	Longest rally (seconds)	32	32	26	
	Longest rally (strokes)	27	27	22	
	Average rally (seconds)	10	11	10	
	Average rally (strokes)	7	8	6	
	Shuttles used	6	4	2	

Umpire: HOARE Kelly(AUS)

#### Service Judge:MUKHERJEE Bikash(NZL)

		GOH V Shen AN Wee Kio			ITTEY Abrah H Michael O	
	Game 1	Game 2	Game 3	Game 1	Game 2	Game 3
Total points played	29	32		29	32	
Total points won	21	21		8	11	
Most consecutive points	6	7		2	1	
Match Points		2				
Game Points	2					
Points scored without service	5	8		5	8	
Points scored with service	16	13		3	3	
Biggest lead	13	10			2	
Biggest come back to win the game		2				
Service faults						
Penalties. Yellow / Red / Black Card (Score)						
Successful / Unsuccessful challenges	0/0	0/0		0/0	0/0	

	GOH V Shem						Τ					8	9	10	11						131	4							21
1	TAN Wee Kiong	1	2	3	4	5	1	3	7								12						15	5 16	17	18	19 2	0	
'	AYITTEY Abraham						Ι									3						7	Ì						
	BAAH Michael Opoku									1	2							4	5	6								8	

	GOH V Shem			1	2							Г						11	121	3 14			1	6		Π	18	19	20	Т	П
2	TAN Wee Kiong							3	4	5	6	7	8	9	10							15		Т	17	7			П	2	21
-	AYITTEY Abraham					3	4														7			6	)				Π.	11	T
	BAAH Michael Opoku	1	2													5	6						8			1(	)	П			٦

### NOTES

Match points will only be recorded as such, and not also as game points.

#### LEGEND









### Results

CHEAH Soniia (MAS) - AMASAH Stella Koteikai (GHA) 21-3, 21-5

Women's Single				Match N	umber: XT105
Name	CGA Code Seed	Match	Game 1	Game 2	Game 3
CHEAH Soniia	MAS	2	21	21	
AMASAH Stella Koteikai	GHA	0	3	5	
	Duration* (minutes)	20	8	10	
	Longest rally (seconds)	146	146	27	
	Longest rally (strokes)	16	13	16	
	Average rally (seconds)	13	15	11	
	Average rally (strokes)	5	5	5	
	Shuttles used	4	2	2	

Umpire: KGABOETSILE Emmanuel(BOT)

Service Judge: ROBERTSON Kamasha (TTO)

	C	HEAH Soni	ia	AMAS	SAH Stella K	oteikai
	Game 1	Game 2	Game 3	Game 1	Game 2	Game 3
Total points played	24	26		24	26	
Total points won	21	21		3	5	
Most consecutive points	11	9			1	
Match Points		2				
Game Points	1					
Points scored without service	3	4		3	4	
Points scored with service	18	17			1	
Biggest lead	18	16		1		
Biggest come back to win the game	1					
Service faults						
Penalties. Yellow / Red / Black Card (Score)						
Successful / Unsuccessful challenges	0/0	0/0		0/0	0/0	

1	CHEAH Soniia		1	2		3	4	5	6	7	8	9	10	11	12	13	14		15	16	17	18	19	20	0 21	4	
'	AMASAH Stella Koteikai	1			2													3							Т	1	
	•	•	•	•	•	•	•		•		•	•	_			•						•	•	•		-	
2	CHEAH Soniia	1	2	3	4	5	6		7			8	9	10	11	12	13	14	15	16	17		18	19	9 20	1	21
2	CHEAH Soniia AMASAH Stella Koteikai	1	2	3	4	5	6	1	7	2	3	8	9	10	11	12	13	14	15	16	17	4	18	19	9 20	5	2

NOTES

Match points will only be recorded as such, and not also as game points.

LEGEND





### Badminton Mixed Team Event Group Play Stage



### Results

LEE Chong Wei (MAS) - SAM Daniel (GHA) 21-2, 21-7

Men's Single				Match N	umber: XT105
Name	CGA Code Seed	Match	Game 1	Game 2	Game 3
LEE Chong Wei	MAS	2	21	21	
SAM Daniel	GHA	0	2	7	
	Duration* (minutes)	23	10	12	
	Longest rally (seconds)	24	23	24	
	Longest rally (strokes)	19	18	19	
	Average rally (seconds)	10	10	10	
	Average rally (strokes)	6	7	6	
	Shuttles used	6	3	3	

Umpire: SPEIGHT Gail(AUS)

Service Judge:HOARE Kelly(AUS)

	Li	EE Chong W	/ei		SAM Daniel			
	Game 1	Game 2	Game 3	Game 1	Game 2	Game 3		
Total points played	23	28		23	28			
Total points won	21	21		2	7			
Most consecutive points	12	10			3			
Match Points		1						
Game Points	1							
Points scored without service	2	4		2	4			
Points scored with service	19	17			3			
Biggest lead	19	14			4			
Biggest come back to win the game		4						
Service faults								
Penalties. Yellow / Red / Black Card (Score)								
Successful / Unsuccessful challenges	0/0	0/0		0/0	0/0			

1	LEE Chong Wei	1		2		3	4	5	6	7	8		9	10	11	12	13	14	15 1	617	18	19	20	21				
'	SAM Daniel		Т		1				П			2																
			_	_	_	_	_	_	-	-	_	-	_	_		-	_	_	_		-	-	_	-				
	LEE Ober Wei		_						_			_	_	_	_		40		4.0	144				40		-140		100
2	LEE Chong Wei		Ī	1					2	3	4	5	6	7	8	9	10	11	12	13	3 14	-	15	16	17	18	19	20

NOTES

Match points will only be recorded as such, and not also as game points.

LEGEND





# Badminton Mixed Team Event Group Play Stage



### Results

HOO V/CHOW MK (MAS) - ATIPAKA/MIGBODZI (GHA) 21-2, 21-3

Women's Double				Match N	umber: XT105
Name	CGA Code Seed	Match	Game 1	Game 2	Game 3
HOO Vivian CHOW Mei Kuan	MAS (2)	2	21	21	
ATIPAKA Grace MIGBODZI Eyram	GHA (16)	0	2	3	
	Duration* (minutes)	18	8	9	
	Longest rally (seconds)	46	25	46	
	Longest rally (strokes)	38	22	38	
	Average rally (seconds)	13	11	15	
	Average rally (strokes)	9	7	11	
	Shuttles used	2	1	1	

Umpire: MUKHERJEE Bikash(NZL)

#### Service Judge:KGABOETSILE Emmanuel(BOT)

		HOO Vivian IOW Mei Ku		1	TIPAKA Grad GBODZI Eyr	
	Game 1	Game 2	Game 3	Game 1	Game 2	Game 3
Total points played	23	24		23	24	
Total points won	21	21		2	3	
Most consecutive points	17	9		1		
Match Points		1				
Game Points	1					
Points scored without service	1	3		1	3	
Points scored with service	20	18		1		
Biggest lead	19	18				
Biggest come back to win the game						
Service faults						
Penalties. Yellow / Red / Black Card (Score)						
Successful / Unsuccessful challenges	0/0	0/0		0/0	0/0	

	HOO Vivian	1	2	3	4	5	6	7	8	9	10	11	12	13	14	15	16	17	18					
1	CHOW Mei Kuan																				Г	19	20	21
'	ATIPAKA Grace																							
	MIGBODZI Eyram																			1	2			
		•	•	_	•	_						_												
	HOO Vivian	1	2													13	14	15	16	-	Г	Π	_	
2	HOO Vivian CHOW Mei Kuan	1	2		3	4	5	6	7	8	9	10	11	12		13	14	15	16		17	18	19	20
2		1	2		3	4	5	6	7	8	9	10	11	12		13	14	15	16		17	18	19	20

### NOTES

Match points will only be recorded as such, and not also as game points.

#### LEGEND





# Badminton Mixed Team Event Group Play Stage



### Results

GOH LY/CHAN PS (MAS) - MENSAH/DONKOR (GHA) 21-7, 21-6

Mixed Double				Match N	umber: XT105
Name	CGA Code Seed	Match	Game 1	Game 2	Game 3
GOH Liu Ying CHAN Peng Soon	MAS (2)	2	21	21	
MENSAH Gifty DONKOR Emmanuel	GHA (16)	0	7	6	
	Duration* (minutes)	21	10	10	
	Longest rally (seconds)	43	43	24	
	Longest rally (strokes)	47	47	22	
	Average rally (seconds)	8	9	8	
	Average rally (strokes)	6	7	6	
	Shuttles used	6	3	3	

Umpire: ROBERTSON Kamasha(TTO)

Service Judge:SPEIGHT Gail(AUS)

		OH Liu Yin			MENSAH Gift NKOR Emma	
	Game 1	Game 2	Game 3	Game 1	Game 2	Game 3
Total points played	28	27		28	27	
Total points won	21	21		7	6	
Most consecutive points	4	5			1	
Match Points		1				
Game Points	1					
Points scored without service	7	5		7	5	
Points scored with service	14	16			1	
Biggest lead	14	15				
Biggest come back to win the game						
Service faults						
Penalties. Yellow / Red / Black Card (Score)						
Successful / Unsuccessful challenges	0/0	0/0		0/0	0/0	

	GOH Liu Ying	1	2	3	4					6	7	8	9	10				12	13					16	17					
1	CHAN Peng Soon				Г		1	5								11				1	14	15					18	19	20	21
ļ '	MENSAH Gifty		Г		Т	T	T		2								4				T		6							
	DONKOR Emmanuel					1	1	T							3					5	T					7				
1				1																										
		_	_	_			•	-1		_			_	_	_	_		_		-		_			_		_	_	_	ш
	GOH Liu Ying	1	2	3	4		5				 					12	1	 		14	15	16	17	18	'		 			
	GOH Liu Ying	1	2	3	4		5	4	6	7	8	9	10	11		12		13		_	15	16	17	18			19	20	21	]
2		1	2	3	4		5		6	7	8	9	10	11	2	12		13		_	15	16	17	18			19	20	21	]

NOTES

Match points will only be recorded as such, and not also as game points.

LEGEND





### Badminton Mixed Team Event Group Play Stage



### Results

### Competition

Group	D
Match No	XT108
Time	14:01~17:31
Court	4

### **Competition Summary**

		Score	
	Canada	5 - 0	Seychelles
MS	HO-SHUE Jason	beat <b>2 - 0</b> 21:7 21:6	GHISLAIN Kervin
WS	LI Michelle	beat <b>2 - 0</b> 21:3 21:5	CAMILLE Allisen
MD	YANG Brian LINDEMAN Ty	beat <b>2 - 0</b>	GHISLAIN Kervin MALCOUZANE Steve
	,	21:18 21:9	
WD	TAM Brittney	beat	CAMILLE Allisen
	HONDERICH Rachel	W/O	AH WAN Juliette
XD	YAKURA Nyi	beat	AH WAN Juliette
	TSAI Kristen	W/O	MALCOUZANE Steve

LEC	GEND										
MD	Men's Doubles	MS	Men's Singles	W/O	Walkover	V	۷D	Women's Doubles	ws	Women's Singles	
XD	Mixed Doubles	XT	Mixed Team								





# Badminton Mixed Team Event Group Play Stage



### Results

**HO-SHUE Jason (CAN)** - GHISLAIN Kervin (SEY) **21-7**, **21-6** 

Men's Single				Match N	umber: XT108
Name	CGA Code Seed	Match	Game 1	Game 2	Game 3
HO-SHUE Jason	CAN	2	21	21	
GHISLAIN Kervin	SEY	0	7	6	
	Duration* (minutes)	17	8	9	
	Longest rally (seconds)	19	19	19	
	Longest rally (strokes)	12	12	10	
	Average rally (seconds)	8	8	9	
	Average rally (strokes)	4	4	5	
	Shuttles used	6	3	3	

Umpire: BHATT Jiten(AUS)

Service Judge:SAIRALLY Yassan(MRI)

	н	D-SHUE Jas	on	Gl	HISLAIN Ker	vin
	Game 1	Game 2	Game 3	Game 1	Game 2	Game 3
Total points played	28	27		28	27	
Total points won	21	21		7	6	
Most consecutive points	12	5		2	1	
Match Points		1				
Game Points	1					
Points scored without service	5	5		4	5	
Points scored with service	16	16		3	1	
Biggest lead	15	15				
Biggest come back to win the game						
Service faults						
Penalties. Yellow / Red / Black Card (Score)						
Successful / Unsuccessful challenges	0/0	0/0		0/0	0/0	

1	HO-SHUE Jason	1		2	3	4	- 5	П		6	7	8	9	10	11	12	13	14	15	16	17	18			Γ	19	9	2	0 21
'	GHISLAIN Kervin		1		П			2	2 3								П		П				4	5	6		7	7	
	•																												
2	HO-SHUE Jason	1	2	3	4	Τ	Т	5	6	7	8	9	10		11	12		13	14	Ţ	15	16	17	18		19	92	02	1

NOTES

Match points will only be recorded as such, and not also as game points.

LEGEND



### Badminton Mixed Team Event Group Play Stage



### Results

LI Michelle (CAN) - CAMILLE Allisen (SEY) 21-3, 21-5

Women's Single				Match N	umber: XT108
Name	CGA Code Seed	Match	Game 1	Game 2	Game 3
LI Michelle	CAN	2	21	21	
CAMILLE Allisen	SEY	0	3	5	
	Duration* (minutes)	19	9	9	
	Longest rally (seconds)	21	20	21	
	Longest rally (strokes)	17	13	17	
	Average rally (seconds)	9	10	9	
	Average rally (strokes)	5	5	5	
	Shuttles used	4	2	2	

Umpire: TURNER David(AUS)

Service Judge:MARTIN Kelvin(BAR)

		LI Michelle		C	AMILLE Allis	en
	Game 1	Game 2	Game 3	Game 1	Game 2	Game 3
Total points played	24	26		24	26	
Total points won	21	21		3	5	
Most consecutive points	11	7				
Match Points		1				
Game Points	1					
Points scored without service	3	5		2	5	
Points scored with service	18	16		1		
Biggest lead	18	16		1		
Biggest come back to win the game	1					
Service faults						
Penalties. Yellow / Red / Black Card (Score)						
Successful / Unsuccessful challenges	0/0	0/0		0/0	0/0	

1	LI Michelle	l	1	2	1	3	4	5	6	7	8	9		10	11	12	13	14	15	16	17	18	19	20	21	
'	CAMILLE Allisen	1			2								3													
2	LI Michelle	1	2		3		4	5	6	7	8	9	10	11		12		13		14	15	16	17	18	19	20 21

NOTES

Match points will only be recorded as such, and not also as game points.

LEGEND





### Badminton Mixed Team Event Group Play Stage



### Results

### YANG B/LINDEMAN T (CAN) - GHISLAIN K/MALCOUZANE S (SEY) 21-18, 21-9

Men's Double				Match N	umber: XT108
Name	CGA Code Seed	Match	Game 1	Game 2	Game 3
YANG Brian LINDEMAN Ty	CAN (7)	2	21	21	
GHISLAIN Kervin MALCOUZANE Steve	SEY (24)	0	18	9	
	Duration* (minutes)	24	12	10	
	Longest rally (seconds)	41	31	41	
	Longest rally (strokes)	26	24	26	
	Average rally (seconds)	9	9	10	
	Average rally (strokes)	6	6	6	
	Shuttles used	5	3	2	

Umpire: SAIRALLY Yassan(MRI)

#### Service Judge:BHATT Jiten(AUS)

		YANG Brian INDEMAN T	•		HISLAIN Ker COUZANE S	
	Game 1	Game 2	Game 3	Game 1	Game 2	Game 3
Total points played	39	30		39	30	
Total points won	21	21		18	9	
Most consecutive points	3	5		2	1	
Match Points		1				
Game Points	3					
Points scored without service	13	8		12	8	
Points scored with service	8	13		6	1	
Biggest lead	4	12		1	1	
Biggest come back to win the game	1	1				
Service faults						
Penalties. Yellow / Red / Black Card (Score)						
Successful / Unsuccessful challenges	0/0	0/0		0/0	0/0	

	YANG Brian			2							6	7		П				9		Т				13							1	8			20			
1	LINDEMAN Ty	1					3	4	5							8				1	0 1	1 1:	2				14	15	16	17			19				2	1
'	GHISLAIN Kervin				2	3							5	6	7				1	0					12	13						15	5			17	18	
	MALCOUZANE Steve		1							4							8	9					1	1							14			16				]

	YANG Brian		1	2	3	4	. [	5	6					9				T	121	3 14	11:	16	17	1			19			П	
1 2	LINDEMAN Ty					Г	Τ	Т			7	8				10	11	T							18					20	21
-	GHISLAIN Kervin						T	T		2					4			T						6				8	9		
	MALCOUZANE Steve	1				Т	Т	Т					3					5			Т					7				П	

### NOTES

Match points will only be recorded as such, and not also as game points.

#### LEGEND





# Badminton Mixed Team Event Group Play Stage



### Results

### TAM B/HONDERICH R (CAN) - CAMILLE A/AH WAN J (SEY) 21-0, 21-0 Walkover

Women's Double				Match N	lumber: XT108
Name	CGA Code Seed	d Match	Game 1	Game 2	Game 3
TAM Brittney HONDERICH Rachel	CAN (7)	2	21	21	
CAMILLE Allisen AH WAN Juliette	SEY (24)	0	0	0	
	Duration* (minute	s)			
	Longest rally (second	s)			
	Longest rally (stroke	s)			
	Average rally (second	s)			
	Average rally (stroke	s)			
	Shuttles use	ed			

Umpire: MARTIN Kelvin(BAR) Service Judge: TURNER David(AUS)

		TAM Brittne			AMILLE Allis I WAN Julie	
	Game 1	Game 2	Game 3	Game 1	Game 2	Game 3
Total points played						
Total points won						
Most consecutive points						
Match Points						
Game Points						
Points scored without service						
Points scored with service						
Biggest lead						
Biggest come back to win the game						
Service faults						
Penalties. Yellow / Red / Black Card (Score)						
Successful / Unsuccessful challenges						

NOTES

Match points will only be recorded as such, and not also as game points.

LEGEND





# Badminton Mixed Team Event Group Play Stage



### Results

### YAKURA N/TSAI K (CAN) - AH WAN J/MALCOUZANE S (SEY) 21-0, 21-0 Walkover

Mixed Double					Match N	umber: XT108
Name	CGA Code Se	ed	Match	Game 1	Game 2	Game 3
YAKURA Nyl TSAI Kristen	CAN (7	')	2	21	21	
AH WAN Juliette MALCOUZANE Steve	SEY (24	4)	0	0	0	
	Duration* (minut	tes)				
	Longest rally (secon	nds)				
	Longest rally (strok	(es)				
	Average rally (secon	ıds)				
	Average rally (strok	(es)				
	Shuttles us	sed				

 Umpire:
 BHATT Jiten(AUS)

 Service Judge:
 SAIRALLY Yassan(MRI)

		YAKURA Ny TSAI Krister			H WAN Julie COUZANE S	
	Game 1	Game 2	Game 3	Game 1	Game 2	Game 3
Total points played						
Total points won						
Most consecutive points						
Match Points						
Game Points						
Points scored without service						
Points scored with service						
Biggest lead						
Biggest come back to win the game						
Service faults						
Penalties. Yellow / Red / Black Card (Score)						
Successful / Unsuccessful challenges						

NOTES

Match points will only be recorded as such, and not also as game points.

LEGEND





### Badminton Mixed Team Event Group Play Stage



### Results

### Competition

Group	D
Match No	XT113
Time	09:01~12:31
Court	4

### **Competition Summary**

		Score	
	Malaysia	5 - 0	Seychelles
MS	GOH Soon Huat	beat <b>2 - 0</b> 21:10 21:5	GHISLAIN Kervin
WS	CHEAH Soniia	beat <b>W/O</b>	AH WAN Juliette
MD	TAN Wee Kiong GOH V Shem	beat <b>2 - 0</b> 21:14 21:12	GHISLAIN Kervin MALCOUZANE Steve
WD	HOO Vivian CHOW Mei Kuan	beat <b>W/O</b>	AH WAN Juliette CAMILLE Allisen
XD	GOH Soon Huat LAI Shevon Jemie	beat <b>2 - 0</b> 21:8 21:4	MALCOUZANE Steve CAMILLE Allisen

LE	GEND										
M	Men's Doubles	MS	Men's Singles	W/O	Walkover	W	/D	Women's Doubles	ws	Women's Singles	
XE	Mixed Doubles	XT	Mixed Team								





# Badminton Mixed Team Event Group Play Stage



### Results

GOH Soon Huat (MAS) - GHISLAIN Kervin (SEY) 21-10, 21-5

Men's Single				Match N	umber: XT113
Name	CGA Code Seed	Match	Game 1	Game 2	Game 3
GOH Soon Huat	MAS	2	21	21	
GHISLAIN Kervin	SEY	0	10	5	
	Duration* (minutes)	18	8	8	
	Longest rally (seconds)	20	20	18	
	Longest rally (strokes)	17	15	17	
	Average rally (seconds)	8	9	8	
	Average rally (strokes)	5	5	6	
	Shuttles used	1	1	2	

Umpire: SOOKDEO Shaun(TTO)

Service Judge:BARVE Sudip(IND)

	G	OH Soon Hu	ıat	GI	HISLAIN Ker	vin
	Game 1	Game 2	Game 3	Game 1	Game 2	Game 3
Total points played	31	26		31	26	
Total points won	21	21		10	5	
Most consecutive points	5	9		2	1	
Match Points		1				
Game Points	1					
Points scored without service	8	4		8	4	
Points scored with service	13	17		2	1	
Biggest lead	11	16				
Biggest come back to win the game						
Service faults						
Penalties. Yellow / Red / Black Card (Score)						
Successful / Unsuccessful challenges	0/0	0/0		0/0	0/0	

1	GOH Soon Huat	1		2	3	4	1				5	6		7		8	9	10	11	12	13	1	14		15	16	17	1	18	В	119	9 2	0 21
1 '	GHISLAIN Kervin		1		П		2	: [ ;	3	4			5		6							7		8				9		10	ī	Т	П
2	GOH Soon Huat	1	2		3	4	5	1	6	7	8	9	10	11	12	Г		13	14	15	,	16	i	17	18	19	20	21	]				

NOTES

Match points will only be recorded as such, and not also as game points.

LEGEND



### Badminton Mixed Team Event Group Play Stage



### Results

CHEAH Soniia (MAS) - AH WAN Juliette (SEY) 21-0, 21-0 Walkover

Women's Single				Match N	umber: XT113
Name	CGA Code Seed	Match	Game 1	Game 2	Game 3
CHEAH Soniia	MAS	2	21	21	
AH WAN Juliette	SEY	0	0	0	
	Duration* (minutes)				
	Longest rally (seconds)				
	Longest rally (strokes)				
	Average rally (seconds)				
	Average rally (strokes)				
	Shuttles used				

Umpire: Service Judge:

	c	HEAH Soni	ia	Al	H WAN Julie	tte
	Game 1	Game 2	Game 3	Game 1	Game 2	Game 3
Total points played						
Total points won						
Most consecutive points						
Match Points						
Game Points						
Points scored without service						
Points scored with service						
Biggest lead						
Biggest come back to win the game						
Service faults						
Penalties. Yellow / Red / Black Card (Score)						
Successful / Unsuccessful challenges						

NOTES

Match points will only be recorded as such, and not also as game points.

LEGEND





# Badminton Mixed Team Event Group Play Stage



### Results

### TAN WK/GOH VS (MAS) - GHISLAIN K/MALCOUZANE S (SEY) 21-14, 21-12

Men's Double				Match N	umber: XT113
Name	CGA Code Seed	Match	Game 1	Game 2	Game 3
TAN Wee Kiong GOH V Shem	MAS (2)	2	21	21	
GHISLAIN Kervin MALCOUZANE Steve	SEY (24)	0	14	12	
	Duration* (minutes)	20	10	9	
	Longest rally (seconds)	29	21	29	
	Longest rally (strokes)	30	18	30	
	Average rally (seconds)	10	11	9	
	Average rally (strokes)	5	6	5	
	Shuttles used	4	3	1	

Umpire: UPADHYE Vrushali(IND)

Service Judge:TAYLOR Susan(AUS)

		AN Wee Kion GOH V Shen			HISLAIN Ker COUZANE S	
	Game 1	Game 2	Game 3	Game 1	Game 2	Game 3
Total points played	35	33		35	33	
Total points won	21	21		14	12	
Most consecutive points	11	8		5	2	
Match Points		4				
Game Points	2					
Points scored without service	7	7		6	7	
Points scored with service	14	14		8	5	
Biggest lead	12	14		2		
Biggest come back to win the game	2					
Service faults						
Penalties. Yellow / Red / Black Card (Score)						
Successful / Unsuccessful challenges	0/0	0/0		0/0	0/0	

	TAN Wee Kiong GOH V Shem	1				2	3	4		5	6	7	8	9	10	01	112	2 1	3 1	14	15	16		17					Ŧ		18			19	20	=	21
1	GHISLAIN Kervin	Ė							4	Ť	Ť	Ė	Ť	Ť	Ť	Ť		Ť		1					6	7	8	9	1	10 11	_				7	14	=
	MALCOUZANE Steve		1	2	3													L					5								$\equiv$	12	13		$\Box$	$\Box$	

	TAN Wee Kiong	1	2												12	13	Т			1	61	7 1	8						20		П	Т	П
,	GOH V Shem				3	4	5	6	7	8	9	10	11				1	141	15						19							2	21
4	GHISLAIN Kervin													2					-	4						7	8	9				П	
	MALCOUZANE Steve			1													3		T				5	6						10	11	12	

### NOTES

Match points will only be recorded as such, and not also as game points.

#### LEGEND





# Badminton Mixed Team Event Group Play Stage



### Results

### HOO V/CHOW MK (MAS) - AH WAN J/CAMILLE A (SEY) 21-0, 21-0 Walkover

Women's Double					Match N	umber: XT113
Name	CGA Code S	eed	Match	Game 1	Game 2	Game 3
HOO Vivian CHOW Mei Kuan	MAS (	(2)	2	21	21	
AH WAN Juliette CAMILLE Allisen	SEY (2	24)	0	0	0	
	Duration* (minu	utes)				
	Longest rally (seco	nds)				
	Longest rally (stro	kes)				
	Average rally (seco	nds)				
	Average rally (stro	kes)				
	Shuttles	used				

Umpire: Service Judge:

		HOO Vivian IOW Mei Ku		AH WAN Juliette CAMILLE Allisen						
	Game 1	Game 2	Game 3	Game 1	Game 2	Game 3				
Total points played										
Total points won										
Most consecutive points										
Match Points										
Game Points										
Points scored without service										
Points scored with service										
Biggest lead										
Biggest come back to win the game										
Service faults										
Penalties. Yellow / Red / Black Card (Score)										
Successful / Unsuccessful challenges										

NOTES

Match points will only be recorded as such, and not also as game points.

LEGEND





# Badminton Mixed Team Event Group Play Stage



### Results

GOH SH/LAI SJ (MAS) - MALCOUZANE S/CAMILLE A (SEY) 21-8, 21-4

Mixed Double				Match N	umber: XT113
Name	CGA Code Seed	Match	Game 1	Game 2	Game 3
GOH Soon Huat LAI Shevon Jemie	MAS (2)	2	21	21	
MALCOUZANE Steve CAMILLE Allisen	SEY (24)	0	8	4	
	Duration* (minutes)	20	10	9	
	Longest rally (seconds)	30	22	30	
	Longest rally (strokes)	24	21	24	
	Average rally (seconds)	10	10	10	
	Average rally (strokes)	6	7	6	
	Shuttles used	5	3	2	

Umpire: BARVE Sudip(IND) Service Judge: SOOKDEO Shaun(TTO)

	_	OH Soon Ηι Shevon Je		MALCOUZANE Steve CAMILLE Allisen							
	Game 1	Game 2	Game 3	Game 1	Game 2	Game 3					
Total points played	29	25		29	25						
Total points won	21	21		8	4						
Most consecutive points	4	12		1	2						
Match Points		1									
Game Points	1										
Points scored without service	7	2		6	2						
Points scored with service	14	19		2	2						
Biggest lead	13	17		1							
Biggest come back to win the game	1										
Service faults											
Penalties. Yellow / Red / Black Card (Score)											
Successful / Unsuccessful challenges	0/0	0/0		0/0	0/0						

	GOH Soon Huat					2	3	4								9	10	11	12	13							18	3		
4	LAI Shevon Jemie	1	Т		П						5	6	7	8								14	15	16	17				19	202
'	MALCOUZANE Steve		T	1	2										5				Г							7			П	
	CAMILLE Allisen		T		_				3	4	1		ı						t		6							8	П	
	O/ WILLE / WIISCH	I .		- 1	- 1				1 0	1 7	1			ı	l		1	1	1	1	1 4 1						ı	_	1 1	
	O/ WHELE / WHSCH			_						-		-	_	<u> </u>	_	_	_	-	_	_	احا			ш			_		ш	
	GOH Soon Huat		т Т	 	 	3	4	5	_	7	8	T	_	_	_	_	_	 	 									<u>اٽ</u> ا		
2		1		2	+	3	4	5	_		8				9	10	) 11	1 12	13	14	15	16	17	18	19	20	21	]		
2	GOH Soon Huat	1		2	1	3	4	5	_		8				9	10	) 11	112	13	14	15	16	17	18	19	20	21	]		

### NOTES

Match points will only be recorded as such, and not also as game points.

#### LEGEND





### Badminton Mixed Team Event Group Play Stage



### **Results**

### Competition

Group	D
Match No	XT116
Time	09:01~12:31
Court	3

### **Competition Summary**

		Score	
	Canada	5 - 0	Ghana
MS	YANG Brian	beat <b>2 - 0</b> 21:10 21:10	DONKOR Emmanuel
WS	TAM Brittney	beat <b>2 - 0</b> 21:7 21:7	ATIPAKA Grace
MD	HO-SHUE Jason LINDEMAN Ty	beat <b>2 - 0</b> 21:14 21:15	DONKOR Emmanuel SAM Daniel
WD	HONDERICH Rachel TSAI Kristen	beat <b>2 - 0</b> 21:10 21:8	AMASAH Stella Koteikai MENSAH Gifty
XD	YANG Brian LI Michelle	beat <b>2 - 0</b> 21:11 21:13	SAM Daniel MIGBODZI Eyram

LEG	END								
MD	Men's Doubles	MS	Men's Singles	WD	Women's Doubles	ws	Women's Singles	XD	Mixed Doubles
XT	Mixed Team								





# Badminton Mixed Team Event Group Play Stage



### Results

YANG Brian (CAN) - DONKOR Emmanuel (GHA) 21-10, 21-10

Men's Single				Match N	umber: XT116
Name	CGA Code Seed	Match	Game 1	Game 2	Game 3
YANG Brian	CAN	2	21	21	
DONKOR Emmanuel	GHA	0	10	10	
	Duration* (minutes)	25	12	12	
	Longest rally (seconds)	32	32	24	
	Longest rally (strokes)	26	26	19	
	Average rally (seconds)	12	12	12	
	Average rally (strokes)	7	7	7	
	Shuttles used	6	3	3	

Umpire: PILVEN Greg(AUS)

 $\textbf{Service Judge:} VAN\text{-}DER\text{-}MERWE \ Andre(RSA)$ 

		YANG Brian	1	DONKOR Emmanuel							
	Game 1	Game 2	Game 3	Game 1	Game 2	Game 3					
Total points played	31	31		31	31						
Total points won	21	21		10	10						
Most consecutive points	5	4		2	1						
Match Points		2									
Game Points	1										
Points scored without service	7	7		7	7						
Points scored with service	14	14		3	3						
Biggest lead	11	11		1	1						
Biggest come back to win the game	1	1									
Service faults											
Penalties. Yellow / Red / Black Card (Score)											
Successful / Unsuccessful challenges	0/0	0/0		0/0	0/0						

1	YANG Brian		1	2		3		4	5	6	3 7	1	- 1	8	9	10				11	1	1	21	13	14	15	5		1	16	17	18	3 1	92	02	<u>:</u> 1
'	DONKOR Emmanuel	1			2		3					4	4				5	6	7		8	Ι					9	1	0							
2	YANG Brian		1	2	3	4			5	6	3	Τ	- 1	7	8	9	10			11	1	1	21	13	14	15	5 10	6	1	17	18	19	2	0	2	:1
-	DONKOR Emmanuel	1					2	3			4		5		T			6	7		8	Т		П				6	)	П			Г	1	0	٦

NOTES

Match points will only be recorded as such, and not also as game points.

LEGEND





# Badminton Mixed Team Event Group Play Stage



### Results

TAM Brittney (CAN) - ATIPAKA Grace (GHA) 21-7, 21-7

Women's Single			Match Number:								
Name	CGA Code Seed	Match	Game 1	Game 2	Game 3						
TAM Brittney	CAN	2	21	21							
ATIPAKA Grace	GHA	0	7	7							
	Duration* (minutes)	18	8	9							
	Longest rally (seconds)	46	46	18							
	Longest rally (strokes)	22	22	11							
	Average rally (seconds)	11	12	11							
	Average rally (strokes)	5	5	5							

Shuttles used

Umpire: YUH-CHERNG Ting(SGP)

Service Judge:GUBB Trish(NZL)

	-	TAM Brittne	y	A	TIPAKA Gra	ce
	Game 1	Game 2	Game 3	Game 1	Game 2	Game 3
Total points played	28	28		28	28	
Total points won	21	21		7	7	
Most consecutive points	6	9		1	1	
Match Points		1				
Game Points	3					
Points scored without service	6	6		5	6	
Points scored with service	15	15		2	1	
Biggest lead	15	14				
Biggest come back to win the game						
Service faults						
Penalties. Yellow / Red / Black Card (Score)						
Successful / Unsuccessful challenges	0/0	0/0		0/0	0/0	

1	TAM Brittney	1	2	3	4	L,	5	6	7	8	9		10	11	12	13	14	15		_	7 1		Ţ	-	19	20		_ 2	
	ATIPAKA Grace			L		1						2							3	3	_	_	4	5			6	/	
2	TAM Brittney	1	2	3		4	5	6	7	8	9	10	11	12	13		14	1	15	Ī	1	16		17		18	19	20 2	12

NOTES

Match points will only be recorded as such, and not also as game points.

LEGEND





### Badminton Mixed Team Event Group Play Stage



### Results

### HO-SHUE J/LINDEMAN T (CAN) - DONKOR/SAM (GHA) 21-14, 21-15

Men's Double				Match N	umber: XT116
Name	CGA Code Seed	Match	Game 1	Game 2	Game 3
HO-SHUE Jason LINDEMAN Ty	CAN (7)	2	21	21	
DONKOR Emmanuel SAM Daniel	GHA (16)	0	14	15	
	Duration* (minutes)	21	10	11	
	Longest rally (seconds)	29	20	29	
	Longest rally (strokes)	25	20	25	
	Average rally (seconds)	8	9	8	
	Average rally (strokes)	5	5	6	
	Shuttles used	5	2	3	

Umpire: VAN-DER-MERWE Andre(RSA)

#### Service Judge:PILVEN Greg(AUS)

		D-SHUE Jas INDEMAN T		DON	NKOR Emma SAM Daniel	
	Game 1	Game 2	Game 3	Game 1	Game 2	Game 3
Total points played	35	36		35	36	
Total points won	21	21		14	15	
Most consecutive points	3	4		3	2	
Match Points		2				
Game Points	1					
Points scored without service	10	9		10	9	
Points scored with service	11	12		4	6	
Biggest lead	8	6		1	1	
Biggest come back to win the game	1	1				
Service faults						
Penalties. Yellow / Red / Black Card (Score)						
Successful / Unsuccessful challenges	0/0	0/0		0/0	0/0	

	HO-SHUE Jason					3	4	5	6							11				13	14	П		П					T.	17				20	0 21	1
1	LINDEMAN Ty		1	2							7	8	9	10	)			12								15	16				1	181	19		T	1
'	DONKOR Emmanuel				2										4				6									11	12				1	4		1
	SAM Daniel	1								3							5					7	8	9	10					-	13					
	,																													Ţ,						-
	HO-SHUE Jason	1	2									7					9		П		П	П	11	12	13				П	Π.	161	171	181	9 20	0	Г

	HO-SHUE Jason	1	2					Т	Т	Τ		7	7	Τ	Τ		9					1	1 1	2 13	3					16	17 1	192	20		1
2	LINDEMAN Ty					3	4	5	6	: [		Т	Т	T	1	3			10								14	15					Т	21	ij
	DONKOR Emmanuel			1	2		Ī						5	6	3			8							12	13							1	5	1
	SAM Daniel						Π			3	3 4			Т	Т	7				9	10	11							14						7

### NOTES

Match points will only be recorded as such, and not also as game points.

#### LEGEND





# Badminton Mixed Team Event Group Play Stage



### Results

### HONDERICH R/TSAI K (CAN) - AMASAH/MENSAH (GHA) 21-10, 21-8

Women's Double					Match N	umber: XT116
Name	CGA Code	Seed	Match	Game 1	Game 2	Game 3
HONDERICH Rachel TSAI Kristen	CAN	(7)	2	21	21	
AMASAH Stella Koteikai MENSAH Gifty	GHA	(16)	0	10	8	
	Duration* (m	inutes)	23	12	11	
	Longest rally (se	conds)	49	49	23	
	Longest rally (st	trokes)	30	30	24	
	Average rally (se	conds)	10	12	9	
	Average rally (st	trokes)	7	8	7	
	Shuttle	s used	4	2	2	

Umpire: GUBB Trish(NZL)

#### Service Judge:YUH-CHERNG Ting(SGP)

		IDERICH Ra TSAI Krister			SAH Stella K MENSAH Gif	
	Game 1	Game 2	Game 3	Game 1	Game 2	Game 3
Total points played	31	29		31	29	
Total points won	21	21		10	8	
Most consecutive points	4	4				
Match Points		1				
Game Points	1					
Points scored without service	10	8		10	8	
Points scored with service	11	13				
Biggest lead	11	13				
Biggest come back to win the game						
Service faults						
Penalties. Yellow / Red / Black Card (Score)						
Successful / Unsuccessful challenges	0/0	0/0		0/0	0/0	

	HONDERICH Rachel	1					4			6	7	8	9	10				12					15				17	18	19	20
1	TSAI Kristen			2	3			5	1							11				13	14				16				П	
'	AMASAH Stella Koteikai					2			4								6					8				10				
	MENSAH Gifty		1					3	T						5				7					9				П	П	П
	•										_																	_		
	HONDERICH Rachel	1	2	3				e	7	8				10	11	12	13	14			П		17	18		П		20	21	
_	TSAI Kristen					4	5					9								15	16					19			$\neg$	

	HONDERICH Rachei	1	2	3					6	7	8			10	111	12	13 1	14				17	18			- 12	20 21	4
2	TSAI Kristen					4	5						9						1	5 10	6				19			]
-	AMASAH Stella Koteikai				1							3						5	5					7				]
	MENSAH Gifty							2					4								6					8		]

### NOTES

Match points will only be recorded as such, and not also as game points.

#### LEGEND





# Badminton Mixed Team Event Group Play Stage



### Results

YANG B/LI M (CAN) - SAM/MIGBODZI (GHA) 21-11, 21-13

Mixed Double				Match N	umber: XT116
Name	CGA Code Seed	Match	Game 1	Game 2	Game 3
YANG Brian LI Michelle	CAN (7)	2	21	21	
SAM Daniel MIGBODZI Eyram	GHA (16)	0	11	13	
	Duration* (minutes)	20	9	10	
	Longest rally (seconds)	26	18	26	
	Longest rally (strokes)	26	13	26	
	Average rally (seconds)	9	9	10	
	Average rally (strokes)	5	5	5	
	Shuttles used	2	1	1	

Umpire: PILVEN Greg(AUS)

#### Service Judge: VAN-DER-MERWE Andre(RSA)

		YANG Brian LI Michelle		MI	SAM Daniel GBODZI Eyr	
	Game 1	Game 2	Game 3	Game 1	Game 2	Game 3
Total points played	32	34		32	34	
Total points won	21	21		11	13	
Most consecutive points	5	5		2	1	
Match Points		3				
Game Points	2					
Points scored without service	8	9		8	9	
Points scored with service	13	12		3	4	
Biggest lead	10	9		1		
Biggest come back to win the game	1					
Service faults						
Penalties. Yellow / Red / Black Card (Score)						
Successful / Unsuccessful challenges	0/0	0/0		0/0	0/0	

	YANG Brian		1	2						5	6	7						9	10	11	12	13	14	Ļ					18	19	20	Т	
1	LI Michelle					3	4							8											15	16	17	1				7	21
'	SAM Daniel	1						3	4						6	7	8											10				П	
	MIGBODZI Eyram				2								5											9							7	11	
								_				_	_				_			•	_	•		•	_						_		

	YANG Brian						5						8	9			П		1	11 1	2	Т		П	П			19	•			- 2	
2	LI Michelle	1	2	3	4					6	7						10		T	T		1	3 14	115	16	17	18			20			
-	SAM Daniel							2	3						5	6			T		9	)							11				
	MIGBODZI Evram					1						4						7	3 T								1	10			12	13	П

### NOTES

Match points will only be recorded as such, and not also as game points.

#### LEGEND





# Badminton Mixed Team Event Group Play Stage



### Results

### Competition

Group	D
Match No	XT121
Time	19:01~22:31
Court	2

### **Competition Summary**

		Score	
	Malaysia	4 - 1	Canada
XD	GOH Soon Huat	beat	YAKURA Nyl
	LAI Shevon Jemie	<b>2 - 0</b> 21:17 21:12	TSAI Kristen
MS	LEE Chong Wei	beat <b>2 - 0</b> 21:6 21:5	HO-SHUE Jason
WS	CHEAH Soniia	lost <b>1 - 2</b> 21:14 19:21 15:21	LI Michelle
MD	GOH V Shem	beat	HO-SHUE Jason
	TAN Wee Kiong	<b>2 - 0</b> 21:14 21:13	YAKURA Nyi
WD	HOO Vivian	beat	HONDERICH Rachel
	CHOW Mei Kuan	<b>2 - 0</b> 21:16 21:9	TSAI Kristen

LEG	END								
MD	Men's Doubles	MS	Men's Singles	WD	Women's Doubles	ws	Women's Singles	XD	Mixed Doubles
XT	Mixed Team								





# Badminton Mixed Team Event Group Play Stage



### Results

GOH SH/LAI SJ (MAS) - YAKURA N/TSAI K (CAN) 21-17, 21-12

Mixed Double				Match N	umber: XT121
Name	CGA Code Seed	Match	Game 1	Game 2	Game 3
GOH Soon Huat LAI Shevon Jemie	MAS (2)	2	21	21	
YAKURA Nyl TSAI Kristen	CAN (7)	0	17	12	
	Duration* (minutes)	32	16	15	
	Longest rally (seconds)	49	49	32	
	Longest rally (strokes)	41	41	33	
	Average rally (seconds)	9	9	9	
	Average rally (strokes)	8	8	8	
	Shuttles used	11	6	5	

Umpire: SAIRALLY Yassan(MRI)

#### Service Judge:MARTIN Kelvin(BAR)

	_	OH Soon Ηι I Shevon Je			YAKURA Ny TSAI Krister	
	Game 1	Game 2	Game 3	Game 1	Game 2	Game 3
Total points played	38	33		38	33	
Total points won	21	21		17	12	
Most consecutive points	3	5		5	1	
Match Points		1				
Game Points	2					
Points scored without service	10	8		10	8	
Points scored with service	11	13		7	4	
Biggest lead	4	9		3	2	
Biggest come back to win the game	3	2				
Service faults						
Penalties. Yellow / Red / Black Card (Score)						
Successful / Unsuccessful challenges	0/0	0/0		0/0	0/0	

		GOH Soon Huat				3						6										9	10						Π	1	5 16	6 17	7			19	9 20		]
	1	LAI Shevon Jemie	1	2				4	5					7	8										11	12	2 1:	3 14	4					18				2	Ī
	'	YAKURA Nyl			1					3	4					6	7	8	9	10	11								1:	3					15	16			1
L		TSAI Kristen					2						5											12									14					17	

	GOH Soon Huat			1	2	3	4	5	6						9	10	11	12	П					15			Т	17			П	П
2	LAI Shevon Jemie										7	8								13	14					1	6			19	20	21
_	YAKURA Nyl	1	2										4	5					T			7	8				11	1			П	
	TSAI Kristen									3									6						9 1	0			12			

### NOTES

Match points will only be recorded as such, and not also as game points.

#### LEGEND





# Badminton Mixed Team Event Group Play Stage



### Results

LEE Chong Wei (MAS) - HO-SHUE Jason (CAN) 21-6, 21-5

Men's Single				Match N	umber: XT121
Name	CGA Code Seed	Match	Game 1	Game 2	Game 3
LEE Chong Wei	MAS	2	21	21	
HO-SHUE Jason	CAN	0	6	5	
	Duration* (minutes)	32	16	15	
	Longest rally (seconds)	37	37	26	
	Longest rally (strokes)	33	33	26	
	Average rally (seconds)	10	11	10	
	Average rally (strokes)	7	7	7	
	Shuttles used	15	10	5	

Umpire: BHATT Jiten(AUS)

Service Judge:TURNER David(AUS)

	LE	EE Chong W	/ei	Н	O-SHUE Jas	on
	Game 1	Game 2	Game 3	Game 1	Game 2	Game 3
Total points played	27	26		27	26	
Total points won	21	21		6	5	
Most consecutive points	10	5		3	1	
Match Points		1				
Game Points	1					
Points scored without service	2	4		2	4	
Points scored with service	19	17		4	1	
Biggest lead	15	16		2		
Biggest come back to win the game	2					
Service faults						
Penalties. Yellow / Red / Black Card (Score)						
Successful / Unsuccessful challenges	0/0	0/0		0/0	0/0	

1	LEE Chong Wei			1	2	3	4	5	6	7	8	9	10	11					12	13	14	15	16	17	18	19	20 2	21
'	HO-SHUE Jason	1	2												3	4	5	6										
				•				•			•									•	•							
2	LEE Chong Wei	1	2	3	4		5	6	7		8	9	10	11	12	13			14	15	16	17	18	19		20	21	

NOTES

Match points will only be recorded as such, and not also as game points.

LEGEND





# Badminton Mixed Team Event Group Play Stage



### Results

CHEAH Soniia (MAS) - LI Michelle (CAN) 21-14, 19-21, 15-21

Women's Single Match Number: XT121

Name	CGA Code Seed	Match	Game 1	Game 2	Game 3
CHEAH Soniia	MAS	1	21	19	15
LI Michelle	CAN	2	14	21	21
	Duration* (minutes)	65	18	22	22
	Longest rally (seconds)	31	24	31	24
	Longest rally (strokes)	23	19	23	18
	Average rally (seconds)	11	11	12	12
	Average rally (strokes)	6	6	7	6
	Shuttles used	19	4	9	6
	0	. •			

Umpire: MARTIN Kelvin(BAR)

Service Judge:SAIRALLY Yassan(MRI)

	C	CHEAH Sonii	а		LI Michelle	
	Game 1	Game 2	Game 3	Game 1	Game 2	Game 3
Total points played	35	40	36	35	40	36
Total points won	21	19	15	14	21	21
Most consecutive points	5	3	3	2	5	7
Match Points						1
Game Points	1				2	
Points scored without service	7	9	7	7	10	7
Points scored with service	14	10	8	7	11	14
Biggest lead	8	2	4	1	5	6
Biggest come back to win the game	1				2	4
Service faults						
Penalties. Yellow / Red / Black Card (Score)						
Successful / Unsuccessful challenges	0/0	0/0	0/0	0/0	0/0	0/0

1	CHEAH Soniia		1	2	3	4	5	6			7	8	9	1	10	11 1	2	T	1	13 1	4	T		1	5			16	17	18		•	19	20 2	1				
'	LI Michelle	1							2	3				4				5 6	6		7	7 8	3 9		10	) 1 <sup>·</sup>	1 12	2			13	14							
																																							_
2	CHEAH Soniia	1		2			3	4				5	6	7	8						6	9	10	0		1	1 12	2		13	14	- 1	15	16 1	7 18	3 I		19	
	LI Michelle		1		2	3			4	5	6					7 8	B !	9 1	101	11 1	2	1	3	14	4 1:	5		16	17	1		18				19	20	2	:1
2	CHEAH Soniia					1	2	3	4		5	6	7	8		9 1	0		1	11	1	2	1:	3 14	4							,	15			]			
3	LI Michelle	1	2	3	4					5					6		7	7 8	В		9	1	0		11	1 1:	2 1:	3 14	115	16	17	18	1	192	0 21				

NOTES

Match points will only be recorded as such, and not also as game points.

LEGEND





# Badminton Mixed Team Event Group Play Stage



### Results

### GOH VS/TAN WK (MAS) - HO-SHUE J/YAKURA N (CAN) 21-14, 21-13

Men's Double				Match N	umber: XT121
Name	CGA Code Seed	Match	Game 1	Game 2	Game 3
GOH V Shem TAN Wee Kiong	MAS (2)	2	21	21	
HO-SHUE Jason YAKURA Nyl	CAN (7)	0	14	13	
	Duration* (minutes)	25	13	12	
	Longest rally (seconds)	36	36	34	
	Longest rally (strokes)	40	40	33	
	Average rally (seconds)	9	9	9	
	Average rally (strokes)	7	7	7	
	Shuttles used	12	8	4	

Umpire: TURNER David(AUS)

#### Service Judge:BHATT Jiten(AUS)

		GOH V Shen AN Wee Kio			O-SHUE Jas YAKURA Ny	
	Game 1	Game 2	Game 3	Game 1	Game 2	Game 3
Total points played	35	34		35	34	
Total points won	21	21		14	13	
Most consecutive points	4	3		3	2	
Match Points		1				
Game Points	1					
Points scored without service	9	8		9	8	
Points scored with service	12	13		5	5	
Biggest lead	8	8		2		
Biggest come back to win the game	2					
Service faults						
Penalties. Yellow / Red / Black Card (Score)						
Successful / Unsuccessful challenges	0/0	0/0		0/0	0/0	

	GOH V Shem		1					3	4						7	8						12	13											19	20	21
1	TAN Wee Kiong					2					5	6						9	10	11					14	15	16	17	18							
'	HO-SHUE Jason	1					4						6	7							9									11	12	13	14			
	YAKURA Nyl			2	3					5							8							10												
								_																					_	_					_	_
	GOH V Shem					4						6	7	8									13	14						17	18	19				
2	TAN Wee Kiong	1	2	3				5								9	10	11	12								15	16						20	21	
-	HO-SHUE Jason				1				3	4	5									7	8	9							12							
	YAKURA Nyl						2								6										10	11							13			

NOTES

Match points will only be recorded as such, and not also as game points.

LEGEND





# Badminton Mixed Team Event Group Play Stage



#### Results

### HOO V/CHOW MK (MAS) - HONDERICH R/TSAI K (CAN) 21-16, 21-9

Women's Double				Match N	umber: XT121
Name	CGA Code Seed	Match	Game 1	Game 2	Game 3
HOO Vivian CHOW Mei Kuan	MAS (2)	2	21	21	
HONDERICH Rachel TSAI Kristen	CAN (7)	0	16	9	
	Duration* (minutes)	36	19	16	
	Longest rally (seconds)	79	70	79	
	Longest rally (strokes)	77	65	77	
	Average rally (seconds)	15	16	15	
	Average rally (strokes)	13	13	13	
	Shuttles used	8	5	3	

Umpire: SAIRALLY Yassan(MRI)

#### Service Judge:MARTIN Kelvin(BAR)

		HOO Vivian IOW Mei Ku			NDERICH Ra	
	Game 1	Game 2	Game 3	Game 1	Game 2	Game 3
Total points played	37	30		37	30	
Total points won	21	21		16	9	
Most consecutive points	4	3		3	2	
Match Points		1				
Game Points	1					
Points scored without service	11	7		10	7	
Points scored with service	10	14		6	2	
Biggest lead	8	12				
Biggest come back to win the game						
Service faults						
Penalties. Yellow / Red / Black Card (Score)						
Successful / Unsuccessful challenges	0/0	0/0		0/0	0/0	

	HOO Vivian	1	2	3	4	Т	Т	6		Τ	Τ	8	9	10	11	12							14	15			Τ	Т	Т	Т	Т	1	18	Т	Т	20	21
1	CHOW Mei Kuan					5	5			7									13							10	3 1	7	Т	Т				19	9		П
'	HONDERICH Rachel						2	, ,			4									7	8	9						1	1 1:	21	3 1	4			16	ŝ	П
	TSAI Kristen					1			3								5	6							10	)	Т	Т	Т	Т	T	Т	1	5	T		П

	HOO Vivian	1	2	3			Γ	Т		7	8	3 3	9 /	10				12	13	14							17 1	181	9	Т	$\Box$
2	CHOW Mei Kuan					4	5	6	;			Т	T	T		11						15	16							20	0 21
-	HONDERICH Rachel				1								1		3						5								9		
	TSAI Kristen							Т	2			T	T	T			4							6	7	8					$\Box$

### NOTES

Match points will only be recorded as such, and not also as game points.

#### LEGEND





# Badminton Mixed Team Event Group Play Stage



### Results

### Competition

Group	D
Match No	XT124
Time	19:01~22:31
Court	4

### **Competition Summary**

		Score	
	Seychelles	0 - 5	Ghana
XD	GHISLAIN Kervin CAMILLE Allisen	lost <b>0 - 2</b> 19:21 16:21	SAM Daniel AMASAH Stella Koteikai
MS	MALCOUZANE Steve	lost <b>0 - 2</b> 14:21 17:21	AYITTEY Abraham
WS	AH WAN Juliette	lost <b>W/O</b>	MENSAH Gifty
MD	MALCOUZANE Steve GHISLAIN Kervin	lost <b>0 - 2</b> 18:21 18:21	BAAH Michael Opoku DONKOR Emmanuel
WD	AH WAN Juliette CAMILLE Allisen	lost <b>W/O</b>	ATIPAKA Grace MIGBODZI Eyram

LEG	END									
MD	Men's Doubles	MS	Men's Singles	W/O	Walkover	WD	Women's Doubles	ws	Women's Singles	
XD	Mixed Doubles	XT	Mixed Team							





# Badminton Mixed Team Event Group Play Stage



#### Results

### GHISLAIN K/CAMILLE A (SEY) - SAM/AMASAH (GHA) 19-21, 16-21

Mixed Double				Match N	umber: XT124
Name	CGA Code Seed	Match	Game 1	Game 2	Game 3
GHISLAIN Kervin CAMILLE Allisen	SEY (24)	0	19	16	
SAM Daniel AMASAH Stella Koteikai	GHA (16)	2	21	21	
	Duration* (minutes)	26	11	10	
	Longest rally (seconds)	19	19	19	
	Longest rally (strokes)	20	20	20	
	Average rally (seconds)	6	7	6	
	Average rally (strokes)	5	5	5	
	Shuttles used	4	1	3	

Umpire: YUH-CHERNG Ting(SGP)

Service Judge:SEMUGABI Harriet(UGA)

		HISLAIN Ker AMILLE Allis			SAM Daniel AH Stella K	
	Game 1	Game 2	Game 3	Game 1	Game 2	Game 3
Total points played	40	37		40	37	
Total points won	19	16		21	21	
Most consecutive points	4	3		2	4	
Match Points					4	
Game Points				1		
Points scored without service	12	9		13	9	
Points scored with service	7	7		8	12	
Biggest lead	3	2		3	7	
Biggest come back to win the game				3	2	
Service faults	1			1		
Penalties. Yellow / Red / Black Card (Score)						
Successful / Unsuccessful challenges	0/0	0/0		0/0	0/0	

	GHISLAIN Kervin					1				3	4	4 5	5	6	7					T		10	11				1	13						15	5					1	7 1	18			
1	CAMILLE Allisen							2			Τ							8	3   9	9					1	2		Т	П			14	1					16	3					19	
'	SAM Daniel	1	2	3	3				5		Т		T							-	8					1	0	П	П				14	ı		Т			1	8				П	20
	AMASAH Stella Koteikai			T	T		4				T		T			6	7	'		1				9		T	T	T	11	12	13	3			1	5 1	61	7		T	T	ŀ	19	П	$\neg$
		•	•		_				_		•					_	_							_								•			_	_	•			_				_	
	GHISLAIN Kervin	1	2	T	_ T		_		_		14	4	_ T	_			T	Ť	Ť	Ī	6	7	_		Ī	T		9				Т			Γ	T	Ī	Ī	1.	41	5 1	16			
	GHISLAIN Kervin CAMILLE Allisen	1	2	Ŧ	7	3	_				4	4	7	5			H	Ŧ		1	6	7		8	I	Ŧ		9	_ _	10	11	1 12	213	3			F	F	1.	41	5 1	16	7		
2		1	2	1	1	3					4		6	5				ļ			6	7	12	8	-	1	!		15	_	11	1 12	2 13	3		F			1.	4 1	5 1		21		•

### NOTES

Match points will only be recorded as such, and not also as game points.

#### LEGEND





# Badminton Mixed Team Event Group Play Stage



#### Results

MALCOUZANE Steve (SEY) - AYITTEY Abraham (GHA) 14-21, 17-21

Men's Single				Match N	umber: XT124
Name	CGA Code Seed	Match	Game 1	Game 2	Game 3
MALCOUZANE Steve	SEY	0	14	17	
AYITTEY Abraham	GHA	2	21	21	
	Duration* (minutes)	24	11	12	
	Longest rally (seconds)	30	24	30	
	Longest rally (strokes)	24	19	24	
	Average rally (seconds)	10	10	10	
	Average rally (strokes)	6	6	6	
	Shuttles used	4	2	2	

Umpire: VAN-DER-MERWE Andre(RSA)

Service Judge:PILVEN Greg(AUS)

	MAL	COUZANE S	Steve	AY	TTEY Abrah	nam
	Game 1	Game 2	Game 3	Game 1	Game 2	Game 3
Total points played	35	38		35	38	
Total points won	14	17		21	21	
Most consecutive points	4	3		6	4	
Match Points					1	
Game Points				1		
Points scored without service	8	10		9	10	
Points scored with service	6	7		12	11	
Biggest lead	3	3		7	6	
Biggest come back to win the game				3	3	
Service faults		1				
Penalties. Yellow / Red / Black Card (Score)						
Successful / Unsuccessful challenges	0/0	0/0		0/0	0/0	

1	MALCOUZANE Steve	1		2	2		3			4		5		6			7	8	9	10	11	1							1	2	T	Τ		13	14			Π			
	AYITTEY Abraham		1		1	2		3	4		5		6		7	8						9	10	1.	1 1	2 1	3 1	4 1	5	1	61	7 1	8			19	20	2	1		
	MALCOUZANE Steve	1	2	Т3	ВT	_					4			5	<u> </u>			6	_		7	Т	8	19	1	0 1	1	_	7	2	1	31	4	15			16	1	17	7	Т

NOTES

Match points will only be recorded as such, and not also as game points.

LEGEND



# Badminton Mixed Team Event Group Play Stage



#### Results

AH WAN Juliette (SEY) - **MENSAH Gifty (GHA)** 0-21, 0-21 Walkover

Women's Single				Match N	umber: XT124
Name	CGA Code Seed	Match	Game 1	Game 2	Game 3
AH WAN Juliette	SEY	0	0	0	
MENSAH Gifty	GHA	2	21	21	
	Duration* (minutes)				
	Longest rally (seconds)				
	Longest rally (strokes)				
	Average rally (seconds)				
	Average rally (strokes)				
	Shuttles used				

Umpire: SEMUGABI Harriet(UGA) Service Judge: YUH-CHERNG Ting(SGP)

	Al	H WAN Julie	tte	N	ty		
	Game 1	Game 2	Game 3	Game 1	Game 2	Game 3	
Total points played							
Total points won							
Most consecutive points							
Match Points							
Game Points							
Points scored without service							
Points scored with service							
Biggest lead							
Biggest come back to win the game							
Service faults							
Penalties. Yellow / Red / Black Card (Score)							
Successful / Unsuccessful challenges							

NOTES

Match points will only be recorded as such, and not also as game points.

LEGEND





# Badminton Mixed Team Event Group Play Stage



#### Results

## MALCOUZANE S/GHISLAIN K (SEY) - BAAH/DONKOR (GHA) 18-21, 18-21

Men's Double				Match N	umber: XT124
Name	CGA Code Seed	Match	Game 1	Game 2	Game 3
MALCOUZANE Steve GHISLAIN Kervin	SEY (24)	0	18	18	
BAAH Michael Opoku DONKOR Emmanuel	GHA (16)	2	21	21	
	Duration* (minutes)	23	10	12	
	Longest rally (seconds)	39	18	39	
	Longest rally (strokes)	40	15	40	
	Average rally (seconds)	7	6	8	
	Average rally (strokes)	5	4	6	
	Shuttles used	5	2	3	

Umpire: PILVEN Greg(AUS)

#### Service Judge: VAN-DER-MERWE Andre(RSA)

		COUZANE S			Opoku nanuel		
	Game 1	Game 2	Game 3	Game 1	Game 2	Game 3	
Total points played	39	39		39	39		
Total points won	18	18		21	21		
Most consecutive points	2	3		2	2		
Match Points					2		
Game Points				3			
Points scored without service	11	12		12	12		
Points scored with service	7	6		9	9		
Biggest lead	2	1		4	6		
Biggest come back to win the game				2	1		
Service faults							
Penalties. Yellow / Red / Black Card (Score)							
Successful / Unsuccessful challenges	0/0	0/0		0/0	0/0		

			_	_	_		_				_				_	_	_		_	_	_	_	_	_	_		_	_	_	_		_	_	_		_			_
	MALCOUZANE Steve			1	2						5			l			8	9   1	0					1	2	13							15				- [1	7 1	3
1	GHISLAIN Kervin	Г			Г			3	4			Г	Г	6	7				T	11	1			T	T					14	Ī					16		T	
'	BAAH Michael Opoku					3	4					6	7						9						Т		13	14	15					18	19				2
	DONKOR Emmanuel	1	2							5						8					10	1	11	2	T						16	17					20		
	MALCOUZANE Steve	1								4					6					8				Т	Т		11	12	13	14	4						17		
1	GHISLAIN Kervin			-		2		-				-	5					7	Т	Т	T	Т	-	9 1	$\sim$		$\neg$						15	16				18	~
2	GI IIOLAIN KEIVIII				4	3	1						ĮΟ	ı				'				1	>	ון פ	ų		- 1				1	1	כון	10			- 1	111	3
2	BAAH Michael Opoku	+	1	2	-	3					6	7	5			9	10	1			13	3 1		1	U		_				16	17	10	10			1	20	3

NOTES

Match points will only be recorded as such, and not also as game points.

LEGEND





# Badminton Mixed Team Event Group Play Stage



#### Results

## AH WAN J/CAMILLE A (SEY) - ATIPAKA/MIGBODZI (GHA) 0-21, 0-21 Walkover

Women's Double					Match N	umber: XT124
Name	CGA Code	Seed	Match	Game 1	Game 2	Game 3
AH WAN Juliette CAMILLE Allisen	SEY	(24)	0	0	0	
ATIPAKA Grace MIGBODZI Eyram	GHA	(16)	2	21	21	
	Duration* (ı	minutes)				
	Longest rally (s	econds)				
	Longest rally (	(strokes)				
	Average rally (s	econds)				
	Average rally (	(strokes)				
	Shutt	les used				

Umpire: YUH-CHERNG Ting(SGP)

Service Judge:SEMUGABI Harriet(UGA)

	I	H WAN Julie AMILLE Allis			ce am	
	Game 1	Game 2	Game 3	Game 1	Game 2	Game 3
Total points played						
Total points won						
Most consecutive points						
Match Points						
Game Points						
Points scored without service						
Points scored with service						
Biggest lead						
Biggest come back to win the game						
Service faults						
Penalties. Yellow / Red / Black Card (Score)						
Successful / Unsuccessful challenges						

NOTES

Match points will only be recorded as such, and not also as game points.

LEGEND





# Badminton Mixed Team Event Quarterfinals



### Results

### Competition

Match No	XT125
Time	11:01~14:31
Court	1

### **Competition Summary**

		Score	
	India	3 - 0	Mauritius
MD	RANKIREDDY Satwik SHETTY Chirag Chandrashekhar	beat <b>2 - 0</b> 21:12 21:3	LUBAH Aatish PAUL Christopher Jean
WD	PONNAPPA Ashwini REDDY N. Sikki	beat <b>2 - 0</b> 21:8 21:7	ALLET Aurelie Marie Elisa CHAN-LAM Nicki
MS	KIDAMBI Srikanth	beat <b>2 - 0</b> 21:12 21:14	PAUL Georges Julien
WS	NEHWAL Saina		FOO KUNE Kate
XD	RANKIREDDY Satwik REDDY N. Sikki		PAUL Georges Julien ALLET Aurelie Marie Elisa

LEC	SEND							
MD	Men's Doubles	MS	Men's Singles	WD	Women's Doubles	 Not Played	ws	Women's Singles
XD	Mixed Doubles	XT	Mixed Team					



# Badminton Mixed Team Event Quarterfinals



#### Results

## RANKIREDDY S/SHETTY CC (IND) - LUBAH A/PAUL CJ (MRI) 21-12, 21-3

Men's Double					Match N	umber: XT125
Name	CGA Code Se	ed	Match	Game 1	Game 2	Game 3
RANKIREDDY Satwik SHETTY Chirag Chandrashekhar	IND (1	1)	2	21	21	
LUBAH Aatish PAUL Christopher Jean	MRI (8	3)	0	12	3	
	Duration* (minu	tes)	28	14	12	
	Longest rally (secor	nds)	53	28	53	
	Longest rally (strok	(es)	54	26	54	
	Average rally (secor	nds)	11	10	13	
	Average rally (strok	(es)	8	6	10	
	Shuttles u	sed	12	7	5	

Umpire: PILVEN Greg(AUS) Service Judge: TAYLOR Susan(AUS)

		KIREDDY Sa hirag Chand		_	_UBAH Aatis _ Christophe	
	Game 1	Game 2	Game 3	Game 1	Game 2	Game 3
Total points played	33	24		33	24	
Total points won	21	21		12	3	
Most consecutive points	5	13		2	1	
Match Points		1				
Game Points	2					
Points scored without service	8	2		7	2	
Points scored with service	13	19		5	1	
Biggest lead	9	18				
Biggest come back to win the game						
Service faults						
Penalties. Yellow / Red / Black Card (Score)						
Successful / Unsuccessful challenges	0/0	0/0		0/1	0/0	

	RANKIREDDY Satwik			2									Т		9	9		Т							15	5							Т		21
1	SHETTY Chirag Chandrashekhar	1				3	4	5	6	7	8	3	T	T	T		1	10	11	12	13	14	Γ			Г	Т	Т	16	6 17	7 18	B 19	9 20	0	
'	LUBAH Aatish				2								Т		T	6	3									9	10	1	1	T		Т	Т	T	
	PAUL Christopher Jean		1									3	4	1 5	; T			П					7	8				T	Т		T		Т	12	2

Γ		RANKIREDDY Satwik				3	4	5	6	7	8	9	10	11	12	131	141	5 1	6	П		П	П	П	Т	٦
l	2	SHETTY Chirag Chandrashekhar	1	2														Τ				17	18	19	20 2	<u>'</u> 1
l	_	LUBAH Aatish			1																	П	П	T		٦
		PAUL Christopher Jean																Т	T	2	3					٦

### NOTES

Match points will only be recorded as such, and not also as game points.

#### LEGEND



# Badminton Mixed Team Event Quarterfinals



#### Results

### PONNAPPA A/REDDY NS (IND) - ALLET AME/CHAN-LAM N (MRI) 21-8, 21-7

Women's Double				Match N	umber: XT125
Name	CGA Code Seed	Match	Game 1	Game 2	Game 3
PONNAPPA Ashwini REDDY N. Sikki	IND (1)	2	21	21	
ALLET Aurelie Marie Elisa CHAN-LAM Nicki	MRI (8)	0	8	7	
	Duration* (minutes)	22	11	10	
	Longest rally (seconds)	50	50	37	
	Longest rally (strokes)	42	42	35	
	Average rally (seconds)	10	11	9	
	Average rally (strokes)	7	7	7	
	Shuttles used	4	2	2	

Umpire: SEMUGABI Harriet(UGA) Service Judge: TURNER David(AUS)

	_	INAPPA Ash EDDY N. Sik			Aurelie Mar HAN-LAM Ni	
	Game 1	Game 2	Game 3	Game 1	Game 2	Game 3
Total points played	29	28		29	28	
Total points won	21	21		8	7	
Most consecutive points	6	5		1	2	
Match Points		1				
Game Points	1					
Points scored without service	7	5		7	5	
Points scored with service	14	16		1	2	
Biggest lead	13	14		1		
Biggest come back to win the game	1					
Service faults					1	
Penalties. Yellow / Red / Black Card (Score)						
Successful / Unsuccessful challenges	0/0	0/0		0/0	0/0	

	PONNAPPA Ashwini		1	2	3	4	5	6	7					10	11	12						15	16				18	19	20	21
1	REDDY N. Sikki							Г			8	9						13	14						17					
,	ALLET Aurelie Marie Elisa	1											3							5	6					8				
	CHAN-LAM Nicki						1	ı		2		П					4		T	T				7					П	
	J		_		_	_		_	_	_		_							_	_	_		ш		_		_	_		
	PONNAPPA Ashwini			2	3	4	5	6	7	_								12	13	14				16	17	18	19	20	21	
2	PONNAPPA Ashwini REDDY N. Sikki	1	F	2	3	4	5	6	7				8	9	10			12	13	14	$\overline{}$	15		16	17	18	19	20	21	
2		1	1	2	3	4	5	6	7				8	9	10	5		12	13	14	$\overline{}$	15		16	17	18	19	20	21	

#### NOTES

Match points will only be recorded as such, and not also as game points.

#### LEGEND





# Badminton Mixed Team Event Quarterfinals



#### Results

**KIDAMBI Srikanth (IND)** - PAUL Georges Julien (MRI) **21-12**, **21-14** 

Men's Single				Match N	umber: XT125
Name	CGA Code Seed	Match	Game 1	Game 2	Game 3
KIDAMBI Srikanth	IND	2	21	21	
PAUL Georges Julien	MRI	0	12	14	
	Duration* (minutes)	31	13	16	
	Longest rally (seconds)	28	28	19	
	Longest rally (strokes)	25	25	14	
	Average rally (seconds)	9	10	9	
	Average rally (strokes)	5	6	5	
	Shuttles used	11	5	6	

Umpire: BHATT Jiten(AUS)

Service Judge:PILVEN Greg(AUS)

	KI	DAMBI Srika	nth	PAU	L Georges J	ulien
	Game 1	Game 2	Game 3	Game 1	Game 2	Game 3
Total points played	33	35		33	35	
Total points won	21	21		12	14	
Most consecutive points	4	3		3	2	
Match Points		1				
Game Points	1					
Points scored without service	8	9		8	9	
Points scored with service	13	12		4	5	
Biggest lead	9	7			2	
Biggest come back to win the game		2				
Service faults						
Penalties. Yellow / Red / Black Card (Score)						
Successful / Unsuccessful challenges	0/0	0/0		0/0	0/1	

1	KIDAMBI Srikanth	1	1	2	3	Τ		4	Γ	T		5	6	3	7	8	9		10	0	1	1 1	2	7	13	14		1	5	10	6 1	7					1	8 1	19	20	21
'	PAUL Georges Julien		Г			ľ	1		2		ა		Т					4	П	5	5	Т	П	6			7		8		Т		9	10	11	12	2		П		
													-				_	_										_		_											
2	KIDAMBI Srikanth	1	2	2		T			3	3	4		5	5	 	6			İ	7	'   E	ī	;	9	10	11		1:	2 13	3	1	4	15	16	17		T	1	18	19	

NOTES

Match points will only be recorded as such, and not also as game points.

LEGEND



SAT 7 APR 2018

# Badminton Mixed Team Event Quarterfinals



#### Results

NEHWAL Saina (IND) vs FOO KUNE Kate (MRI)

Women's Single				Match N	umber: XT125
Name	CGA Code Seed	Match	Game 1	Game 2	Game 3
NEHWAL Saina	IND				
FOO KUNE Kate	MRI				
	Duration* (minutes)				
	Longest rally (seconds)				
	Longest rally (strokes)				
	Average rally (seconds)				
	Average rally (strokes)				
	Shuttles used				

Umpire: TAYLOR Susan(AUS) Service Judge: SEMUGABI Harriet(UGA)

	N	EHWAL Sair	na	FC	OO KUNE Ka	ate
	Game 1	Game 2	Game 3	Game 1	Game 2	Game 3
Total points played						
Total points won						
Most consecutive points						
Match Points						
Game Points						
Points scored without service						
Points scored with service						
Biggest lead						
Biggest come back to win the game						
Service faults						
Penalties. Yellow / Red / Black Card (Score)						
Successful / Unsuccessful challenges						

NOTES

Match points will only be recorded as such, and not also as game points.

LEGEND



SAT 7 APR 2018

# Badminton Mixed Team Event Quarterfinals



#### Results

#### RANKIREDDY S/REDDY NS (IND) vs PAUL GJ/ALLET AME (MRI)

Mixed Double				Match N	umber: XT125
Name	CGA Code Seed	Match	Game 1	Game 2	Game 3
RANKIREDDY Satwik REDDY N. Sikki	IND (1)				
PAUL Georges Julien ALLET Aurelie Marie Elisa	MRI (8)				
	Duration* (minutes)				
	Longest rally (seconds)				
	Longest rally (strokes)				
	Average rally (seconds)				
	Average rally (strokes)				
	Shuttles used				

Umpire: TURNER David(AUS) Service Judge: BHATT Jiten(AUS)

		KIREDDY S EDDY N. Sik			L Georges J Aurelie Mar	
	Game 1	Game 2	Game 3	Game 1	Game 2	Game 3
Total points played						
Total points won						
Most consecutive points						
Match Points						
Game Points						
Points scored without service						
Points scored with service						
Biggest lead						
Biggest come back to win the game						
Service faults						
Penalties. Yellow / Red / Black Card (Score)						
Successful / Unsuccessful challenges						

### NOTES

Match points will only be recorded as such, and not also as game points.

#### LEGEND





# Badminton Mixed Team Event Quarterfinals



### **Results**

### Competition

Match No	XT126
Time	11:01~14:31
Court	2

### **Competition Summary**

		Score	
	Singapore	3 - 0	Australia
XD	HEE Yong Kai Terry	beat	CHAU Matthew
	TAN Wei Han	<b>2 - 1</b> 21:17 18:21 21:16	MAPASA Setyana
MS	LOH Kean Yew	beat <b>2 - 0</b> 21:8 21:6	JOE Anthony
MD	HEE Yong Kai Terry	beat	MIDDLETON Robin
	CHRISNANTA Danny Bawa	<b>2 - 0</b> 21:15 21:14	SMITH Ross
WS	YEO Jia Min		CHEN Hsuan-Yu Wendy
WD	ONG Ren-Ne		SOMERVILLE Gronya
	WONG Jia Ying Crystal		MAPASA Setyana

LEC	SEND							
MD	Men's Doubles	MS	Men's Singles	WD	Women's Doubles	 Not Played	ws	Women's Singles
XD	Mixed Doubles	XT	Mixed Team					





# Badminton Mixed Team Event Quarterfinals



#### Results

## HEE Y K T/TAN W H (SGP) - CHAU M/MAPASA S (AUS) 21-17, 18-21, 21-16

Mixed Double				Match N	lumber: XT126
Name	CGA Code Seed	Match	Game 1	Game 2	Game 3
HEE Yong Kai Terry TAN Wei Han	SGP (4)	2	21	18	21
CHAU Matthew MAPASA Setyana	AUS (5)	1	17	21	16
	Duration* (minutes)	57	16	19	20
	Longest rally (seconds)	37	26	37	28
	Longest rally (strokes)	36	21	36	29
	Average rally (seconds)	7	7	8	8
	Average rally (strokes)	5	5	5	6
	Shuttles used	9	4	2	3

Umpire: TEMPLE Stephen(WAL)

#### Service Judge:TAN AI TENG Kristil(MAS)

		E Yong Kai 1 TAN Wei Hai		_	HAU Matthe	
	Game 1	Game 2	Game 3	Game 1	Game 2	Game 3
Total points played	38	39	37	38	39	37
Total points won	21	18	21	17	21	16
Most consecutive points	3	2	4	2	4	2
Match Points			2			
Game Points	2				1	
Points scored without service	11	10	12	10	11	11
Points scored with service	10	8	9	7	10	5
Biggest lead	4	1	5	2	5	4
Biggest come back to win the game	2		4		1	
Service faults	2	1	2			1
Penalties. Yellow / Red / Black Card (Score)						
Successful / Unsuccessful challenges	0/0	0/0	0/0	0/0	0/0	0/0

	HEE Yong Kai Terry							3	4					6	7	8	9	Т	T	Τ		12	2			14				Т	$\Box$	1	7 18	19	20		]
4	TAN Wei Han			1	2							5		П			T	1	101	1		Г		13	3			15	16			Т				2	Ī
'	CHAU Matthew					3	4		T			$\neg$	7	T			T	П	T	9	10				12	2			$\neg$	14	15 16	ô		П	П	T	1
	MAPASA Setyana	1	2							5	6			T			T	8			T		11				13					Т		П	1	7	1
			•																				•		•												-
	HEE Yong Kai Terry			1						3						7	8	9								11	12	13			Т	1/	5 16	17	П		Т
2	TAN Wei Han							2	T			4	5	6			1					T	10	)						14	T	T		П	1	8	T
2	CHAU Matthew	1	2						6			一		7	8		T					T		14	15	,				1	17 18	8		$\Box$	ıΤ	20	2
	MAPASA Setyana				3	4	5				7	T		7			T		9 1	0 1	1 12	13	3						16		T	T		П	19		T
	-										'																										
	HEE Yong Kai Terry		Т	Π		2			П			4	5	Т	Т	Τ.	7	8	Т	Т	10			П	Г	12	13	14	15	16	Т	Т	Т	П	2	1	
•	TAN Wei Han	1	T			П			3			ヿ		T	6		T	T	9		T	Т		11	T				$\neg$	T	17	7 1	8 19	20	ıΤ	7	
3	CHAU Matthew		1	2	3	П			ヿ	6	7	$\neg$		T	T	9	T	T	Ť	1	1	Т		Т	14				$\neg$	T	Т	Т		П	16	7	
	MAPASA Setyana						4	5	-	_	-	-	-	8	-	-	_	_	10	-	-	+	2 13	-	+	+		-	-	_	15	-	_	-	-	_	

NOTES

Match points will only be recorded as such, and not also as game points.

LEGEND









#### Results

LOH Kean Yew (SGP) - JOE Anthony (AUS) 21-8, 21-6

Men's Single				Match N	umber: XT126
Name	CGA Code Seed	Match	Game 1	Game 2	Game 3
LOH Kean Yew	SGP	2	21	21	
JOE Anthony	AUS	0	8	6	
	Duration* (minutes)	25	11	12	
	Longest rally (seconds)	34	26	34	
	Longest rally (strokes)	33	28	33	
	Average rally (seconds)	8	7	9	
	Average rally (strokes)	7	6	9	
	Shuttles used	9	6	3	

Umpire: UPADHYE Vrushali(IND)

Service Judge:MARTIN Kelvin(BAR)

	L	OH Kean Ye	w		JOE Anthony	/
	Game 1	Game 2	Game 3	Game 1	Game 2	Game 3
Total points played	29	27		29	27	
Total points won	21	21		8	6	
Most consecutive points	6	6		3	1	
Match Points		2				
Game Points	1					
Points scored without service	4	5		4	5	
Points scored with service	17	16		4	1	
Biggest lead	13	15				
Biggest come back to win the game						
Service faults						
Penalties. Yellow / Red / Black Card (Score)						
Successful / Unsuccessful challenges	0/0	0/0		0/0	0/0	

1	LOH Kean Yew	1	2	3	4	5	Т	(	3	7	8	9	10	11	12					13	14	15	16	17	18	19			20 21
'	JOE Anthony						1	П	2	<u>:</u> [						3	4	5	6								7	8	
				•			•	•		•																			
2	LOH Kean Yew	1	2		3	4	5	; E	3 7	'   8	9	Ī	10		11	12	13	14	15	16	17			18	19	20		21	

NOTES

Match points will only be recorded as such, and not also as game points.

LEGEND



# Badminton Mixed Team Event Quarterfinals



#### **Results**

## HEE Y K T/CHRISNANTA D B (SGP) - MIDDLETON R/SMITH R (AUS) 21-15, 21-14

Men's Double				Match N	umber: XT126
Name	CGA Code Seed	Match	Game 1	Game 2	Game 3
HEE Yong Kai Terry CHRISNANTA Danny Bawa	SGP (4)	2	21	21	
MIDDLETON Robin SMITH Ross	AUS (5)	0	15	14	
	Duration* (minutes)	31	16	14	
	Longest rally (seconds)	34	32	34	
	Longest rally (strokes)	36	36	33	
	Average rally (seconds)	8	9	8	
	Average rally (strokes)	7	8	6	
	Shuttles used	14	7	7	

Umpire: BARVE Sudip(IND) Service Judge:TEMPLE Stephen(WAL)

	HEE CHRISI	Yong Kai T NANTA Danr	erry ny Bawa		DDLETON ROSS	
	Game 1	Game 2	Game 3	Game 1	Game 2	Game 3
Total points played	36	35		36	35	
Total points won	21	21		15	14	
Most consecutive points	3	4		1	3	
Match Points		1				
Game Points	1					
Points scored without service	13	9		12	9	
Points scored with service	8	12		3	5	
Biggest lead	6	9		1	1	
Biggest come back to win the game	1	1				
Service faults						
Penalties. Yellow / Red / Black Card (Score)						
Successful / Unsuccessful challenges	0/0	0/0		0/0	0/0	

	HEE Yong Kai Terry	1					3	3			5	6						9					1	2 1:	3				15	5							20	0 2
4	CHRISNANTA Danny Bawa			2					4	·T					7	8				10	11	1	Т			14	ļ				1	61	17	18	19			Τ
'	MIDDLETON Robin				2	3	T	T		5	5		Т		Г		8					10	0			Г	12	13	3		T	T				15		T
	SMITH Ross		1	1	1	1	1	4		1			6	7	1				9			1	T		111	1				14	1	T	T					T
	0	- 1		1				יו ו	.	-			10	1 '	1	1			9		1		- 1					ı		ι.	'I	- 1	- 1					
			Ļ.	-	_								10	<u>'</u>					J		_				٠.	.1—		_	<u> </u>	<u>'</u>	1_	_	_					
			<u> </u>	<u> </u>	T	T	T		5	 T	+	T	T	7	8				10	11	12	2	T	<u>+</u>	T	T		 	18	_	1	T	_ _					_ ]
2	HEE Yong Kai Terry CHRISNANTA Danny Bawa	F	1	2	3	H	<u> </u>		_	+	_	6	L	7	8		9			11	12	2	1	3 14	L	L	17		18	_	1	+	4			20	21	]
2	HEE Yong Kai Terry	1	1	2	3				_	4	1 5	<u> </u>	L	7	8	7	9			11	12	9	-	3 14	L	L	3 17		18	_	9	11	12	13	14		21	1

### NOTES

Match points will only be recorded as such, and not also as game points.

#### LEGEND



SAT 7 APR 2018

# Badminton Mixed Team Event Quarterfinals



#### **Results**

YEO Jia Min (SGP) vs CHEN Hsuan-Yu Wendy (AUS)

Women's Single				Match N	umber: XT126
Name	CGA Code Seed	Match	Game 1	Game 2	Game 3
YEO Jia Min	SGP				
CHEN Hsuan-Yu Wendy	AUS				
	Duration* (minutes)				
	Longest rally (seconds)				
	Longest rally (strokes)				
	Average rally (seconds)				
	Average rally (strokes)				
	Shuttles used				

Umpire: TAN AI TENG Kristil(MAS)

Service Judge: UPADHYE Vrushali(IND)

		YEO Jia Min	1	CHEN	I Hsuan-Yu \	Vendy
	Game 1	Game 2	Game 3	Game 1	Game 2	Game 3
Total points played						
Total points won						
Most consecutive points						
Match Points						
Game Points						
Points scored without service						
Points scored with service						
Biggest lead						
Biggest come back to win the game						
Service faults						
Penalties. Yellow / Red / Black Card (Score)						
Successful / Unsuccessful challenges						

NOTES

Match points will only be recorded as such, and not also as game points.

LEGEND



SAT 7 APR 2018

# Badminton Mixed Team Event Quarterfinals



#### **Results**

ONG R N/WONG J Y C (SGP) vs SOMERVILLE G/MAPASA S (AUS)

Women's Double				Match N	lumber: XT126
Name	CGA Code Seed	Match	Game 1	Game 2	Game 3
ONG Ren-Ne WONG Jia Ying Crystal	SGP (4)				
SOMERVILLE Gronya MAPASA Setyana	AUS (5)				
	Duration* (minutes				
	Longest rally (seconds				
	Longest rally (strokes)				
	Average rally (seconds)				
	Average rally (strokes	)			
	Shuttles used				

Umpire: MARTIN Kelvin(BAR) Service Judge:BARVE Sudip(IND)

		ONG Ren-Ne IG Jia Ying C			IERVILLE GI APASA Setya	
	Game 1	Game 2	Game 3	Game 1	Game 2	Game 3
Total points played						
Total points won						
Most consecutive points						
Match Points						
Game Points						
Points scored without service						
Points scored with service						
Biggest lead						
Biggest come back to win the game						
Service faults						
Penalties. Yellow / Red / Black Card (Score)						
Successful / Unsuccessful challenges						

### NOTES

Match points will only be recorded as such, and not also as game points.

#### LEGEND





# Badminton Mixed Team Event Quarterfinals



### **Results**

### Competition

Match No	XT127
Time	17:31~21:01
Court	2

### **Competition Summary**

		Score	
	Canada	0 - 3	England
MD	HO-SHUE Jason	lost	ELLIS Marcus
	YAKURA Nyi	<b>0 - 2</b> 15:21 18:21	LANGRIDGE Chris
WS	LI Michelle	lost <b>1 - 2</b> 15:21 21:12 15:21	BIRCH Chloe
MS	YANG Brian	lost <b>0 - 2</b> 17:21 14:21	OUSEPH Rajiv
WD	HONDERICH Rachel		SMITH Lauren
	TSAI Kristen		WALKER Sarah
XD	YANG Brian LI Michelle	****	ADCOCK Chris ADCOCK Gabrielle

LEG	END								_
MD	Men's Doubles	MS	Men's Singles	WD	Women's Doubles	 Not Played	ws	Women's Singles	
ΧD	Mixed Doubles	ХT	Mixed Team						









#### **Results**

## HO-SHUE J/YAKURA N (CAN) - ELLIS M/LANGRIDGE C (ENG) 15-21, 18-21

Men's Double				Match N	umber: XT127
Name	CGA Code Seed	Match	Game 1	Game 2	Game 3
HO-SHUE Jason YAKURA Nyl	CAN (7)	0	15	18	
ELLIS Marcus LANGRIDGE Chris	ENG (3)	2	21	21	
	Duration* (minutes)	41	17	23	
	Longest rally (seconds)	40	36	40	
	Longest rally (strokes)	52	52	52	
	Average rally (seconds)	8	7	10	
	Average rally (strokes)	10	8	12	
	Shuttles used	8	5	3	

Umpire: ZUO Justin(NZL) Service Judge: HOARE Kelly(AUS)

		O-SHUE Jas YAKURA Ny		_	LLIS Marcu NGRIDGE C	-
	Game 1	Game 2	Game 3	Game 1	Game 2	Game 3
Total points played	36	39		36	39	
Total points won	15	18		21	21	
Most consecutive points	4	2		3	6	
Match Points					3	
Game Points				1		
Points scored without service	9	10		9	10	
Points scored with service	6	8		12	11	
Biggest lead		4		7	4	
Biggest come back to win the game					4	
Service faults				4	1	
Penalties. Yellow / Red / Black Card (Score)						
Successful / Unsuccessful challenges	0/0	0/0		0/0	0/0	

	HO-SHUE Jason		1					1			3	4					6									8	9	)					1	1	12	13	14	11:	5						
1	YAKURA Nyl				2									5	5					7										10															
•	ELLIS Marcus			2	Г			П					7	Т	T			9	10			Т						1	15			Г		T					1	8 1	19	20	2	1	
	LANGRIDGE Chris	1		T	Т	3	3 4	4	5	6			Т	T	1	8					1	11	2 1	13	14			T			16	1	7	T	T			Γ	T	T				1	
		•			•		_					_									_					_		_				_						•	_				•	_	
		_															-	$\overline{}$			$\overline{}$	$\overline{}$	$\overline{}$	-			_															$\overline{}$	$\overline{}$	_	_
	HO-SHUE Jason	1	2				- 14	4	5	6					- 18	8	9									12	2 1:	3	- 1					П	П			Г	1	5 1	16	1		1	
	HO-SHUE Jason  YAKURA Nyl	1	2		3		+	4	5	6			7	+	+	8	9			10	1	1	+			12	2 1:	3				$\vdash$		+	$\dashv$		14	1	1	5 1	16	-		1	71
2		1	2	1	3		4	4	5	6	3	4	7	+	1	8		6	7	10	1	1				12	2 1:	Ì	11	12	13	3 1	41	5	16	17	٠.	1	1	5 1			20	1	7 1

### NOTES

Match points will only be recorded as such, and not also as game points.

#### LEGEND



# Badminton Mixed Team Event Quarterfinals



#### **Results**

LI Michelle (CAN) - **BIRCH Chloe (ENG)** 15-21, 21-12, 15-21

Women's Single Match Number: XT127

			Water N	ullibel. Al 127
CGA Code Seed	Match	Game 1	Game 2	Game 3
CAN	1	15	21	15
ENG	2	21	12	21
Duration* (minutes)	51	15	15	18
Longest rally (seconds)	27	24	22	27
Longest rally (strokes)	22	19	16	22
Average rally (seconds)	10	10	10	10
Average rally (strokes)	5	5	5	5
Shuttles used	16	4	7	5
	Code  CAN  ENG  Duration* (minutes)  Longest rally (seconds)  Longest rally (strokes)  Average rally (strokes)  Average rally (strokes)	Code         Seed         Match           CAN         1           ENG         2           Duration* (minutes)         51           Longest rally (seconds)         27           Longest rally (strokes)         22           Average rally (seconds)         10           Average rally (strokes)         5	Code         Seed         Match         Game 1           CAN         1         15           ENG         2         21           Duration* (minutes)         51         15           Longest rally (seconds)         27         24           Longest rally (strokes)         22         19           Average rally (seconds)         10         10           Average rally (strokes)         5         5	CGA Code         Seed         Match         Game 1         Game 2           CAN         1         15         21           ENG         2         21         12           Duration* (minutes)         51         15         15           Longest rally (seconds)         27         24         22           Longest rally (strokes)         22         19         16           Average rally (seconds)         10         10         10           Average rally (strokes)         5         5         5

Umpire: SAIRALLY Yassan(MRI)

Service Judge:WONG David(MAS)

		LI Michelle		ı	BIRCH Chlo	е
	Game 1	Game 2	Game 3	Game 1	Game 2	Game 3
Total points played	36	33	36	36	33	36
Total points won	15	21	15	21	12	21
Most consecutive points	2	4	1	4	1	4
Match Points						3
Game Points		1		2		
Points scored without service	10	9	9	11	8	10
Points scored with service	5	12	6	10	4	11
Biggest lead	2	9	2	7	2	7
Biggest come back to win the game		2		2		2
Service faults						
Penalties. Yellow / Red / Black Card (Score)						
Successful / Unsuccessful challenges	0/0	0/0	0/0	0/0	0/0	0/0

1	LI Michelle		1	2				4			5			6	7		8	T	- 19	9		T	1	0 1	1		Τ			12	13		14	1	5	1
	BIRCH Chloe	1				2	3		4	5		6	7			8		9	10	1	11	2 1	3		1	4 1	5 16	17	18			19		20	2′	
			_	_			_	_					_											_	_		_			_						
2	LI Michelle		1			2		3	4	5		6		7	8			9	10	1	1 1	2 1	3	1	41	51	6		17	18	19	20	21			
2	BIRCH Chloe	1		2	3		4				5		6			7	8		- (	9		Т	1	0			11	1 12	2							
2	LI Michelle	1	2			3	4			5	6		7		8			9	10				1	1	1	2		13	3					14 1	5	]
3	BIRCH Chloe			1	2			3	4			5		6		7	8			9 1	01	11	2	1	3	1	115	5	16	17	18	19	20		2	1

NOTES

Match points will only be recorded as such, and not also as game points.

LEGEND









#### **Results**

YANG Brian (CAN) - **OUSEPH Rajiv (ENG)** 17-21, 14-21

Men's Single				Match N	umber: XT127
Name	CGA Code Seed	Match	Game 1	Game 2	Game 3
YANG Brian	CAN	0	17	14	
OUSEPH Rajiv	ENG	2	21	21	
	Duration* (minutes)	30	15	14	
	Longest rally (seconds)	27	27	22	
	Longest rally (strokes)	23	23	18	
	Average rally (seconds)	10	11	10	
	Average rally (strokes)	6	7	6	
	Shuttles used	10	6	4	

Umpire: de ALWIS EDIRISINGHE Lakpriya(SRI)

Service Judge:ZUO Justin(NZL)

		YANG Brian	l	C	USEPH Raj	iv
	Game 1	Game 2	Game 3	Game 1	Game 2	Game 3
Total points played	38	35		38	35	
Total points won	17	14		21	21	
Most consecutive points	2	2		4	3	
Match Points					2	
Game Points				4		
Points scored without service	9	11		10	11	
Points scored with service	8	3		11	10	
Biggest lead	2			6	7	
Biggest come back to win the game				2		
Service faults						
Penalties. Yellow / Red / Black Card (Score)						
Successful / Unsuccessful challenges	0/0	0/0		0/0	0/0	

1	YANG Brian	1			2	3		4	5		6			Π	7	8		9				10		1	1	Т		Т			12	13	14				15	16	17	T	1
'	OUSEPH Rajiv		1	2			3			4		5	6	7			8		9	10	11		12	2	1	3	141	15	16	17				18	19	20	)			21	1
2	YANG Brian			1			2			3		4	5	6			7			8		9			1	0	11		12		13					14	4				
4	OUSEPH Raiiv	1	2		3	4		5	6		7				8	9		10	11		12		13		4	Т	•	15	•	16		17	18	19	20	)	21				

NOTES

Match points will only be recorded as such, and not also as game points.

LEGEND



SAT 7 APR 2018

### **Badminton Mixed Team Event** Quarterfinals



#### **Results**

#### HONDERICH R/TSAI K (CAN) vs SMITH L/WALKER S (ENG)

Women's Double				Match N	umber: XT127
Name	CGA Code Seed	Match	Game 1	Game 2	Game 3
HONDERICH Rachel TSAI Kristen	CAN (7)				
SMITH Lauren WALKER Sarah	ENG (3)				
	Duration* (minutes)				
	Longest rally (seconds)				
	Longest rally (strokes)				
	Average rally (seconds)				
	Average rally (strokes)				
	Shuttles used				

Umpire: WONG David(MAS)

#### Service Judge:SAIRALLY Yassan(MRI)

	_	NDERICH Ra TSAI Krister		SMITH Lauren WALKER Sarah					
	Game 1	Game 2	Game 3	Game 1	Game 2	Game 3			
Total points played									
Total points won									
Most consecutive points									
Match Points									
Game Points									
Points scored without service									
Points scored with service									
Biggest lead									
Biggest come back to win the game									
Service faults									
Penalties. Yellow / Red / Black Card (Score)									
Successful / Unsuccessful challenges									

NOTES

Match points will only be recorded as such, and not also as game points.

Includes breaks during and between games  $\mathbf{XT}$ Mixed Team



SAT 7 APR 2018

# Badminton Mixed Team Event Quarterfinals



#### **Results**

YANG B/LI M (CAN) vs ADCOCK C/ADCOCK G (ENG)

Mixed Double				Match N	umber: XT127
Name	CGA Code Seed	Match	Game 1	Game 2	Game 3
YANG Brian LI Michelle	CAN (7)				
ADCOCK Chris ADCOCK Gabrielle	ENG (3)				
	Duration* (minutes)				
	Longest rally (seconds)				
	Longest rally (strokes)				
	Average rally (seconds)				
	Average rally (strokes)				
	Shuttles used				

Umpire: HOARE Kelly(AUS)

Service Judge:de ALWIS EDIRISINGHE Lakpriya(SRI)

		YANG Brian LI Michelle		ADCOCK Chris ADCOCK Gabrielle					
	Game 1	Game 2	Game 3	Game 1	Game 2	Game 3			
Total points played									
Total points won									
Most consecutive points									
Match Points									
Game Points									
Points scored without service									
Points scored with service									
Biggest lead									
Biggest come back to win the game									
Service faults									
Penalties. Yellow / Red / Black Card (Score)									
Successful / Unsuccessful challenges									

NOTES

Match points will only be recorded as such, and not also as game points.

LEGEND





# Badminton Mixed Team Event Quarterfinals



### Results

### Competition

Match No	XT128
Time	17:31~21:01
Court	1

### **Competition Summary**

		Score	
	Scotland	0 - 3	Malaysia
XD	HALL Adam  MACPHERSON Julie	lost <b>1 - 2</b> 21:14 18:21 15:21	CHAN Peng Soon GOH Liu Ying
MS	MERRILEES Kieran	lost <b>0 - 2</b> 14:21 7:21	LEE Chong Wei
MD	DUNN Alexander HALL Adam	lost <b>0 - 2</b> 10:21 15:21	GOH V Shem TAN Wee Kiong
WS	GILMOUR Kirsty		CHEAH Soniia
WD	O'DONNELL Eleanor  MACPHERSON Julie		HOO Vivian CHOW Mei Kuan

LEG	END								Τ
MD	Men's Doubles	MS	Men's Singles	WD	Women's Doubles	 Not Played	ws	Women's Singles	
XD	Mixed Doubles	XT	Mixed Team						





# Badminton Mixed Team Event Quarterfinals



#### **Results**

## HALL A/MACPHERSON J (SCO) - CHAN PS/GOH LY (MAS) 21-14, 18-21, 15-21

Mixed Double					Match N	umber: XT128
Name	CGA Code Sec	ed	Match	Game 1	Game 2	Game 3
HALL Adam MACPHERSON Julie	SCO (6	5)	1	21	18	15
CHAN Peng Soon GOH Liu Ying	MAS (2	2)	2	14	21	21
	Duration* (minut	tes)	62	18	24	18
	Longest rally (secon	ıds)	32	32	32	28
	Longest rally (strok	es)	41	40	41	29
	Average rally (secon	ıds)	9	9	10	9
	Average rally (strok	(es)	8	8	9	7
	Shuttles us	sed	20	8	8	4

Umpire: SPEIGHT Gail(AUS) Service Judge:BRAMLEY Richard(NZL)

	MAC	HALL Adam CPHERSON			IAN Peng So GOH Liu Yin	
	Game 1	Game 2	Game 3	Game 1	Game 2	Game 3
Total points played	35	39	36	35	39	36
Total points won	21	18	15	14	21	21
Most consecutive points	5	2	2	2	2	5
Match Points						1
Game Points	2				2	
Points scored without service	11	13	10	10	14	10
Points scored with service	10	5	5	4	7	11
Biggest lead	7	1	4	1	5	6
Biggest come back to win the game	1				1	4
Service faults	1					
Penalties. Yellow / Red / Black Card (Score)						
Successful / Unsuccessful challenges	0/0	0/1	0/0	0/1	0/1	0/0

	HALL Adam	Т		2	3				5			П		П	8				T					13					15	16	1	7 18	3 19	20	Г				
1	MACPHERSON Julie	1					4					6	7				П		9	10	11	12					14	ļ								21			
1	CHAN Peng Soon		1					3	T			$\neg$		6			T						10					13	3	П	T	Τ	Т	П					
	GOH Liu Ying					2			1	4	5	T				7	8	9							11	12	2						Т	П	14				
											_			_	_		_	_	_		_		_		_	_		_		_	_	_	_						
	HALL Adam					2					4					6						9						13	14	15	5				ĺ	17			
2	MACPHERSON Julie		1				П		3			П	5				П		7	8				10	11	12	2				Г		Т	16	Г			1	8
	CHAN Peng Soon			2	3					6				8	9						12						14	ļ							18				
	GOH Liu Ying	1					4	5				7				-	10	11					13								1	5 16	6 17	$\Box$			192	0	П
	HALL Adam	Т			3	4	5		Т		7	П	П	П	П		П	9	П	П							11			Г	Γ		П	15	Г				
3	MACPHERSON Julie	1	2				T		6			T		8			T		T	10									12	13	14	1		П			コ		
3	CHAN Peng Soon			1						3		$\neg$			6	7	8				10	11	12	13	14	15	5			П		17	7 18	П			$\neg$		
	GOH Liu Ying						T	2		T		4	5				T		9								Т	16		П	T	T	1	П	19	20	21		

### NOTES

Match points will only be recorded as such, and not also as game points.

#### LEGEND





# Badminton Mixed Team Event Quarterfinals



#### **Results**

MERRILEES Kieran (SCO) - **LEE Chong Wei (MAS) 14-21, 7-21** 

Men's Single				Match N	umber: XT128
Name	CGA Code Seed	Match	Game 1	Game 2	Game 3
MERRILEES Kieran	SCO	0	14	7	
LEE Chong Wei	MAS	2	21	21	
	Duration* (minutes)	38	21	15	
	Longest rally (seconds)	33	33	22	
	Longest rally (strokes)	27	27	20	
	Average rally (seconds)	11	12	11	
	Average rally (strokes)	7	8	7	
	Shuttles used	16	8	8	

Umpire: MUKHERJEE Bikash(NZL)

Service Judge:GUBB Trish(NZL)

	ME	RRILEES Kie	eran	LE	EE Chong W	/ei
	Game 1	Game 2	Game 3	Game 1	Game 2	Game 3
Total points played	35	28		35	28	
Total points won	14	7		21	21	
Most consecutive points	2	1		4	6	
Match Points					1	
Game Points				1		
Points scored without service	9	6		9	6	
Points scored with service	5	1		12	15	
Biggest lead	2	2		7	14	
Biggest come back to win the game				2	2	
Service faults						
Penalties. Yellow / Red / Black Card (Score)						
Successful / Unsuccessful challenges	1/0	0/0		0/0	0/0	

1	MERRILEES Kieran		1	2	2 :	3					T		4			5				6			7	7 8	8		9	T		10	11		12	1:	3	1	4			
١.	LEE Chong Wei	1					2	3	4	5	1	6		7	8		9	10	11		12	13	3		Π.	14		15	16			17			1	8	1	9 2	20	21
2	MERRILEES Kieran	1	Τ	72	2		3	4		Τ	Т	Т	5					Π		6	Γ	Γ	Τ	Τ	Т		П	Т	7	$\neg$			]							

NOTES

Match points will only be recorded as such, and not also as game points.

LEGEND









#### Results

DUNN A/HALL A (SCO) - **GOH VS/TAN WK (MAS)** 10-21, 15-21

Men's Double					Match N	umber: XT128
Name	CGA Code Se	ed	Match	Game 1	Game 2	Game 3
DUNN Alexander HALL Adam	SCO (6	3)	0	10	15	
GOH V Shem TAN Wee Kiong	MAS (2	2)	2	21	21	
	Duration* (minu	tes)	27	12	14	
	Longest rally (secor	nds)	28	28	22	
	Longest rally (strok	(es)	35	35	26	
	Average rally (secor	nds)	7	7	7	
	Average rally (strok	(es)	6	7	6	
	Shuttles u	sed	17	8	9	

Umpire: ROBERTSON Kamasha(TTO)

Service Judge:SPEIGHT Gail(AUS)

	DI	UNN Alexand HALL Adam			GOH V Sher AN Wee Kio	
	Game 1	Game 2	Game 3	Game 1	Game 2	Game 3
Total points played	31	36		31	36	
Total points won	10	15		21	21	
Most consecutive points	1	2		3	5	
Match Points					1	
Game Points				1		
Points scored without service	8	9		8	9	
Points scored with service	2	6		13	12	
Biggest lead		3		11	6	
Biggest come back to win the game					3	
Service faults						
Penalties. Yellow / Red / Black Card (Score)						
Successful / Unsuccessful challenges	0/0	0/0		0/0	0/0	

	DUNN Alexander					2			Τ				4		Г	Γ	Τ	Τ	Т				П	7	7	П							9	10	)		7						
1	HALL Adam		1		Т				Τ		3						5	5 (	ŝ					Τ						8							7						
'	GOH V Shem			2	2				Τ			6					Τ	Ī	ŀ	10	11	12	13	3							18	19	)				7						
	TAN Wee Kiong	1			Т		3	4		5	٦			7	8	9			T					Τ	1	14	15	16	17	1					20	2	1						
	DUNN Alexander		Γ	T	T		3	4		5	 				Τ		Т	T		Т	8		Г	Т	Т	$\neg$	10	11	12			Г	Т	Г	Г	Т	1	4	Т	$\top$	$\top$	$\neg$	1
	DUNN Alexander HALL Adam	1	2	1	Ŧ	4	3	4		5	4					F	6	;	7	4	8		9	F	1	4	10	11	12					13	3		1	4	1	15	7	$\exists$	l
2	1 -	1	2	1		2	3	4	ţ	5							6	3	7	9	8		9		1	12	10	11	12					13	-	7 18	Ť	4	-		202	21	

### NOTES

Match points will only be recorded as such, and not also as game points.

#### LEGEND





SAT 7 APR 2018

# Badminton Mixed Team Event Quarterfinals



### **Results**

GILMOUR Kirsty (SCO) vs CHEAH Soniia (MAS)

Women's Single				Match N	umber: XT128
Name	CGA Code Seed	Match	Game 1	Game 2	Game 3
GILMOUR Kirsty	SCO				
CHEAH Soniia	MAS				
	Duration* (minutes)				
	Longest rally (seconds)				
	Longest rally (strokes)				
	Average rally (seconds)				
	Average rally (strokes)				
	Shuttles used				

Umpire: GUBB Trish(NZL)

#### Service Judge:MUKHERJEE Bikash(NZL)

	G	ILMOUR Kirs	sty	(	CHEAH Sonii	а
	Game 1	Game 2	Game 3	Game 1	Game 2	Game 3
Total points played						
Total points won						
Most consecutive points						
Match Points						
Game Points						
Points scored without service						
Points scored with service						
Biggest lead						
Biggest come back to win the game						
Service faults						
Penalties. Yellow / Red / Black Card (Score)						
Successful / Unsuccessful challenges						

NOTES

Match points will only be recorded as such, and not also as game points.

LEGEND



SAT 7 APR 2018

# Badminton Mixed Team Event Quarterfinals



#### Results

#### O'DONNELL E/MACPHERSON J (SCO) vs HOO V/CHOW MK (MAS)

Women's Double				Match N	umber: XT128
Name	CGA Code Seed	Match	Game 1	Game 2	Game 3
O'DONNELL Eleanor MACPHERSON Julie	SCO (6)				
HOO Vivian CHOW Mei Kuan	MAS (2)				
	Duration* (minutes)				
	Longest rally (seconds)				
	Longest rally (strokes)				
	Average rally (seconds)				
	Average rally (strokes)				
	Shuttles used				

Umpire: BRAMLEY Richard(NZL)

#### Service Judge: ROBERTSON Kamasha (TTO)

		ONNELL Ele CPHERSON		Cł	HOO Vivian HOW Mei Ku	
	Game 1	Game 2	Game 3	Game 1	Game 2	Game 3
Total points played						
Total points won						
Most consecutive points						
Match Points						
Game Points						
Points scored without service						
Points scored with service						
Biggest lead						
Biggest come back to win the game						
Service faults						
Penalties. Yellow / Red / Black Card (Score)						
Successful / Unsuccessful challenges						

NOTES

Match points will only be recorded as such, and not also as game points.

LEGEND





# Badminton Mixed Team Event Semifinals



### Results

### Competition

Match No	XT129
Time	11:01~15:01
Court	1

### **Competition Summary**

		Score	
	India	3 - 1	Singapore
XD	RANKIREDDY Satwik	beat	HEE Yong Kai Terry
	PONNAPPA Ashwini	<b>2 - 0</b> 22:20 21:18	WONG Jia Ying Crystal
MS	KIDAMBI Srikanth	beat <b>2 - 0</b> 21:17 21:14	LOH Kean Yew
MD	RANKIREDDY Satwik	lost	HEE Yong Kai Terry
	SHETTY Chirag Chandrashekhar	<b>1 - 2</b> 21:17 19:21 12:21	CHRISNANTA Danny Bawa
WS	NEHWAL Saina	beat <b>2 - 0</b> 21:8 21:15	YEO Jia Min
WD	PONNAPPA Ashwini		ONG Ren-Ne
	REDDY N. Sikki		WONG Jia Ying Crystal

LEG	END								
MD	Men's Doubles	MS	Men's Singles	WD	Women's Doubles	 Not Played	WS	Women's Singles	
XD	Mixed Doubles	XT	Mixed Team						



# Badminton Mixed Team Event Semifinals



#### Results

## RANKIREDDY S/PONNAPPA A (IND) - HEE Y K T/WONG J Y C (SGP) 22-20, 21-18

Mixed Double				Match N	umber: XT129
Name	CGA Code Seed	Match	Game 1	Game 2	Game 3
RANKIREDDY Satwik PONNAPPA Ashwini	IND (1)	2	22	21	
HEE Yong Kai Terry WONG Jia Ying Crystal	SGP (4)	0	20	18	
	Duration* (minutes)	43	21	21	
	Longest rally (seconds)	34	34	34	
	Longest rally (strokes)	39	39	34	
	Average rally (seconds)	9	9	9	
	Average rally (strokes)	6	7	6	
	Shuttles used	18	13	5	

Umpire: KGABOETSILE Emmanuel(BOT)

#### Service Judge:SAIRALLY Yassan(MRI)

		KIREDDY Sa INAPPA Ash			E Yong Kai T IG Jia Ying C	
	Game 1	Game 2	Game 3	Game 1	Game 2	Game 3
Total points played	42	39		42	39	
Total points won	22	21		20	18	
Most consecutive points	5	2		4	2	
Match Points		2				
Game Points	6					
Points scored without service	12	14		11	14	
Points scored with service	10	7		9	4	
Biggest lead	10	3			1	
Biggest come back to win the game		1				
Service faults						
Penalties. Yellow / Red / Black Card (Score)						
Successful / Unsuccessful challenges	0/0	0/0		0/0	0/0	

	RANKIREDDY Satwik						5									12			-	14				1	7					19	)									2	1 22
1	PONNAPPA Ashwini	1	2	3	4				6	7	8	9	10	11	1		1	13			1	5 1	6	Г			Т	18	3						20						
'	HEE Yong Kai Terry					1									3				5				7						11							16	17	18	192		
	WONG Jia Ying Crystal							2									4				6	1			8	8 9	10	0			12	13	14	15							

	RANKIREDDY Satwik				2				5		П		7	8	9			Т	1	1		1	3					16			181	9 20		
2	PONNAPPA Ashwini	1				- ;	3 4	4			6						10				12					14	15		17					21
-	HEE Yong Kai Terry					3				5						7				10	)		12	2 13	14				16				18	$\neg$
	WONG Jia Ying Crystal		11	2				4	.   _			16							9			11					115	5		17	1			$\neg$

### NOTES

Match points will only be recorded as such, and not also as game points.

#### LEGEND





# Badminton Mixed Team Event Semifinals



#### Results

**KIDAMBI Srikanth (IND)** - LOH Kean Yew (SGP) **21-17, 21-14** 

Men's Single				Match N	umber: XT129
Name	CGA Code Seed	Match	Game 1	Game 2	Game 3
KIDAMBI Srikanth	IND	2	21	21	
LOH Kean Yew	SGP	0	17	14	
	Duration* (minutes)	39	19	18	
	Longest rally (seconds)	31	24	31	
	Longest rally (strokes)	34	25	34	
	Average rally (seconds)	9	9	10	
	Average rally (strokes)	7	7	7	
	Shuttles used	14	7	7	

Umpire: ISMAIL Nazib(BAN)

Service Judge:de ALWIS EDIRISINGHE Lakpriya(SRI)

	KIE	DAMBI Srika	nth	L	OH Kean Ye	•W
	Game 1	Game 2	Game 3	Game 1	Game 2	Game 3
Total points played	38	35		38	35	
Total points won	21	21		17	14	
Most consecutive points	5	7		5	2	
Match Points		2				
Game Points	1					
Points scored without service	8	8		7	8	
Points scored with service	13	13		10	6	
Biggest lead	9	7			5	
Biggest come back to win the game		5				
Service faults						
Penalties. Yellow / Red / Black Card (Score)						
Successful / Unsuccessful challenges	0/0	0/0		0/0	0/0	

1	KIDAMBI Srikanth	1		2	3	4	ı	Т		1	5	П	6		7	8	9	10		11	12	2 1	3 1	4	15	16	5	Τ	Τ	Τ				17	1	Γ		Τ	1	18	19	20	21	
'	LOH Kean Yew		1		П		72	2	3 4	4		5		6					7		П			Т			8	6	1	0 1	11	12	13		14	115	5 1	6 1	7				Π	
2	KIDAMBI Srikanth	1		2	П	Т		T	3 4	4	Т	П		5				6	7	8	9	1	0 1	1	12	13	3	1	41	5		16	17	18	19	•	2	0	72	21				
																$\overline{}$																												

NOTES

Match points will only be recorded as such, and not also as game points.

LEGEND





## Badminton Mixed Team Event



**Semifinals** 

#### Results

## RANKIREDDY S/SHETTY CC (IND) - **HEE Y K T/CHRISNANTA D B (SGP)** 21-17, 19-21, 12-21

Men's Double				_	Match N	lumber: XT129
Name	CGA Code	Seed	Match	Game 1	Game 2	Game 3
RANKIREDDY Satwik SHETTY Chirag Chandrashekhar	IND	(1)	1	21	19	12
HEE Yong Kai Terry CHRISNANTA Danny Bawa	SGP	(4)	2	17	21	21
	Duration* (	minutes)	56	17	20	16
	Longest rally (s	seconds)	34	27	34	21
	Longest rally	(strokes)	30	30	24	21
	Average rally (s	seconds)	8	9	9	8
	Average rally	(strokes)	7	7	7	7
	Shutt	tles used	22	9	6	7

Umpire: SOOKDEO Shaun(TTO)

#### Service Judge:WONG David(MAS)

		KIREDDY S Chirag Chand			E Yong Kai 1 NANTA Danr	
	Game 1	Game 2	Game 3	Game 1	Game 2	Game 3
Total points played	38	40	33	38	40	33
Total points won	21	19	12	17	21	21
Most consecutive points	3	2		4	2	2
Match Points						1
Game Points	3				3	
Points scored without service	12	14	12	11	15	12
Points scored with service	9	5		6	6	9
Biggest lead	6		1	1	3	9
Biggest come back to win the game	1					1
Service faults	1	1				1
Penalties. Yellow / Red / Black Card (Score)						
Successful / Unsuccessful challenges	1/0	1/1	0/0	0/0	0/0	0/0

	RANKIREDDY Satwik	Τ			2	3		T	5	5 6	6			8	9	10	T	Т	1	12	13			Τ					16	17	18	19			T	21		
1	SHETTY Chirag Chandrashekhar		1					4				7					1	11			П	1	41	5									2	0				
'	HEE Yong Kai Terry	1					3				5						7				П	9											15					
	CHRISNANTA Danny Bawa			2				Π.	4				6						8		П			1	01	1 12	2 13	14	1					16	6 17	1		
	,																																					
	RANKIREDDY Satwik			1			П	3 4	4	Т	Т	Τ	6				8	П		T.	10		Т	Т		13	3	П	Г					17	7		П	Π
2	SHETTY Chirag Chandrashekhar					2	П		Т		5				7				9		П	1	1 1	2					14	15	16					18	19	
-	HEE Yong Kai Terry	1	2				4					7				9			1	11	П			1	3 14	4						17	18 1	9				21
	CHRISNANTA Danny Bawa				3				5	5 6	6			8			1	10				12					15	16	ò						20			

	RANKIREDDY Satwik			2				Γ		4					6					8				1	0				Т	Т	12	4	
١,	SHETTY Chirag Chandrashekhar	1					3						5				7						9		Т			1	1	Т	П		
`	HEE Yong Kai Terry				2	3					6	7				9					12	13			1	5 1	6 17	7			П	20	21
	CHRISNANTA Danny Bawa		1					4	5					8				10	11				•	14					1	8 19	3		

### NOTES

Match points will only be recorded as such, and not also as game points.

#### LEGEND



## Badminton Mixed Team Event Semifinals



#### Results

NEHWAL Saina (IND) - YEO Jia Min (SGP) 21-8, 21-15

Women's Single Match Number: XT129

Tromon o omigio				matonii	u
Name	CGA Code Seed	Match	Game 1	Game 2	Game 3
NEHWAL Saina	IND	2	21	21	
YEO Jia Min	SGP	0	8	15	
	Duration* (minutes)	39	15	23	
	Longest rally (seconds)	36	32	36	
	Longest rally (strokes)	26	26	26	
	Average rally (seconds)	11	11	12	
	Average rally (strokes)	7	7	8	
	Shuttles used	14	5	9	

Umpire: TAN AI TENG Kristil(MAS)

Service Judge:ZUO Justin(NZL)

	N	EHWAL Sai	na		YEO Jia Mir	ı
	Game 1	Game 2	Game 3	Game 1	Game 2	Game 3
Total points played	29	36		29	36	
Total points won	21	21		8	15	
Most consecutive points	5	3		1	2	
Match Points		1				
Game Points	2					
Points scored without service	6	11		6	11	
Points scored with service	15	10		2	4	
Biggest lead	13	7				
Biggest come back to win the game						
Service faults						
Penalties. Yellow / Red / Black Card (Score)						
Successful / Unsuccessful challenges	0/0	0/1		0/0	1/0	

1	NEHWAL Saina	1	2		3		4	5	∣€	6 ∣'	7	8			!	9 ∣1	10	11	ı		-   '	12		13	14	1	1	5 1	6 1	۱7	18	19	20	)	2	.1							
'	YEO Jia Min					1			Τ				2	2 3	3				4		5		6			7	<b>'</b>							8									
																																											_
2	NEHWAL Saina	1	Π	2	2		3	Ι	74	4	П	5		16	3   3	7	Т	8	9	1	0	11				1	2 1	3 1	4 1	15		16		17	7 1	8	Т	П	19	9	2	20 2	21

NOTES

Match points will only be recorded as such, and not also as game points.

LEGEND



# Badminton Mixed Team Event Semifinals



# **Results**

PONNAPPA A/REDDY NS (IND) vs ONG R N/WONG J Y C (SGP)

Women's Double					Match N	umber: XT129
Name	CGA Code	Seed	Match	Game 1	Game 2	Game 3
PONNAPPA Ashwini REDDY N. Sikki	IND	(1)				
ONG Ren-Ne WONG Jia Ying Crystal	SGP	(4)				
	Duration* (m	inutes)				
	Longest rally (se	conds)				
	Longest rally (s	trokes)				
	Average rally (se	conds)				
	Average rally (s	trokes)				
	Shuttle	s used				

Umpire: ROBERTSON Kamasha(TTO)

### Service Judge: MUKHERJEE Bikash (NZL)

		NNAPPA Ash EDDY N. Sil			e Crystal	
	Game 1	Game 2	Game 3	Game 1	Game 2	Game 3
Total points played						
Total points won						
Most consecutive points						
Match Points						
Game Points						
Points scored without service						
Points scored with service						
Biggest lead						
Biggest come back to win the game						
Service faults						
Penalties. Yellow / Red / Black Card (Score)						
Successful / Unsuccessful challenges						

NOTES

Match points will only be recorded as such, and not also as game points.

LEGEND





# Badminton Mixed Team Event Semifinals



# Results

# Competition

Match No	XT130
Time	17:31~21:31
Court	1

# **Competition Summary**

		Score	
	England	0 - 3	Malaysia
MD	LANGRIDGE Chris	lost	GOH V Shem
	ELLIS Marcus	<b>0 - 2</b> 9:21 11:21	TAN Wee Kiong
WS	BIRCH Chloe	lost <b>1 - 2</b> 17:21 21:15 18:21	CHEAH Soniia
MS	OUSEPH Rajiv	lost <b>0 - 2</b> 18:21 16:21	LEE Chong Wei
WD	SMITH Lauren		HOO Vivian
	WALKER Sarah	<del></del>	CHOW Mei Kuan
XD	ADCOCK Chris ADCOCK Gabrielle		CHAN Peng Soon GOH Liu Ying

LEC	SEND								
MD	Men's Doubles	MS	Men's Singles	WD	Women's Doubles	 Not Played	ws	Women's Singles	
XD	Mixed Doubles	ХT	Mixed Team						









# **Results**

# LANGRIDGE C/ELLIS M (ENG) - GOH VS/TAN WK (MAS) 9-21, 11-21

Men's Double				Match N	lumber: XT130
Name	CGA Code See	d Match	Game 1	Game 2	Game 3
LANGRIDGE Chris ELLIS Marcus	ENG (3)	0	9	11	
GOH V Shem TAN Wee Kiong	MAS (2)	2	21	21	
	Duration* (minute	s) 34	16	16	
	Longest rally (second	s) 27	25	27	
	Longest rally (stroke	s) 33	31	33	
	Average rally (second	s) 8	8	8	
	Average rally (stroke	s) 7	9	6	
	Shuttles us	ed 13	8	5	

Umpire: VAN-DER-MERWE Andre(RSA)

### Service Judge: UPADHYE Vrushali(IND)

		NGRIDGE C ELLIS Marcu		GOH V Shem TAN Wee Kiong								
	Game 1	Game 2	Game 3	Game 1	Game 2	Game 3						
Total points played	30	32		30	32							
Total points won	9	11		21	21							
Most consecutive points	1	1		4	4							
Match Points					3							
Game Points				2								
Points scored without service	8	9		8	9							
Points scored with service	1	2		13	12							
Biggest lead				12	11							
Biggest come back to win the game												
Service faults				1								
Penalties. Yellow / Red / Black Card (Score)												
Successful / Unsuccessful challenges	0/0	0/0		0/0	1/0							

1	LANGRIDGE Chris ELLIS Marcus			1	H	2	F	H		H		3		4			5						6	+	7	8	-			9		
'	GOH V Shem				3								9					12	13	14	15	16					18	19	20			
	TAN Wee Kiong	1	2	2			4	5	6	7	8		1		10	11	1						1	17							21	
	•	•								_		•	•	•							_											
	LANGRIDGE Chris		T	T	1	T	T	T	T	T	3										6				8		_		_	1	10 1	1
2	LANGRIDGE Chris ELLIS Marcus		-	Ī	1			2			3			4	5						6		7	-	8		1	9			10 1	1
2					1	4	5	2			3	8	9	4			11					15	7			17	18		19		101	1 21

# NOTES

Match points will only be recorded as such, and not also as game points.

#### LEGEND



# Badminton Mixed Team Event Semifinals



7

# **Results**

BIRCH Chloe (ENG) - **CHEAH Soniia (MAS)** 17-21, 21-15, 18-21

7

18

Women's Single				Match N	umber: XT130
Name	CGA Code Seed	Match	Game 1	Game 2	Game 3
BIRCH Chloe	ENG	1	17	21	18
CHEAH Soniia	MAS	2	21	15	21
	Duration* (minutes)	70	21	22	24
	Longest rally (seconds)	33	33	25	30
	Longest rally (strokes)	28	25	20	28
	Average rally (seconds)	10	10	10	10

Average rally (strokes)

Shuttles used

Umpire: YUH-CHERNG Ting(SGP)

Service Judge:SEMUGABI Harriet(UGA)

7

	BIRCH Chloe CHEAH Sor										
	Game 1	Game 2	Game 3	Game 1	Game 2	Game 3					
Total points played	38	36	39	38	36	39					
Total points won	17	21	18	21	15	21					
Most consecutive points	5	5	3	4	3	5					
Match Points						1					
Game Points		1		2							
Points scored without service	10	8	10	10	7	11					
Points scored with service	7	13	8	11	8	10					
Biggest lead	6	7	1	4	1	5					
Biggest come back to win the game		1		6		1					
Service faults											
Penalties. Yellow / Red / Black Card (Score)											
Successful / Unsuccessful challenges	0/1	0/0	0/2	0/0	1/0	0/1					

1	BIRCH Chloe	1	2	3	4	5	6	_	7	2	8	_		9	Ι,	Ι,	1	0 1	1 12	_	_	40	44	_	13	104	44	- 4	24-	14	-	15	16	-	17	_
	CHEAH Soniia							1	_	2		3	4		5   6	)   /				8	9	10	11	12	1	3	4 1	5 11	0 1 /		18		19	20	2	.1
2	BIRCH Chloe		1	2	3	4			Т	П	5	Т	6	7 8	3	Т	9	Т	10	11	12	13	14	15	1	16		17	7 18	19	П	Т	20	0 21		
	CHEAH Soniia	1					2	3	4	5		6			7	7 8		9						1	10	1	1 1:	2			13	14	15			
3	BIRCH Chloe		1			2	3		4	5			6		7	7	8	9	10	)		11		12 1	13							15	16 17	7	18	
	CHEAH Soniia	1		2	3			4	П		5	6	T.	7 8	3	9	Т		П	10	11		12	П	1	13 1	4 1	5 1 (	6 17	18				19	7	20 21

NOTES

Match points will only be recorded as such, and not also as game points.

LEGEND









# **Results**

OUSEPH Rajiv (ENG) - **LEE Chong Wei (MAS)** 18-21, 16-21

Men's Single				Match N	umber: XT130
Name	CGA Code Seed	Match	Game 1	Game 2	Game 3
OUSEPH Rajiv	ENG	0	18	16	
LEE Chong Wei	MAS	2	21	21	
	Duration* (minutes)	48	23	24	
	Longest rally (seconds)	54	54	49	
	Longest rally (strokes)	43	40	43	
	Average rally (seconds)	12	12	12	
	Average rally (strokes)	8	8	8	
	Shuttles used	20	10	10	

Umpire: TURNER David(AUS)

Service Judge:SPEIGHT Gail(AUS)

	C	OUSEPH Raj	iv	LE	EE Chong W	/ei
	Game 1	Game 2	Game 3	Game 1	Game 2	Game 3
Total points played	39	37		39	37	
Total points won	18	16		21	21	
Most consecutive points	3	3		4	3	
Match Points					1	
Game Points				3		
Points scored without service	12	10		12	10	
Points scored with service	6	6		9	11	
Biggest lead	2			6	6	
Biggest come back to win the game				2		
Service faults						
Penalties. Yellow / Red / Black Card (Score)						
Successful / Unsuccessful challenges	0/0	1/0		0/1	0/0	

1	OUSEPH Rajiv	Π		1	2	3	4		5	Т	6	П		7				Т	8	П	9	1	0	Τ	11		121	3	14	<i>\</i>	15 1	6	17	18
'	LEE Chong Wei	1	2					3	4	5	;   T	6	7		8	9	101	112	2	13		14	15	5 16		17		18	3	19		20		21
2	OUSEPH Rajiv		1			2	3		4		5		6	7				8				9 1	0 1	1 12		13		14	15	·	16			
-	LEE Chong Wei	1		2	3			4	5	6	;	7			8	9	101	1	12	13	14				15		161	7		18	1	9 20	21	

NOTES

Match points will only be recorded as such, and not also as game points.

LEGEND



# Carrara Sports Hall 2

SUN 8 APR 2018

# **Badminton Mixed Team Event Semifinals**



# **Results**

# SMITH L/WALKER S (ENG) vs HOO V/CHOW MK (MAS)

Women's Double				Match N	umber: XT130
Name	CGA Code Seed	Match	Game 1	Game 2	Game 3
SMITH Lauren WALKER Sarah	ENG (3)				
HOO Vivian CHOW Mei Kuan	MAS (2)				
	Duration* (minutes	s)			
	Longest rally (seconds	5)			
	Longest rally (strokes	;)			
	Average rally (seconds	s)			
	Average rally (strokes	s)			
	Shuttles use	d			

Umpire: BARVE Sudip(IND) Service Judge:TEMPLE Stephen(WAL)

		SMITH Laure /ALKER Sara		Cł	HOO Vivian HOW Mei Ku	
	Game 1	Game 2	Game 3	Game 1	Game 2	Game 3
Total points played						
Total points won						
Most consecutive points						
Match Points						
Game Points						
Points scored without service						
Points scored with service						
Biggest lead						
Biggest come back to win the game						
Service faults						
Penalties. Yellow / Red / Black Card (Score)						
Successful / Unsuccessful challenges						

# NOTES

Match points will only be recorded as such, and not also as game points.

Includes breaks during and between games  $\mathbf{XT}$ Mixed Team



# Badminton Mixed Team Event Semifinals



# **Results**

ADCOCK C/ADCOCK G (ENG) vs CHAN PS/GOH LY (MAS)

Mixed Double				Match N	lumber: XT130
Name	CGA Code Seed	Match	Game 1	Game 2	Game 3
ADCOCK Chris ADCOCK Gabrielle	ENG (3)				
CHAN Peng Soon GOH Liu Ying	MAS (2)				
	Duration* (minutes)				
	Longest rally (seconds)				
	Longest rally (strokes)				
	Average rally (seconds)				
	Average rally (strokes)				
	Shuttles used				

Umpire: MARTIN Kelvin(BAR) Service Judge: PILVEN Greg(AUS)

	I	DCOCK Chr			IAN Peng So GOH Liu Ying	
	Game 1	Game 2	Game 3	Game 1	Game 2	Game 3
Total points played						
Total points won						
Most consecutive points						
Match Points						
Game Points						
Points scored without service						
Points scored with service						
Biggest lead						
Biggest come back to win the game						
Service faults						
Penalties. Yellow / Red / Black Card (Score)						
Successful / Unsuccessful challenges						

# NOTES

Match points will only be recorded as such, and not also as game points.

#### LEGEND





# Badminton Mixed Team Event Bronze Medal Match



# **Results**

# Competition

Match No	XT131
Time	11:01~15:01
Court	1

# **Competition Summary**

		Score	
	Singapore	0 - 3	England
XD	HEE Yong Kai Terry WONG Jia Ying Crystal	lost <b>1 - 2</b> 21:16 19:21 18:21	ELLIS Marcus SMITH Lauren
MS	LOH Kean Yew	lost <b>1 - 2</b> 22:20 15:21 23:25	OUSEPH Rajiv
MD	HEE Yong Kai Terry CHRISNANTA Danny Bawa	lost <b>1 - 2</b> 9:21 21:19 13:21	LANGRIDGE Chris ELLIS Marcus
WS	YEO Jia Min		BIRCH Chloe
WD	ONG Ren-Ne WONG Jia Ying Crystal		SMITH Lauren WALKER Sarah

LEG	END								
MD	Men's Doubles	MS	Men's Singles	WD	Women's Doubles	 Not Played	WS	Women's Singles	
XD	Mixed Doubles	XT	Mixed Team						



# Badminton Mixed Team Event Bronze Medal Match



# **Results**

# HEE Y K T/WONG J Y C (SGP) - **ELLIS M/SMITH L (ENG) 21-16, 19-21, 18-21**

Mixed Double					Match N	umber: XT131
Name	CGA Code	Seed	Match	Game 1	Game 2	Game 3
HEE Yong Kai Terry WONG Jia Ying Crystal	Code         Seed         Match         Game 1         Game 2         Game 3           erry         SGP         (4)         1         21         19         18           ENG         (3)         2         16         21         21           Duration* (minutes)         64         17         20         24           Longest rally (seconds)         51         25         32         51           Longest rally (strokes)         56         26         35         56           Average rally (seconds)         9         9         9         9	18				
ELLIS Marcus SMITH Lauren	ENG	(3)	2	16	21	21
	Duration* (min	nutes)	64	17	20	24
	Longest rally (sec	conds)	51	25	32	51
	Longest rally (st	rokes)	56	26	35	56
	3 , ( , )	9				
	Average rally (st	rokes)	7	7	7	7
	ENG (3)   2   16   21	9				

Umpire: WONG David(MAS)

### Service Judge:SOOKDEO Shaun(TTO)

		E Yong Kai T IG Jia Ying C		_	LLIS Marcu MITH Laure	. •
	Game 1	Game 2	Game 3	Game 1	Game 2	Game 3
Total points played	37	40	39	37	40	39
Total points won	21	19	18	16	21	21
Most consecutive points	3	2	2	1	3	3
Match Points						2
Game Points	3				2	
Points scored without service	13	11	12	12	12	12
Points scored with service	8	8	6	4	9	9
Biggest lead	6	1	2	2	4	3
Biggest come back to win the game	2				1	2
Service faults						
Penalties. Yellow / Red / Black Card (Score)						
Successful / Unsuccessful challenges	0/0	0/0	0/0	1/0	0/0	0/0

	HEE Yong Kai Terry	Т			12	2		Т		Т		П	Τ:	7	Т		9					1	2						17		$\top$		20				
1	WONG Jia Ying Crystal	1		T		T	T	3	3 4	1 !	5	6	T		1	8		Т		10	11		T	13	14	15	16			1	181	19				21	
1	ELLIS Marcus	Т	1	2			T	T		T		1	5		T	Τ.	7	Т		П		10			П	П		12			$\top$	14	1				
	SMITH Lauren				T	3	3 4			Т				- (	3			8	9				1	1						13				15	16		
		_	_					_																	_				_							_	
	HEE Yong Kai Terry	Т		Т	Τ		2	: [		Т		Т	1	5 6	3 T			Т	8	9	10						12	13			$\top$	15	16				
2	HEE Yong Kai Terry WONG Jia Ying Crystal	1		T	T	T		T	T	1	3 .	4	T		T	1	7	Т						11		П					14				17	18	٦
2	ELLIS Marcus	Т		T			T	5	5 6	3		T	T		1	8		Т				111	2 1:	3	Г	П			16	17	$\top$	$\top$		19			٦
	SMITH Lauren		4	1		3 4	•			_		٠.	7		_		9	10	1					1	1/	15					14	18				2	n

	HEE Yong Kai Terry	1				3				1		5		)			13	3   1	9	10						- [1	2	3	14						16	- 1			18	4
2	WONG Jia Ying Crystal	1	2					4							7	7								1	1								15			ŀ	17			
٦	ELLIS Marcus			1	2				4	5	6	7	Т	Т			9 🗆								1	3								17			1	9 20	)	П
	SMITH Lauren						3							8	3						10	11	12	2						14	15	16			•	18				21

# NOTES

Match points will only be recorded as such, and not also as game points.

#### LEGEND





# Badminton Mixed Team Event Bronze Medal Match



# **Results**

LOH Kean Yew (SGP) - **OUSEPH Rajiv (ENG)** 22-20, 15-21, 23-25

Men's Single				Match N	umber: XT131
Name	CGA Code Seed	Match	Game 1	Game 2	Game 3
LOH Kean Yew	SGP	1	22	15	23
OUSEPH Rajiv	ENG	2	20	21	25
	Duration* (minutes)	68	22	17	26
	Longest rally (seconds)	33	32	33	26
	Longest rally (strokes)	32	31	32	26
	Average rally (seconds)	11	11	11	11
	Average rally (strokes)	8	8	8	9
	Shuttles used	17	Q	1	5

Umpire: TAYLOR Susan(AUS) Service Judge: SAIRALLY Yassan(MRI)

	L	OH Kean Ye	w	C	USEPH Raj	iv
	Game 1	Game 2	Game 3	Game 1	Game 2	Game 3
Total points played	42	36	48	42	36	48
Total points won	22	15	23	20	21	25
Most consecutive points	2	2	3	3	3	4
Match Points			4			1
Game Points	2				1	
Points scored without service	13	9	12	12	10	12
Points scored with service	9	6	11	8	11	13
Biggest lead	2	1	5	4	7	2
Biggest come back to win the game	4				1	5
Service faults						
Penalties. Yellow / Red / Black Card (Score)						
Successful / Unsuccessful challenges	0/0	0/1	0/0	0/0	0/0	0/0

1	LOH Kean Yew	1	2					3	4		5		6	7		8	3			9	•		10		11	12	2	13	14	15		16	17	18			19		20	1	21 2	22
'	OUSEPH Rajiv			1	2	3	4			5		6		I	7	8	9	1	01	1	1:	2 1:	3	14			15	5			16				17	18		19	2	20		
																														_												
2	LOH Kean Yew	1					2			3			4		5	6				7	7   8	3   9	1		10	11		12		13		14	15									
_	OUSEPH Rajiv		1	2	3	4		5	6		7	8		9		1	01	11	2 1	3			14	15			16	5	17		18			19	20	21						
	LOH Kean Yew		1	2	3				4	5		6	7		8	9	1	0 1	11:	2		Т			13	14	4		15			16	17	18	19			- 1	20	2	21	٦
2	OUSEPH Rajiv	1				2	3	4			5			6		7	7			8	3 9	1 1	0 11	12	:		13	14		15	16					17	18	19	7	20	7	21
3	LOH Kean Yew	22	2	23	3																																•					_
	OUSEPH Raily	1	22	2	2:	224	25	1																																		

### NOTES

Match points will only be recorded as such, and not also as game points.

#### LEGEND



# Badminton Mixed Team Event Bronze Medal Match



# **Results**

# HEE Y K T/CHRISNANTA D B (SGP) - LANGRIDGE C/ELLIS M (ENG) 9-21, 21-19, 13-21

Men's Double					Match N	umber: XT131
Name	CGA Code	Seed	Match	Game 1	Game 2	Game 3
HEE Yong Kai Terry CHRISNANTA Danny Bawa	SGP	(4)	1	9	21	13
LANGRIDGE Chris ELLIS Marcus	ENG	(3)	2	21	19	21
	Duration* (ı	minutes)	69	16	26	23
	Longest rally (s	econds)	45	31	45	35
	Longest rally (	(strokes)	49	38	49	39
	Average rally (s	econds)	10	9	11	11
	Average rally (	(strokes)	9	8	9	10
	Shutt	les used	20	6	6	8

Umpire: GUBB Trish(NZL)

### Service Judge: UPADHYE Vrushali (IND)

		E Yong Kai T NANTA Danr			NGRIDGE C	
	Game 1	Game 2	Game 3	Game 1	Game 2	Game 3
Total points played	30	40	34	30	40	34
Total points won	9	21	13	21	19	21
Most consecutive points	2	3	1	6	1	4
Match Points						1
Game Points		3		2		
Points scored without service	7	13	10	7	12	11
Points scored with service	2	8	3	14	7	10
Biggest lead		4		12	1	8
Biggest come back to win the game		1				
Service faults						
Penalties. Yellow / Red / Black Card (Score)						
Successful / Unsuccessful challenges	1/0	2/0	0/0	0/0	0/0	0/1

	HEE Yong Kai Terry			'	- 1		- 1		3	- 1			- 1	- 1					1	10	6			1							9		1									
1	CHRISNANTA Danny Bawa				2						Π.	4										Т					8															
l '	LANGRIDGE Chris	1	П			3	3 /	4					7	8	9	10	11	12	13	3							Т	18	19	20												
	ELLIS Marcus			2	2					5 (	6												14	11	5 1 (	6 1	7					21										
	HEE Yong Kai Terry	Т	1	1	Т	Т	1	3	T	Т	Т	Т				8			Г	l	10	11		Τ		Т	Т	Т	14			Г	Г	Т	Τ	1	9	$\top$	$\top$	$\top$	Т	72
2	HEE Yong Kai Terry CHRISNANTA Danny Bawa	-	1		2	2		3	7	4 !	5	6	7			8			9	F	10	11			12	2 1	3		14	_	15	16	17	7 18	3	1	19	Ŧ	2	0	Ŧ	- 2
2		1	1	l	2	_	3	3		4 !	5	6		5	6	8			9	9		11			12	2 1	-	2 13	Ė	_	15	16	17	7 18	3 1:	Ť	19	<b>T</b>	2	-	8 1	9
2	CHRISNANTA Danny Bawa	1	1	2	,	_			4	4 :	5	6		5	6	8	7	8	9	9		011		) 1 °		2 1	-	2 13	Ė	_		16	17	718	_	Ť		16 1		-	81	9

Г		HEE Yong Kai Terry						2								4	5					7	8					10					13		
	2	CHRISNANTA Danny Bawa		1										3			П			6						9			П	11	12				٦
	3	LANGRIDGE Chris	1						5	6	7	8	9	Π				11	1 12	2				14	15				18				- 2	20 2 <sup>-</sup>	1
		ELLIS Marcus			2	3	4								10	0					13						16 1	7				19			

# NOTES

Match points will only be recorded as such, and not also as game points.

#### LEGEND





### Carrara Sports Hall 2

MON 9 APR 2018

# Badminton Mixed Team Event Bronze Medal Match



# **Results**

YEO Jia Min (SGP) vs BIRCH Chloe (ENG)

Women's Single				Match N	umber: XT131
Name	CGA Code Seed	Match	Game 1	Game 2	Game 3
YEO Jia Min	SGP				
BIRCH Chloe	ENG				
	Duration* (minutes)				
	Longest rally (seconds)				
	Longest rally (strokes)				
	Average rally (seconds)				
	Average rally (strokes)				
	Shuttles used				

Umpire: BARVE Sudip(IND) Service Judge: ISMAIL Nazib(BAN)

		YEO Jia Min	Ì		BIRCH Chloe	е
	Game 1	Game 2	Game 3	Game 1	Game 2	Game 3
Total points played						
Total points won						
Most consecutive points						
Match Points						
Game Points						
Points scored without service						
Points scored with service						
Biggest lead						
Biggest come back to win the game						
Service faults						
Penalties. Yellow / Red / Black Card (Score)						
Successful / Unsuccessful challenges						

NOTES

Match points will only be recorded as such, and not also as game points.

LEGEND



### Carrara Sports Hall 2

MON 9 APR 2018

# Badminton Mixed Team Event Bronze Medal Match



# **Results**

ONG R N/WONG J Y C (SGP)  $\,$  vs  $\,$  SMITH L/WALKER S (ENG)  $\,$ 

Women's Double					Match N	umber: XT131
Name	CGA Code Se	eed	Match	Game 1	Game 2	Game 3
ONG Ren-Ne WONG Jia Ying Crystal	SGP (	4)				
SMITH Lauren WALKER Sarah	ENG (	3)				
	Duration* (minu	ıtes)				
	Longest rally (seco	nds)				
	Longest rally (stro	kes)				
	Average rally (seco	nds)				
	Average rally (stro	kes)				
	Shuttles u	used				

Umpire: TAN AI TENG Kristil(MAS)

### Service Judge: KGABOETSILE Emmanuel (BOT)

		ONG Ren-Ne IG Jia Ying C			SMITH Laure /ALKER Sara	
	Game 1	Game 2	Game 3	Game 1	Game 2	Game 3
Total points played						
Total points won						
Most consecutive points						
Match Points						
Game Points						
Points scored without service						
Points scored with service						
Biggest lead						
Biggest come back to win the game						
Service faults						
Penalties. Yellow / Red / Black Card (Score)						
Successful / Unsuccessful challenges						

NOTES

Match points will only be recorded as such, and not also as game points.

LEGEND





# Badminton Mixed Team Event Gold Medal Match



# **Results**

# Competition

Match No	XT132
Time	17:31~21:31
Court	1

# **Competition Summary**

		Score	
	India	3 - 1	Malaysia
XD	RANKIREDDY Satwik	beat <b>2 - 1</b>	CHAN Peng Soon
	PONNAPPA Ashwini	21:14 15:21 21:15	GOH Liu Ying
MS	KIDAMBI Srikanth	beat	LEE Chong Wei
		<b>2 - 0</b> 21:17 21:14	
MD	RANKIREDDY Satwik	lost	GOH V Shem
	SHETTY Chirag Chandrashekhar	<b>0 - 2</b> 15:21 20:22	TAN Wee Kiong
ws	NEHWAL Saina	beat	CHEAH Soniia
		<b>2 - 1</b> 21:11 19:21 21:9	
WD	REDDY N. Sikki		HOO Vivian
	PONNAPPA Ashwini		CHOW Mei Kuan

LEG	END								
MD	Men's Doubles	MS	Men's Singles	WD	Women's Doubles	 Not Played	ws	Women's Singles	
XD	Mixed Doubles	XT	Mixed Team						





# Badminton Mixed Team Event Gold Medal Match



# **Results**

# **RANKIREDDY S/PONNAPPA A (IND)** - CHAN PS/GOH LY (MAS) 21-14, 15-21, 21-15

Mixed Double				Match N	umber: XT132
Name	CGA Code Seed	Match	Game 1	Game 2	Game 3
RANKIREDDY Satwik PONNAPPA Ashwini	IND (1)	2	21	15	21
CHAN Peng Soon GOH Liu Ying	MAS (2)	1	14	21	15
	Duration* (minutes)	68	19	21	25
	Longest rally (seconds)	37	23	37	28
	Longest rally (strokes)	44	19	44	22
	Average rally (seconds)	10	10	10	11
	Average rally (strokes)	7	7	7	7
	Shuttles used	17	5	6	6

Umpire: MARTIN Kelvin(BAR)

### Service Judge:YUH-CHERNG Ting(SGP)

		KIREDDY Sa INAPPA Ash			IAN Peng So GOH Liu Yin	
	Game 1	Game 2	Game 3	Game 1	Game 2	Game 3
Total points played	35	36	36	35	36	36
Total points won	21	15	21	14	21	15
Most consecutive points	3	2	7	2	3	2
Match Points			1			
Game Points	3				2	
Points scored without service	11	10	10	10	11	9
Points scored with service	10	5	11	4	10	6
Biggest lead	8	1	6		7	5
Biggest come back to win the game			5		1	
Service faults		1			2	
Penalties. Yellow / Red / Black Card (Score)						
Successful / Unsuccessful challenges	0/0	0/0	0/0	0/0	0/0	0/0

	RANKIREDDY Satwik				3	4						Т			9					1	13		Т		15				1	8 19	920	0		
1	PONNAPPA Ashwini	1	2					- 1	5	6 7	7 8	3					10	11	12			1	14				16	17			Т			21
1	CHAN Peng Soon			1		T			T		T	-	1 5	6						8			ŀ	10				1	2	Т	Т			
	GOH Liu Ying					T	2	3	T		1	T		Г		7					!	9	1	T		11			T	Т	Т	13	14	
	•	<u> </u>		•									•	•		•																•		
	RANKIREDDY Satwik			2					Π.	4		П								8								111	2	T	Т	14		
2	PONNAPPA Ashwini	1				3			T			T		5	6	7							T	9	10				T	13	3			15
2	CHAN Peng Soon				2	T			T	(	6 7	7 8	3 9	Г						1	131	141	15	T					1	8	Т		20	
	GOH Liu Ying		1				3	4	5			1					10	11	12				T	T		16	17		T	T	19	9		2
	-																														-			
	RANKIREDDY Satwik				2	3			Т		1	5				7												1	61	7	Т			20 2
_	PONNAPPA Ashwini		1			T	T		٦,	4	T	$\top$	6	T						8	9 1	101	11	12	13	14	15		T	T	11	B 19		
3	CHAN Peng Soon		П	2		T	T		$\top$	6	3	$\top$		8	9					T	T	T	T	T		コ		13	T	T	T	T	15	
	GOH Liu Ying	1					3	4 :	5			17	7	ı			10	11	12										$\top$	14	4			

# NOTES

Match points will only be recorded as such, and not also as game points.

#### LEGEND





# Badminton Mixed Team Event Gold Medal Match



# **Results**

**KIDAMBI Srikanth (IND)** - LEE Chong Wei (MAS) **21-17, 21-14** 

Men's Single				Match N	umber: XT132
Name	CGA Code Seed	Match	Game 1	Game 2	Game 3
KIDAMBI Srikanth	IND	2	21	21	
LEE Chong Wei	MAS	0	17	14	
	Duration* (minutes)	44	22	21	
	Longest rally (seconds)	45	45	44	
	Longest rally (strokes)	38	38	35	
	Average rally (seconds)	11	11	12	
	Average rally (strokes)	7	7	7	
	Shuttles used	22	15	7	

Umpire: HOARE Kelly(AUS)

 $\textbf{Service Judge:} VAN\text{-}DER\text{-}MERWE \ Andre(RSA)$ 

	KIE	OAMBI Srika	nth	L	EE Chong W	'ei
	Game 1	Game 2	Game 3	Game 1	Game 2	Game 3
Total points played	38	35		38	35	
Total points won	21	21		17	14	
Most consecutive points	3	3		5	2	
Match Points		3				
Game Points	2					
Points scored without service	10	9		9	9	
Points scored with service	11	12		8	5	
Biggest lead	5	8		2		
Biggest come back to win the game	2					
Service faults						
Penalties. Yellow / Red / Black Card (Score)						
Successful / Unsuccessful challenges	0/0	0/0		0/2	1/1	

1	KIDAMBI Srikanth	1		2		3		4	5				6	7	8	9		10	11	12		13	14				Τ		T	15	16	17	1	18	19	20	)	21
'	LEE Chong Wei		1	2	: 3	T	4			5	6	7					8				9			10	11	12	2 1:	3 14	4 15	5			16	5			17	7
2	KIDAMBI Srikanth	1	2 ;			4	П	5	6		7		8	9	10	11		12	13	14				15	1	16	3		17	118	19	20			21			
4	LEE Chong Wei			1	2		3			4		5					6				7	8	9		10	)	1	112		П			13	14				

NOTES

Match points will only be recorded as such, and not also as game points.

LEGEND



# Badminton Mixed Team Event Gold Medal Match



### Results

# RANKIREDDY S/SHETTY CC (IND) - GOH VS/TAN WK (MAS) 15-21, 20-22

Men's Double					Match N	umber: XT132
Name	CGA Code	Seed	Match	Game 1	Game 2	Game 3
RANKIREDDY Satwik SHETTY Chirag Chandrashekhar	IND	(1)	0	15	20	
GOH V Shem TAN Wee Kiong	MAS	(2)	2	21	22	
	Duration* (	minutes)	40	17	21	
	Longest rally (s	seconds)	27	27	27	
	Longest rally	(strokes)	33	33	27	
	Average rally (s	seconds)	7	8	7	
	Average rally	(strokes)	6	6	6	
	Shutt	les used	17	9	8	

Umpire: BRAMLEY Richard(NZL)

### Service Judge: ROBERTSON Kamasha (TTO)

		IKIREDDY S Chirag Chand			GOH V Shen AN Wee Kio	
	Game 1	Game 2	Game 3	Game 1	Game 2	Game 3
Total points played	36	42		36	42	
Total points won	15	20		21	22	
Most consecutive points	2	2		3	3	
Match Points					3	
Game Points				2		
Points scored without service	9	15		9	15	
Points scored with service	6	5		12	7	
Biggest lead	3	5		6	2	
Biggest come back to win the game				3	5	
Service faults	1			1		
Penalties. Yellow / Red / Black Card (Score)						
Successful / Unsuccessful challenges	0/1	0/0		0/0	0/0	

		RANKIREDDY Satwik						4	5									8							1	01	1 12	2						14	ŀ		П	
	1	SHETTY Chirag Chandrashekhar		1	2	3							6	7									9							13	3						15	
		GOH V Shem					2								6	7	8							13	3						16	17	18	5			П	21
L		TAN Wee Kiong	1							3	4	5							9	10	11	12	2					14	115	į		L			19	20	Ш	

	RANKIREDDY Satwik	П		Т	4	5			7			П	9			11			13	14			-	16		Т				18				
2	SHETTY Chirag Chandrashekhar	1	2 3	3			- 6	6			8			10				12				15				17	1					19	20	
-	GOH V Shem			1	ı			:	3			5			7			9					12				15	16	17 1	8			21	22
	TAN Wee Kiong						2			4		T		6			8			-	101	1		1	3 1	4					192	0		

# NOTES

Match points will only be recorded as such, and not also as game points.

#### LEGEND



# Badminton Mixed Team Event Gold Medal Match



# **Results**

NEHWAL Saina (IND) - CHEAH Soniia (MAS) 21-11, 19-21, 21-9

Women's Single Match Number: XT132

Name	CGA Code Seed	Match	Game 1	Game 2	Game 3					
NEHWAL Saina	IND	2	21	19	21					
CHEAH Soniia	MAS	1	11	21	9					
	Duration* (minutes)	67	19	27	18					
	Longest rally (seconds)	40	36	38	40					
	Longest rally (strokes)	33	31	33	33					
	Average rally (seconds)	12	11	11	14					
	Average rally (strokes)	7	7	7	8					
	Shuttles used	20	8	7	5					

Umpire: de ALWIS EDIRISINGHE Lakpriya(SRI)

Service Judge:SEMUGABI Harriet(UGA)

	N	EHWAL Sair	na	CHEAH Soniia				
	Game 1	Game 2	Game 3	Game 1	Game 2	Game 3		
Total points played	32	40	30	32	40	30		
Total points won	21	19	21	11	21	9		
Most consecutive points	11	4	12	1	3	3		
Match Points			1					
Game Points	1				1			
Points scored without service	8	11	6	7	12	5		
Points scored with service	13	8	15	4	9	4		
Biggest lead	10	4	12	2	3	2		
Biggest come back to win the game	2		2		4			
Service faults								
Penalties. Yellow / Red / Black Card (Score)								
Successful / Unsuccessful challenges	1/0	0/0	1/0	0/0	0/0	0/0		

1	NEHWAL Saina	1		2		Π;	3	4	П		5	6			7 8	В		9		10	11 1	2 1	3 1	41	5 16	3 17	18	19	20 2	1					
'	CHEAH Soniia		1		2	3	4	1	5	6			7	8		6	1	0	11																
2	NEHWAL Saina		1	2		;	3   4	1 5	6	7		8				9		10		11	12	1	3				14		1	5 16	17		18	19	
	CHEAH Soniia	1			2	3					4		5	6	7	8	3 9		10		1	1	1:	2 1	3 14	115		16	17			18	19	9	20 21
2	NEHWAL Saina	1			2	3 4	4	5	5				6	7	8	В	9	10	11	12	13 1	4 1	5 1	61	7 18	3 19	20	21							
3	CHEAH Soniia		1	2		T	3	3	4	5	6	7			8	6	)			$\neg$					П										

NOTES

Match points will only be recorded as such, and not also as game points.

LEGEND



### Carrara Sports Hall 2

MON 9 APR 2018

# Badminton Mixed Team Event Gold Medal Match



# **Results**

# REDDY NS/PONNAPPA A (IND) vs HOO V/CHOW MK (MAS)

Women's Double				Match N	umber: XT132
Name	CGA Code Seed	Match	Game 1	Game 2	Game 3
REDDY N. Sikki PONNAPPA Ashwini	IND (1)				
HOO Vivian CHOW Mei Kuan	MAS (2)				
	Duration* (minutes)				
	Longest rally (seconds)				
	Longest rally (strokes)				
	Average rally (seconds)				
	Average rally (strokes)				
	Shuttles used				

 Umpire:
 BHATT Jiten(AUS)

 Service Judge:
 TEMPLE Stephen(WAL)

		EDDY N. Sil NNAPPA Ash		HOO Vivian CHOW Mei Kuan				
	Game 1	Game 2	Game 3	Game 1	Game 2	Game 3		
Total points played								
Total points won								
Most consecutive points								
Match Points								
Game Points								
Points scored without service								
Points scored with service								
Biggest lead								
Biggest come back to win the game								
Service faults								
Penalties. Yellow / Red / Black Card (Score)								
Successful / Unsuccessful challenges								

# NOTES

Match points will only be recorded as such, and not also as game points.

#### LEGEND





# Badminton Mixed Team Event



# Draw

### As of 9 APR 2018

	Quarterfinals		O a wait film a la	Einala	
Name	CGA	Seed	Semi-finals	Finals	
INDIA	IND	(1)	INDIA 3-0		
MAURITIUS	MRI	(8)			
				INDIA 3-1	
SINGAPORE	SGP	(4)	SINGAPORE 3-0		
AUSTRALIA	AUS	(5)			Gold Medal INDIA 3-1
CANADA	CAN	(7)	ENGLAND 3-0		
ENGLAND	ENG	(3)			
				MALAYSIA 3-0	
SCOTLAND	SCO	(6)	MALAYSIA 3-0		
MALAYSIA	MAS	(2)			

	Bronze Medal
SINGAPORE	
	ENGLAND
	3-0
ENGLAND	



# Badminton Mixed Team Event



# **Event Results Summary**

Rank	Name	CGA Code
1	India	IND
2	Malaysia	MAS
3	England	ENG
4	Singapore	SGP
5	Australia	AUS
5	Canada	CAN
5	Mauritius	MRI
5	Scotland	SCO
9	Ghana	GHA
9	Jamaica	JAM
9	Pakistan	PAK
9	South Africa	RSA
9	Sri Lanka	SRI
9	Uganda	UGA
9	Zambia	ZAM
DSQ	Seychelles	SEY

LEGEND

DSQ Disqualified





# **Badminton Mixed Team Event**



# **Tournament Statistics**

#### As of 9 APR 2018

Statistics	Group Play Stage	Quarterfinals	Semifinals	Finals	Total / Average
Number of matches	24	4	2	2	32
Number of games	239	27	16	19	301
Total points scored	7878	916	581	706	10081
Total duration time (hours)	51:16	7:03	5:16	6:41	70:16
Average match duration (minutes)	28	36	47	60	132
Total shuttles used	824	146	119	134	1223
Average shuttles used per match	7.2	12.2	17.0	19.1	38.2
Instant Review System (IRS)	14	6	13	12	45
Penalties (Yellow Card)	0	0	0	0	0
Penalties (Red Card)	0	0	0	0	0
Penalties (Black Card)	0	0	0	0	0
Longest match (minutes)	0 (68)	XT128 (62)	XT130 (70)	XT131 (69)	
Shortest match (minutes)	XT110 (16)	XT125 (22)	XT130 (34)	XT132 (40)	
Longest rally (seconds)	146	53	54	51	
Longest rally (strokes)	77	54	43	56	

NOTES
This output is updated only after the end of a round. Only valid and completed matches are counted.

LEGEND XT N

Mixed Teams







### Official Communication

Item: 1

### Withdrawl of Team Seychelles from Mixed Team Event

### Summary:

Player Withdrawal

#### **Details:**

The Regulations for the Mixed Team Event for GC2018 require a team consisting of a minimum two men and two women athlete. We have been informed by the Seychelles team that they now only have one woman athlete due to unforeseen circumstances. They have, however requested to be allowed to participate in the team championships.

After due consideration of the regulations, the Seychelles team does not meet the requirements of the Competition and as such have been disqualified. Considering the request made by the Seychelles team, it has been decided to allow the Seychelles team to participate in the Team ties scheduled, keeping the larger perspective of the intent and spirit of the Games. However, their results will not be counted for any group ranking purposes. These will only be goodwill matches.

Opposing teams are not obligated to not play in these ties, however, in the spirit of the Games, it would be appreciated if they could be played.

The player withdrawn is AH WAN Juliette (SEY).

.

Issued by: Gretha Prinsloo (Referee)

Time: 14:50

Date: 5 APR 2018

This decision affects: Results

Schedule

Other







# Badminton Men's Singles



# **Entry List by Event**

As of 2 APR 2018

		As of 2 APR 2018		
World Ranking as of 29 Mar 2018	Name	CGA Code	BWF ID	Date of Birth
2	KIDAMBI Srikanth	IND	93627	7 FEB 1993
6	LEE Chong Wei	MAS	50152	21 OCT 1982
12	PRANNOY H. S.	IND	83950	17 JUL 1992
22	OUSEPH Rajiv	ENG	51613	30 AUG 1986
75	HO-SHUE Jason	CAN	93791	29 AUG 1998
87	PAUL Georges Julien	MRI	64839	7 JAN 1996
102	MERRILEES Kieran	SCO	54204	12 SEP 1989
105	NG Zin Rei Ryan	SGP	97703	14 JAN 1998
116	KARUNARATNE Niluka	SRI	14004	13 FEB 1985
149	JOE Anthony	AUS	58754	2 APR 1996
153	LUBAH Aatish	MRI	66071	3 NOV 1995
157	DONKOR Emmanuel	GHA	91881	13 JAN 1994
204	KARUNARATNA Dinuka	SRI	52229	6 OCT 1987
223	COKE Dennis	JAM	83055	7 OCT 1993
227	LOH Kean Yew	SGP	76115	26 JUN 1997
232	BONKOWSKY Nicholas	TTO	26459	14 JUN 1988
257	YANG Brian	CAN	63122	25 NOV 2001
262	RICKETTS Samuel	JAM	81655	25 APR 1996
289	MULENGA Kalombo	ZAM	55024	28 DEC 2001
328	PAUL Christopher Jean	MRI	42001	27 NOV 1992
340	MULENGA Chongo	ZAM	65857	19 AUG 1998
349	SAM Daniel	GHA	82852	7 JAN 1994
369	FANUS Cory	BAR	76241	13 MAR 1996
384	GHISLAIN Kervin	SEY	62026	20 MAR 1992
389	GOONETHILLEKA Buwaneka	SRI	68845	8 MAY 1996
453	AYITTEY Abraham	GHA	80134	22 OCT 1999
454	KASIRYE Brian	UGA	73671	3 SEP 2001
506	von BODENSTEIN Bongani	RSA	90977	26 FEB 1997
526	BHATTI Muhammad Irfan Saeed	PAK	95500	18 NOV 1992
539	THORPE Dakeil	BAR	61939	12 SEP 1989
	MOHAMMED Naim	TTO	50606	19 NOV 1996
	MOLIA Burty	FIJ	11587	25 JUN 1976
623	ALI Murad	PAK	78069	7 APR 1991
655	OWONA NDIMAKO Antoine	CMR	60721	30 JUL 1991
	COETZER Cameron	RSA	63623	11 JUL 1995
	EKIRING Edwin	UGA	52645	22 DEC 1983
	FONG Liam	FIJ	82767	23 DEC 1999
	MUNGA Victor	KEN	14501	11 DEC 1979
	VIJAYANATH Prakash	RSA	81606	7 NOV 1994
	LI Benjamin	IOM	98700	6 JUL 1993
1285	RAMDHANI Narayan	GUY	82804	3 JUN 1998
	ADEOYE Tobi	FLK	68843	27 NOV 1996
	CHAMBERS Ciaran	NIR	93832	4 FEB 1994
	CLARK Douglas	FLK	6621	19 JUN 1977
	EYNON Christopher	FLK	6612	18 SEP 1977
	HUTCHINGS Alexander	JEY	73581	20 MAY 1991





# Badminton Men's Singles



# **Entry List by Event**

As of 2 APR 2018

World Ranking Name as of 29 Mar 2018	CGA Code	BWF ID	Date of Birth
MALCOUZANE Steve	SEY	13083	21 JUN 1982
SMEED Vernon	SHN	66554	4 JUL 1977

Total of entries: 48





# Results

AYITTEY Abraham (GHA) - LUBAH Aatish (MRI) 18-21, 16-21

Court: 3 Match Number: MS101

Name	CGA Code Seed	Match	Game 1	Game 2	Game 3
AYITTEY Abraham	GHA	0	18	16	
LUBAH Aatish	MRI	2	21	21	
	Duration* (minutes)	34	16	16	
	Longest rally (seconds)	53	53	37	
	Longest rally (strokes)	46	46	31	
	Average rally (seconds)	12	13	12	
	Average rally (strokes)	7	8	6	
	Shuttles used	8	4	4	

Umpire: BARVE Sudip(IND)

Service Judge:SPEIGHT Gail(AUS)

	AY	ITTEY Abrah	nam	L	.UBAH Aatis	h
	Game 1	Game 2	Game 3	Game 1	Game 2	Game 3
Total points played	39	37		39	37	
Total points won	18	16		21	21	
Most consecutive points	2	1		5	3	
Match Points					3	
Game Points				1		
Points scored without service	9	11		10	11	
Points scored with service	9	5		11	10	
Biggest lead	5	3		4	6	
Biggest come back to win the game				5	3	
Service faults						
Penalties. Yellow / Red / Black Card (Score)						
Successful / Unsuccessful challenges	0/0	0/0		0/0	0/0	

1	AYITTEY Abraham		1	2	3		4		5	6	7	7			8	9	10					11	1	1	2		13			14	115	5			1			1	16	17	18		
'	LUBAH Aatish	1				2	П	3				74	4 4	5	П			6	7	8	9		1	0		11		12	13	3		14	41	5 1	61	7 1	8 1	9				20	21
2	AYITTEY Abraham	1		2	3		4	5				16	3 7	7		8				9				T		10				1	1 12		1	3	14	4		1	15	16			
	LUBAH Aatish		1			2		П	3	4	. 5	5			6		7	8	9		10	11	11	2 1	3		14	15	16	,		1	7	1	В	1	92	0		7	21		

NOTES

Match points will only be recorded as such, and not also as game points.

LEGEND





# Results

# KARUNARATNE Niluka (SRI) - EYNON Christopher (FLK) 21-8, 21-7

Court: 1 Match Number: MS102

Name	CGA Code Seed	Match	Game 1	Game 2	Game 3
KARUNARATNE Niluka	SRI	2	21	21	
EYNON Christopher	FLK	0	8	7	
	Duration* (minutes)	19	9	9	
	Longest rally (seconds)	30	30	18	
	Longest rally (strokes)	24	24	13	
	Average rally (seconds)	7	8	7	
	Average rally (strokes)	3	4	3	
	Shuttles used	5	3	2	

Umpire: ISMAIL Nazib(BAN) Service Judge: PILVEN Greg(AUS)

	KARL	JNARATNE I	Niluka	EYI	NON Christo	pher
	Game 1	Game 2	Game 3	Game 1	Game 2	Game 3
Total points played	29	28		29	28	
Total points won	21	21		8	7	
Most consecutive points	4	6			2	
Match Points		1				
Game Points	2					
Points scored without service	8	5		8	5	
Points scored with service	13	16			2	
Biggest lead	13	14			1	
Biggest come back to win the game		1				
Service faults						
Penalties. Yellow / Red / Black Card (Score)						
Successful / Unsuccessful challenges	0/0	0/0		0/0	0/0	

1	KARUNARATNE Niluka	1		2	3	4	5	6		7	8	9		10		11	12	13	14		15	16		17	18	19	)	20	2
'	EYNON Christopher		1						2				3		4					5			6				7		8
2	KARUNARATNE Niluka	1	2				3	4	5		6	7		8	9		10	11	12	13	14	15	16		17	18	19	20	21
-	EYNON Christopher			1	2	3				4			5			6								7					

NOTES

Match points will only be recorded as such, and not also as game points.

LEGEND





# Results

# MOHAMMED Naim (TTO) - OWONA NDIMAKO Antoine (CMR) 21-17, 21-9

Court: 3 Match Number: MS103

Court. 3				Water N	uilibei. Mo 103
Name	CGA Code Seed	Match	Game 1	Game 2	Game 3
MOHAMMED Naim	TTO	2	21	21	
OWONA NDIMAKO Antoine	CMR	0	17	9	
	Duration* (minutes)	28	14	13	
	Longest rally (seconds)	28	28	28	
	Longest rally (strokes)	31	27	31	
	Average rally (seconds)	8	8	9	
	Average rally (strokes)	6	6	7	
	Shuttles used	8	5	3	

Umpire: BARVE Sudip(IND)

Service Judge: YUH-CHERNG Ting (SGP)

	МО	HAMMED N	aim	OWON	A NDIMAKO	Antoine
	Game 1	Game 2	Game 3	Game 1	Game 2	Game 3
Total points played	38	30		38	30	
Total points won	21	21		17	9	
Most consecutive points	3	6		3	2	
Match Points		4				
Game Points	1					
Points scored without service	10	6		10	6	
Points scored with service	11	15		7	3	
Biggest lead	4	14		4	1	
Biggest come back to win the game	4	1				
Service faults						
Penalties. Yellow / Red / Black Card (Score)						
Successful / Unsuccessful challenges	0/0	0/0		0/0	0/0	

1	MOHAMMED Naim					1	2	Т	3	4	5		6			7	8			9	10	11	12		13	14		1	5		16	61	7 1	8	19	9 20	21
'	OWONA NDIMAKO Antoine	1	2	3	4		П	5		П		6		7	8	9	П	10	11		П		7	12		T.	13 1	4	1	51	6		Т	17	7		
2	MOHAMMED Naim	Т	1	2	3	Τ	4	5	6	7	Τ	Т	8	9	101	11 1:	2	13	14	15	16	17	18 1	19	7	20	T	1	2	1							

NOTES

Match points will only be recorded as such, and not also as game points.

LEGEND





# ALI Murad (PAK) - GOONETHILLEKA Buwaneka (SRI) 16-21, 19-21

Court: 1 Match Number: MS104

				iii atoii it	<b>a</b>
Name	CGA Code Seed	Match	Game 1	Game 2	Game 3
ALI Murad	PAK	0	16	19	
GOONETHILLEKA Buwaneka	SRI	2	21	21	
	Duration* (minutes)	37	16	20	
	Longest rally (seconds)	27	21	27	
	Longest rally (strokes)	25	18	25	
	Average rally (seconds)	9	9	9	
	Average rally (strokes)	6	7	6	
	Shuttles used	20	8	12	

Umpire: ROBERTSON Kamasha(TTO)

Service Judge:HOARE Kelly(AUS)

		ALI Murad		GOONE	THILLEKA B	uwaneka
	Game 1	Game 2	Game 3	Game 1	Game 2	Game 3
Total points played	37	40		37	40	
Total points won	16	19		21	21	
Most consecutive points	2	3		6	4	
Match Points					3	
Game Points				3		
Points scored without service	9	10		10	10	
Points scored with service	7	9		11	11	
Biggest lead	1	2		6	5	
Biggest come back to win the game				1	2	
Service faults						
Penalties. Yellow / Red / Black Card (Score)						
Successful / Unsuccessful challenges	0/0	0/1		0/0	0/0	

1	ALI Murad		1	1	2			Τ	T	3	4	5	5	T				Τ	Т			6		7	Τ	8	3	9	10	)	1	1 1	12		13	T	П			14		15	5 1	6			
	GOONETHILLEKA Buwaneka	1				2	3	4	4			Τ		5	6	7	8	9	)  1	10	11		12	2	1	3	Ι			14	4		1	15		16	17	18	19		20			2	1		
2	ALI Murad	1	Τ	Т	П	2	3	Т	Т			T4	4	Т	5		6	7	-	Т	8	9	1(		Τ	1	T	11	12	2	T	Т	Т	1	1	13	Т	1	14	15	16	17	7	Т	1	8 ′	19

NOTES

Match points will only be recorded as such, and not also as game points.

LEGEND





# Results

**EKIRING Edwin (UGA)** - COETZER Cameron (RSA) 21-10, 21-14

Court: 1 Match Number: MS105

Oourt. 1				Matchill	uniber. More
Name	CGA Code Seed	Match	Game 1	Game 2	Game 3
EKIRING Edwin	UGA	2	21	21	
COETZER Cameron	RSA	0	10	14	
	Duration* (minutes)	31	14	15	
	Longest rally (seconds)	57	57	32	
	Longest rally (strokes)	32	32	29	
	Average rally (seconds)	9	10	9	
	Average rally (strokes)	6	6	6	
	Shuttles used	12	5	7	

Umpire: WONG David(MAS)

Service Judge:BRAMLEY Richard(NZL)

	E	KIRING Edw	rin	COI	ETZER Cam	eron
	Game 1	Game 2	Game 3	Game 1	Game 2	Game 3
Total points played	31	35		31	35	
Total points won	21	21		10	14	
Most consecutive points	9	3		1	1	
Match Points		1				
Game Points	3					
Points scored without service	8	11		8	11	
Points scored with service	13	10		2	3	
Biggest lead	12	7		2	2	
Biggest come back to win the game	2	2				
Service faults		2				
Penalties. Yellow / Red / Black Card (Score)						
Successful / Unsuccessful challenges	0/0	0/0		0/1	0/0	

1	EKIRING Edwin COETZER Cameron	1	2	1	3	2	3	4	5	4	6	5	7	6	В	7	9 '	10	8	11	12	13	14	15	16	17	18	19	20	9	10	2 <sup>-</sup>	1				
2	EKIRING Edwin		Ī	1	Ī	2	Ī	3		4		5	6	7	7	8 9	- 9	-	10	11	12	13		14		15	5		16	17	118	3 19	9	Ι	2	20 2	21
	COETZER Cameron	1	2	:	3		4		5		6			7				8					9		10		11	12	2				1:	3 1	4	Τ	

Match points will only be recorded as such, and not also as game points.

LEGEND





VIJAYANATH Prakash (RSA) - MOLIA Burty (FIJ) 21-12, 21-11

Court: 3 Match Number: MS106

Name	CGA Code Seed	Match	Game 1	Game 2	Game 3
VIJAYANATH Prakash	RSA	2	21	21	
MOLIA Burty	FIJ	0	12	11	
	Duration* (minutes)	22	10	10	
	Longest rally (seconds)	25	20	25	
	Longest rally (strokes)	18	14	18	
	Average rally (seconds)	8	7	9	
	Average rally (strokes)	3	3	4	
	Shuttles used	6	3	3	

Umpire: TAN AI TENG Kristil(MAS)

Service Judge:ZUO Justin(NZL)

	VIJA	YANATH Pra	akash		MOLIA Burty	/
	Game 1	Game 2	Game 3	Game 1	Game 2	Game 3
Total points played	33	32		33	32	
Total points won	21	21		12	11	
Most consecutive points	3	3		2	2	
Match Points		1				
Game Points	2					
Points scored without service	10	8		9	8	
Points scored with service	11	13		3	3	
Biggest lead	9	11			1	
Biggest come back to win the game		1				
Service faults	1				1	
Penalties. Yellow / Red / Black Card (Score)						
Successful / Unsuccessful challenges	0/0	0/0		0/0	0/0	

1	VIJAYANATH Prakash	1		2	3	4	5		6	3 7	7 8	8	- 1	9	10			11	12	2 1	3	T			14	ŀ	1	5	1	6	1	17	18	19	2	0	21
'	MOLIA Burty		1					2				-;	3			4	5				(	6	7	8		9		1	0	1	1					12	<u> </u>
2	VIJAYANATH Prakash		1	2	3		4	5	6	3 7	7	- 1	B   9	9	10			11	1 12	2 1	3 1	14		15		10	6 1	7 1	8	1	9				2	0 21	1
-	MOLIA Burty	1			П	2				Т	(	3	Т			4	5			Т	Т	П	6		7		Т	Т	8	3	(	9	10	11		Т	1

NOTES

Match points will only be recorded as such, and not also as game points.

LEGEND





# Results

SAM Daniel (GHA) - **JOE Anthony (AUS)** 12-21, 13-21

Court: 1 Match Number: MS107

Oourt.				Matchill	uniber. Moror
Name	CGA Code Seed	Match	Game 1	Game 2	Game 3
SAM Daniel	GHA	0	12	13	
JOE Anthony	AUS	2	21	21	
	Duration* (minutes)	29	13	15	
	Longest rally (seconds)	32	26	32	
	Longest rally (strokes)	30	24	30	
	Average rally (seconds)	10	11	10	
	Average rally (strokes)	7	7	7	
	Shuttles used	12	7	5	

Umpire: SAIRALLY Yassan(MRI)

Service Judge: ROBERTSON Kamasha (TTO)

		SAM Daniel			JOE Anthon	у
	Game 1	Game 2	Game 3	Game 1	Game 2	Game 3
Total points played	33	34		33	34	
Total points won	12	13		21	21	
Most consecutive points	2	3		4	7	
Match Points					1	
Game Points				1		
Points scored without service	7	7		8	7	
Points scored with service	5	6		13	14	
Biggest lead	2	5		9	8	
Biggest come back to win the game				2	5	
Service faults						
Penalties. Yellow / Red / Black Card (Score)						
Successful / Unsuccessful challenges	0/0	0/0		0/0	0/1	

1	SAM Daniel			1	2	2	13	i I	4	5	6		Τ		7	7	8			T			9					10				11	1 1	12			7	
'	JOE Anthony	1	2			~	1	4				5	6	7	Τ		-	3   9	9 '	10	11	12		13	14	15	16		17	18	19				20	2	1	
2	SAM Daniel	1	2	3	4	1	15	; T	T	6	Τ	7	8	9	T	T		1	0	T	11	12		П				13			Π	Τ	Т	Т		Г	Т	_

NOTES

Match points will only be recorded as such, and not also as game points.

LEGEND





PAUL Christopher Jean (MRI) - MALCOUZANE Steve (SEY) 25-23, 21-8

Court: 1 Match Number: MS108

oourt. 1				Matchill	uniber. Moroc
Name	CGA Code Seed	Match	Game 1	Game 2	Game 3
PAUL Christopher Jean	MRI	2	25	21	
MALCOUZANE Steve	SEY	0	23	8	
	Duration* (minutes)	31	18	12	
	Longest rally (seconds)	24	24	20	
	Longest rally (strokes)	18	18	15	
	Average rally (seconds)	9	10	8	
	Average rally (strokes)	5	5	5	
	Shuttles used	2	1	1	

Umpire: GUBB Trish(NZL)

Service Judge: UPADHYE Vrushali(IND)

	PAUL	Christophe	r Jean	MAL	COUZANE S	Steve
	Game 1	Game 2	Game 3	Game 1	Game 2	Game 3
Total points played	48	29		48	29	
Total points won	25	21		23	8	
Most consecutive points	4	4		3		
Match Points		1				
Game Points	3			2		
Points scored without service	13	8		12	8	
Points scored with service	12	13		11		
Biggest lead	5	13		4	1	
Biggest come back to win the game	4	1				
Service faults					1	
Penalties. Yellow / Red / Black Card (Score)						
Successful / Unsuccessful challenges	0/2	0/0		0/1	0/0	

	PAUL Christopher Jean			1	2	: :	3	4	5	Γ	6	7	8	9			10	0	Τ	1	1	Т	1	12	T	13		П		14				Τ	1	5 1	6	17	18	19	9	2	0	Т		21
1	MALCOUZANE Steve	1	2				П	3		4		П	Π		5	6	3	7	8	3 [		9 1	0	7	11		12	13	14		15	16	17		3						19	9	2	0 2	21	
'	PAUL Christopher Jean		22	22	3	2	24 2	25																																						
	MALCOUZANE Steve	22			2	3																																								

2	PAUL Christopher Jean		1	2		3		4	5	6	7		8		9	10	11	12	13		14	15		16	17	18		19	20	21
-	MALCOUZANE Steve	1			2		ა					4		5						6			7				8			

NOTES

Match points will only be recorded as such, and not also as game points.

LEGEND





YANG Brian (CAN) - FANUS Cory (BAR) 21-9, 21-6

Court: 2 Match Number: MS109

Jourt. 2				Matchill	uniber. Moro.
Name	CGA Code Seed	Match	Game 1	Game 2	Game 3
YANG Brian	CAN	2	21	21	
FANUS Cory	BAR	0	9	6	
	Duration* (minutes)	21	10	10	
	Longest rally (seconds)	26	23	26	
	Longest rally (strokes)	22	17	22	
	Average rally (seconds)	8	9	8	
	Average rally (strokes)	5	6	5	
	Shuttles used	4	2	2	

Umpire: PILVEN Greg(AUS)

Service Judge:BARVE Sudip(IND)

		YANG Brian	1		FANUS Cory	/
	Game 1	Game 2	Game 3	Game 1	Game 2	Game 3
Total points played	30	27		30	27	
Total points won	21	21		9	6	
Most consecutive points	4	10		3	1	
Match Points		1				
Game Points	1					
Points scored without service	6	5		6	5	
Points scored with service	15	16		3	1	
Biggest lead	12	15				
Biggest come back to win the game						
Service faults						
Penalties. Yellow / Red / Black Card (Score)						
Successful / Unsuccessful challenges	0/0	0/0		0/0	0/0	

1	YANG Brian	1	2	3	4		5	6		7		8	9	10	11		12	13					14	15	16	17	18		19 20	21
	FANUS Cory					1			2		3					4			5	6	7	8						9		
2	YANG Brian	1		2	3	4	5	6		7		П	8	9	10	11	12	13	14	15	16	17	18		19		20	21		
	FANUS Cory		1				П	T	2	T	3	4		1										5		6		П		

NOTES

Match points will only be recorded as such, and not also as game points.

LEGEND





LOH Kean Yew (SGP) - von BODENSTEIN Bongani (RSA) 21-11, 21-9

Court: 2 Match Number: MS110

Court. 2				waten N	uniber. Mond
Name	CGA Code Seed	Match	Game 1	Game 2	Game 3
LOH Kean Yew	SGP	2	21	21	
von BODENSTEIN Bongani	RSA	0	11	9	
	Duration* (minutes)	21	10	11	
	Longest rally (seconds)	35	21	35	
	Longest rally (strokes)	29	19	29	
	Average rally (seconds)	9	9	10	
	Average rally (strokes)	6	5	7	
	Shuttles used	5	2	3	

Umpire: BHATT Jiten(AUS)

Service Judge:de ALWIS EDIRISINGHE Lakpriya(SRI)

	L	OH Kean Ye	w	von BO	DENSTEIN	Bongani
	Game 1	Game 2	Game 3	Game 1	Game 2	Game 3
Total points played	32	30		32	30	
Total points won	21	21		11	9	
Most consecutive points	3	7		1	1	
Match Points		2				
Game Points	1					
Points scored without service	9	7		8	7	
Points scored with service	12	14		3	2	
Biggest lead	10	12		2	1	
Biggest come back to win the game	2	1				
Service faults		1				
Penalties. Yellow / Red / Black Card (Score)						
Successful / Unsuccessful challenges	0/0	0/0		0/0	0/0	

1	LOH Kean Yew		Γ	1		2	3	4	5	Π	6	7		8		9		10	11			121	3 1	4	1	5 1	6 1	71	18	Τ.	192	20 21
'	von BODENSTEIN Bongani	1	2	Т	3			Π		4			5		6		7			8	9			10	0				1	11		
2	LOH Kean Yew	Τ	1	2	3	Π	4	5	Π	6	7	8	9	10	11	12	13		14	15		1	6	T	1	7 1	8 1	9 2	20		21	

NOTES

Match points will only be recorded as such, and not also as game points.

LEGEND





# Results

CLARK Douglas (FLK) - **KASIRYE Brian (UGA)**14-21, 7-21

Court: 3 Match Number: MS111

oourt. o				Matchill	uniber. Morri
Name	CGA Code Seed	Match	Game 1	Game 2	Game 3
CLARK Douglas	FLK	0	14	7	
KASIRYE Brian	UGA	2	21	21	
	Duration* (minutes)	26	13	12	
	Longest rally (seconds)	27	27	25	
	Longest rally (strokes)	22	22	16	
	Average rally (seconds)	10	12	9	
	Average rally (strokes)	5	7	4	
	Shuttles used	5	2	3	

Umpire: ISMAIL Nazib(BAN) Service Judge: PILVEN Greg(AUS)

	С	LARK Dougl	as	K	ASIRYE Bria	an
	Game 1	Game 2	Game 3	Game 1	Game 2	Game 3
Total points played	35	28		35	28	
Total points won	14	7		21	21	
Most consecutive points	2	1		6	6	
Match Points					1	
Game Points				1		
Points scored without service	8	5		9	5	
Points scored with service	6	2		12	16	
Biggest lead	2	1		7	14	
Biggest come back to win the game				2	1	
Service faults						
Penalties. Yellow / Red / Black Card (Score)						
Successful / Unsuccessful challenges	0/0	0/0		0/0	0/0	

1	CLARK Douglas	1	2	2	П		Τ	Т	3			Τ	T	П				4		5	ī	6	3	7			8		9	1	0	T		11	12	13	3	Τ	T	14		Γ
,	KASIRYE Brian			T.	1	2	7	3		4	5	1	3	7	8	9	1		11	1	1	2	Τ	Ţ.	13	14	ŀ	15	5	Г	1	6	17				18	8 1	19		20	2
	CLARK Douglas		1	∐:	2		Ι	Τ		3	4	T	T	5						Τ	Τ	16	3 [	T				Γ	Ι	Τ	17	7										

NOTES

Match points will only be recorded as such, and not also as game points.

LEGEND



#### Carrara Sports Hall 2

TUE 10 APR 2018





### **Results**

MULENGA Chongo (ZAM) - LI Benjamin (IOM) 10-21, 19-21

Court: 2 Match Number: MS112

Court. 2				IVIALCII IN	uniber. Monz
Name	CGA Code Seed	Match	Game 1	Game 2	Game 3
MULENGA Chongo	ZAM	0	10	19	
LI Benjamin	IOM	2	21	21	
	Duration* (minutes)	30	13	16	
	Longest rally (seconds)	33	25	33	
	Longest rally (strokes)	24	24	24	
	Average rally (seconds)	9	9	9	
	Average rally (strokes)	6	7	6	
	Shuttles used	7	3	4	

Umpire: HOARE Kelly(AUS) Service Judge: TEMPLE Stephen(WAL)

	NALI	LENGA Cho	ngo		LI Benjamir	
	IVIO	LLINGA CITO	ngo		Li belijalili	
	Game 1	Game 2	Game 3	Game 1	Game 2	Game 3
Total points played	31	40		31	40	
Total points won	10	19		21	21	
Most consecutive points	2	3		5	5	
Match Points					3	
Game Points				1		
Points scored without service	4	11		5	11	
Points scored with service	6	8		16	10	
Biggest lead	2	4		11	3	
Biggest come back to win the game				2	4	
Service faults						
Penalties. Yellow / Red / Black Card (Score)						
Successful / Unsuccessful challenges	0/0	0/0		0/0	0/0	

1	MULENGA Chongo	1	2			3	Τ	Τ		Т		Ţ.	4	5	6			Γ		7	1	3 9	9	Т			Π	1	0	Т			Τ	Τ	Τ										
'	LI Benjamin			1	2	:	3	4	. 5	5 (	6 7	7	Т			8	9	10	11	1	Т		1	12	13	14	1	5	1	16	17	18	3 1	92	02	1									
																																				_									
2	MULENGA Chongo		1	2	3	4		Т	5	5 (	6	Т	Т	7		8	9	10			Т	Τ		П		11	12	2	Т	Т	13		1	4	1	5	1	6	Т	17	Г	18	8 1	19	
																													3 1							7			8		20				21

NOTES

Match points will only be recorded as such, and not also as game points.

LEGEND





MULENGA Kalombo (ZAM) - HUTCHINGS Alexander (JEY) 21-19, 21-8

Court: 1 Match Number: MS113

Name	CGA Code Seed	Match	Game 1	Game 2	Game 3
MULENGA Kalombo	ZAM	2	21	21	
HUTCHINGS Alexander	JEY	0	19	8	
	Duration* (minutes)	27	15	11	
	Longest rally (seconds)	25	25	21	
	Longest rally (strokes)	23	23	20	
	Average rally (seconds)	7	7	7	
	Average rally (strokes)	6	6	6	
	Shuttles used	7	5	2	

Umpire: VAN-DER-MERWE Andre(RSA)

Service Judge:BHATT Jiten(AUS)

	MUL	ENGA Kalo	mbo	HUTO	CHINGS Alex	ander
	Game 1	Game 2	Game 3	Game 1	Game 2	Game 3
Total points played	40	29		40	29	
Total points won	21	21		19	8	
Most consecutive points	4	6		4	1	
Match Points		1				
Game Points	1					
Points scored without service	8	6		7	6	
Points scored with service	11	15		12	2	
Biggest lead	5	13		3		
Biggest come back to win the game	3					
Service faults				2		
Penalties. Yellow / Red / Black Card (Score)						
Successful / Unsuccessful challenges	1/0	0/0		0/0	0/0	

1	MULENGA Kalombo	1	2	3	T	4	ī	T	T	5	7	7	T	T		8		Т	T	T	T	9	10			11	12	13	14		15	16	17	118	19	)	Τ	Τ	Т	Τ	2	20	21
1 '	HUTCHINGS Alexander				T1	П	1	2	3				4	5	6		7 8	8 9	9 1	10	11		1	12	13					14						1:	5 1	61	7 1	8 1	19	П	
2	MULENGA Kalombo	1	2	П	Т	3		4	5	6	7 8	вТ	9	Π.	10	11	1	12	Т	7	13		14	15	16		17	18	19	20	21												
4	HUTCHINGS Alexander			1	12	,	Т	Т		$\neg$		П	$\neg$	3	$\neg$	Π.	4	- 1		6	$\neg$	7				8																	

NOTES

Match points will only be recorded as such, and not also as game points.

LEGEND





RAMDHANI Narayan (GUY) - SMEED Vernon (SHN) 21-6, 21-8

Court: 3 Match Number: MS114

oourt. o				Matchill	uniber. Morr
Name	CGA Code Seed	Match	Game 1	Game 2	Game 3
RAMDHANI Narayan	GUY	2	21	21	
SMEED Vernon	SHN	0	6	8	
	Duration* (minutes)	21	9	10	
	Longest rally (seconds)	23	23	22	
	Longest rally (strokes)	18	16	18	
	Average rally (seconds)	9	10	8	
	Average rally (strokes)	4	5	4	
	Shuttles used	3	2	1	

Umpire: de ALWIS EDIRISINGHE Lakpriya(SRI)

Service Judge:SOOKDEO Shaun(TTO)

	RAN	IDHANI Nar	ayan	s	MEED Verno	on
	Game 1	Game 2	Game 3	Game 1	Game 2	Game 3
Total points played	27	29		27	29	
Total points won	21	21		6	8	
Most consecutive points	5	7			2	
Match Points		1				
Game Points	1					
Points scored without service	7	5		6	5	
Points scored with service	14	16			3	
Biggest lead	15	14				
Biggest come back to win the game						
Service faults						
Penalties. Yellow / Red / Black Card (Score)						
Successful / Unsuccessful challenges	0/0	0/0		0/0	0/0	

1	RAMDHANI Narayan	1	2	3	4	5	6		7	8		9	10	11	12	13	14	4	1	510	6	1	17	18	1	19	7	20 2	21	
	SMEED Vernon							1			2							3			4	1		5	5		6	$\Box$		
2	RAMDHANI Narayan	1	2	3	4	5	6	7	8		9		10	11	12			13	14	11:	5 1	6 1	17	18			•	19	2	0 21
_	SMEED Vernon									1		2				3	4			П	Т			5	5 (	6	7	7	8	T
	1  2	1 RAMDHANI Narayan SMEED Vernon 2 RAMDHANI Narayan SMEED Vernon	SMEED Vernon  RAMDHANI Narayan  1	SMEED Vernon 1 2 RAMDHANI Narayan 1 2	SMEED Vernon 1 2 3	SMEED Vernon 1 2 3 4	SMEED Vernon	SMEED Vernon	SMEED Vernon	SMEED Vernon	SMEED Vernon	SMEED Vernon	SMEED Vernon	SMEED Vernon	SMEED Vernon	SMEED Vernon	SMEED Vernon	SMEED Vernon	SMEED Vernon	SMEED Vernon	SMEED Vernon	SMEED Vernon	SMEED Vernon	SMEED Vernon	SMEED Vernon	SMEED Vernon	SMEED Vernon	SMEED Vernon	SMEED Vernon	SMEED Vernon

NOTES

Match points will only be recorded as such, and not also as game points.

LEGEND





ADEOYE Tobi (FLK) - MUNGA Victor (KEN) 13-21, 14-21

Court: 2 Match Number: MS115

Court. 2				Waterin	uniber. Mond
Name	CGA Code Seed	Match	Game 1	Game 2	Game 3
ADEOYE Tobi	FLK	0	13	14	
MUNGA Victor	KEN	2	21	21	
	Duration* (minutes)	23	10	11	
	Longest rally (seconds)	19	15	19	
	Longest rally (strokes)	17	13	17	
	Average rally (seconds)	7	7	7	
	Average rally (strokes)	4	4	4	
	Shuttles used	5	2	3	

Umpire: BARVE Sudip(IND)

Service Judge: YUH-CHERNG Ting (SGP)

	A	ADEOYE Tol	oi	N	IUNGA Victo	or
	Game 1	Game 2	Game 3	Game 1	Game 2	Game 3
Total points played	34	35		34	35	
Total points won	13	14		21	21	
Most consecutive points	2	2		5	6	
Match Points					2	
Game Points				1		
Points scored without service	8	10		8	10	
Points scored with service	5	4		13	11	
Biggest lead	2	2		8	9	
Biggest come back to win the game				2	2	
Service faults						
Penalties. Yellow / Red / Black Card (Score)						
Successful / Unsuccessful challenges	0/0	0/0		0/0	0/0	

1	ADEOYE Tobi		1	2	2	3			4	1		5	6			Τ	7	7	Т						8		9	1	0 1	1		12					1	3		
'	MUNGA Victor	1		Т	T		2	3		4	4			5	6	7	7	-	8	9	10	11	12	2 13	3	14	4	Т	Τ	1	15		16	17	18	19	9	12	20 2	21
														_																										
2	ADEOYE Tobi	1	2	: : T		3			T		4			5	6 6	T	Ť	T	Ī	7		8				T		Ī	T	1	9	1	10		11	12	21	3	1	14

NOTES

Match points will only be recorded as such, and not also as game points.

LEGEND





GHISLAIN Kervin (SEY) - KARUNARATNA Dinuka (SRI) 7-21, 10-21

Court: 1 Match Number: MS116

ourt.					<b></b>
Name	CGA Code Seed	Match	Game 1	Game 2	Game 3
GHISLAIN Kervin	SEY	0	7	10	
KARUNARATNA Dinuka	SRI	2	21	21	
	Duration* (minutes)	21	9	11	
	Longest rally (seconds)	18	16	18	
	Longest rally (strokes)	16	13	16	
	Average rally (seconds)	8	8	8	
	Average rally (strokes)	5	5	5	
	Shuttles used	8	4	4	

Umpire: SOOKDEO Shaun(TTO)

Service Judge: VAN-DER-MERWE Andre(RSA)

	Gl	HISLAIN Ker	vin	KARU	NARATNA [	Dinuka
	Game 1	Game 2	Game 3	Game 1	Game 2	Game 3
Total points played	28	31		28	31	
Total points won	7	10		21	21	
Most consecutive points	2	2		9	6	
Match Points					1	
Game Points				1		
Points scored without service	4	8		4	8	
Points scored with service	3	2		17	13	
Biggest lead		3		14	11	
Biggest come back to win the game					3	
Service faults						
Penalties. Yellow / Red / Black Card (Score)						
Successful / Unsuccessful challenges	0/0	0/0		0/0	0/1	

1	GHISLAIN Kervin		1	Т	Τ		T	Π	2	3			Γ		Γ			Т	Τ		Ţ.	4	5	6			Γ		7	Τ				
'	KARUNARATNA Dinuka	1		2	3	4	ŀ	5			6	7	8	9	10	1	1 12	2 1	3 1	41	5				16	17	118	19	)	2	20 2	21		
2	GHISLAIN Kervin	1		2	3	4	ιŢ	٦						5	Π	6	Τ	7	Т	Т	Т	1			Г		8	Π	9	Т	Τ	1	10	_

NOTES

Match points will only be recorded as such, and not also as game points.

LEGEND





KIDAMBI Srikanth (IND) - LUBAH Aatish (MRI) 21-13, 21-10

Court: 1 Match Number: MS117

Oduit.				Matchill	uniber. Morr
Name	CGA Code Seed	Match	Game 1	Game 2	Game 3
KIDAMBI Srikanth	IND (1)	2	21	21	
LUBAH Aatish	MRI	0	13	10	
	Duration* (minutes)	28	13	13	
	Longest rally (seconds)	21	21	21	
	Longest rally (strokes)	19	17	19	
	Average rally (seconds)	9	9	9	
	Average rally (strokes)	5	5	6	
	Shuttles used	8	5	3	

Umpire: KGABOETSILE Emmanuel(BOT)

Service Judge:PILVEN Greg(AUS)

	KIE	DAMBI Srika	inth	L	UBAH Aatis	h
	Game 1	Game 2	Game 3	Game 1	Game 2	Game 3
Total points played	34	31		34	31	
Total points won	21	21		13	10	
Most consecutive points	7	6		3	1	
Match Points		2				
Game Points	2					
Points scored without service	8	7		7	7	
Points scored with service	13	14		6	3	
Biggest lead	8	13		4		
Biggest come back to win the game	4					
Service faults						
Penalties. Yellow / Red / Black Card (Score)						
Successful / Unsuccessful challenges	0/0	0/0		0/0	1/1	

1	KIDAMBI Srikanth	1			T		Γ	T	2	3	3			Γ	T	4	5	6	ī	T	7		8	ī	9	1(	) 1	1	12	1	3	14	15	,	1	16			1	7	18	1	9 2	20	П	2
'	LUBAH Aatish		1	1	2	3	4	ŀŢ		Г		5	6	7	7				Т	3		9	Γ	Τ			Τ			Γ				1	0		11	1:		П			Т	1	13	
2	KIDAMBI Srikanth	1		2	2	3		1		4	ŀ	5	6	7	7	8	9	1	0		11		1:	2 '	13	14	41	5	16	1	7	18			1	19			2	20		2	1			

NOTES

Match points will only be recorded as such, and not also as game points.

LEGEND





FONG Liam (FIJ) - KARUNARATNE Niluka (SRI) 5-21, 6-21

Court: 2 Match Number: MS118

Court. 2				Matchill	ullibel. Mollo
Name	CGA Code Seed	Match	Game 1	Game 2	Game 3
FONG Liam	FIJ	0	5	6	
KARUNARATNE Niluka	SRI	2	21	21	
	Duration* (minutes)	18	8	9	
	Longest rally (seconds)	21	21	20	
	Longest rally (strokes)	18	18	14	
	Average rally (seconds)	8	9	8	
	Average rally (strokes)	5	5	5	
	Shuttles used	7	3	4	

Umpire: HOARE Kelly(AUS)

Service Judge: YUH-CHERNG Ting (SGP)

		FONG Liam		KARL	JNARATNE I	Niluka
	Game 1	Game 2	Game 3	Game 1	Game 2	Game 3
Total points played	26	27		26	27	
Total points won	5	6		21	21	
Most consecutive points	1	2		8	11	
Match Points					1	
Game Points				1		
Points scored without service	4	4		4	4	
Points scored with service	1	2		17	17	
Biggest lead				16	15	
Biggest come back to win the game						
Service faults		1				
Penalties. Yellow / Red / Black Card (Score)						
Successful / Unsuccessful challenges	0/0	0/0		0/0	0/0	

1	FONG Liam										1		2		3	4					5						
	KARUNARATNE Niluka	1	2	3	4		5 <b>6</b>	6 7	7 8	9		10		11			12	13	14	15		16	17	18	19	20 2	21
2	FONG Liam	Τ	Τ	Τ	T	T	Т	Т	T	Т	Π	Г		1			2				3		4	5	6	$\overline{}$	T

NOTES

Match points will only be recorded as such, and not also as game points.

LEGEND





NG Zin Rei Ryan (SGP) - MOHAMMED Naim (TTO) 21-4, 21-11

Court: 1 Match Number: MS119

Name	CGA Code Seed	Match	Game 1	Game 2	Game 3
NG Zin Rei Ryan	SGP (8)	2	21	21	
MOHAMMED Naim	TTO	0	4	11	
	Duration* (minutes)	18	7	10	
	Longest rally (seconds)	47	47	23	
	Longest rally (strokes)	20	11	20	
	Average rally (seconds)	9	10	9	
	Average rally (strokes)	5	5	5	
	Shuttles used	4	1	3	

Umpire: BRAMLEY Richard(NZL)

Service Judge: VAN-DER-MERWE Andre(RSA)

	NO	3 Zin Rei Ry	<i>r</i> an	МС	HAMMED N	aim
	Game 1	Game 2	Game 3	Game 1	Game 2	Game 3
Total points played	25	32		25	32	
Total points won	21	21		4	11	
Most consecutive points	9	3			1	
Match Points		3				
Game Points	2					
Points scored without service	4	8		3	8	
Points scored with service	17	13		1	3	
Biggest lead	17	11		1		
Biggest come back to win the game	1					
Service faults						
Penalties. Yellow / Red / Black Card (Score)						
Successful / Unsuccessful challenges	0/0	0/0		0/0	0/0	

1	NG Zin Rei Ryan		1	1   2	2	3	4	4	5	6	1	7	8	9	11	0	1	11	12	13	14	15	16	17	18	·	19	20		21				
	MOHAMMED Naim	1														2	2									3			4					
	,									•				_	•											_								
2	NG Zin Rei Ryan	1	2	2	П	3	4	4	5	6	;	Т		7	8	9	1	T	10	11		12		13	14	Г	15	16	17			18 19	920	
7	NG Zin Rei Ryan MOHAMMED Naim	1	2	2	1	3	4	4	5	6	;	2	3	7	8	9	) 4	4	10	11	5	12	6	13	14	7	15	16	17	8	9	18 19	_	1

NOTES

Match points will only be recorded as such, and not also as game points.

LEGEND



### Badminton Men's Singles Round of 32



### **Results**

### DONKOR Emmanuel (GHA) - GOONETHILLEKA Buwaneka (SRI) 18-21, 22-24

Court: 2 Match Number: MS120

Court. 2				Water N	ulliber. MS 120
Name	CGA Code Seed	Match	Game 1	Game 2	Game 3
DONKOR Emmanuel	GHA	0	18	22	
GOONETHILLEKA Buwaneka	SRI	2	21	24	
	Duration* (minutes)	48	21	25	
	Longest rally (seconds)	41	41	39	
	Longest rally (strokes)	40	40	30	
	Average rally (seconds)	11	12	11	
	Average rally (strokes)	8	9	7	
	Shuttles used	22	10	12	

Umpire: SAIRALLY Yassan(MRI)

Service Judge:SOOKDEO Shaun(TTO)

	DON	NKOR Emma	anuel	GOONE	THILLEKA B	uwaneka
	Game 1	Game 2	Game 3	Game 1	Game 2	Game 3
Total points played	39	46		39	46	
Total points won	18	22		21	24	
Most consecutive points	4	4		3	4	
Match Points					1	
Game Points		4		1		
Points scored without service	9	11		9	11	
Points scored with service	9	11		12	13	
Biggest lead	2	2		3	4	
Biggest come back to win the game				2	2	
Service faults						
Penalties. Yellow / Red / Black Card (Score)						
Successful / Unsuccessful challenges	0/0	0/0		0/0	0/0	

1	DONKOR Emmanuel	1			Γ		2	3	4	5	6	Τ	7	Π	Τ		8	9	10	0	1	1	Τ	1:	2	Т	T		1	13	14	15				16		17	18	3		1		
	GOONETHILLEKA Buwaneka		1	2	3							5		6	7	8				9	•	1	0 1	1	1	2 1	3 1	14	15				16	17	18		19			20	2	ı		
	DONKOR Emmanuel			1	2		3		4	5						6	7	8	9	1	0			1	1		1	12			13		14	15	16	17	18		19	9 20	)		2	1
2	GOONETHILLEKA Buwaneka	1	2			3		4			5	6	7	8	9						1	0 1	11	2	1	3 1	4		15	16		17						18	3		19	2	0	21
-	DONKOR Emmanuel	22	2																																									
	GOONETHILLEKA Buwaneka		22	23	3 24	1																																						

NOTES

Match points will only be recorded as such, and not also as game points.

LEGEND





OUSEPH Rajiv (ENG) - EKIRING Edwin (UGA) 21-8, 21-12

Court: 1 Match Number: MS121

Name	CGA Code Seed	Match	Game 1	Game 2	Game 3
OUSEPH Rajiv	ENG (4)	2	21	21	
EKIRING Edwin	UGA	0	8	12	
	Duration* (minutes)	35	16	18	
	Longest rally (seconds)	56	33	56	
	Longest rally (strokes)	51	26	51	
	Average rally (seconds)	13	13	13	
	Average rally (strokes)	8	8	9	
	Shuttles used	11	5	6	

Umpire: MARTIN Kelvin(BAR)

Service Judge:KGABOETSILE Emmanuel(BOT)

	C	USEPH Raj	iv	Е	KIRING Edw	rin
	Game 1	Game 2	Game 3	Game 1	Game 2	Game 3
Total points played	29	33		29	33	
Total points won	21	21		8	12	
Most consecutive points	5	4		1	1	
Match Points		2				
Game Points	1					
Points scored without service	6	10		5	10	
Points scored with service	15	11		3	2	
Biggest lead	13	9		1		
Biggest come back to win the game	1					
Service faults						
Penalties. Yellow / Red / Black Card (Score)						
Successful / Unsuccessful challenges	1/1	0/0		0/0	0/0	

1	OUSEPH Rajiv		1	2	2	3	4	5	5   6	6		7	8	9	10	0 1	1	1	12	13	14	15	16	3	1	7		1	8 1	9			20	21	1				
	EKIRING Edwin	1									2						3	3						4		5	6	ï	Ι		7	8							
																																							_
2	OUSEPH Rajiv	1	2	2 3	3	4		5	5	T	6		T	7	Т	8	9	)	T	10	11	Г	12	2 13	3 14	4 1	5 1	6	1	17	Т	_	18	Τ.	1	192	0	2	1

NOTES

Match points will only be recorded as such, and not also as game points.

LEGEND





THORPE Dakeil (BAR) - **MULENGA Kalombo (ZAM)**18-21, 10-21

Court: 2 Match Number: MS122

Odurt. Z				Water	ulliber. MO12
Name	CGA Code Seed	Match	Game 1	Game 2	Game 3
THORPE Dakeil	BAR	0	18	10	
MULENGA Kalombo	ZAM	2	21	21	
	Duration* (minutes)	31	15	14	
	Longest rally (seconds)	33	24	33	
	Longest rally (strokes)	30	18	30	
	Average rally (seconds)	11	11	12	
	Average rally (strokes)	6	6	7	
	Shuttles used	6	2	4	

Umpire: SEMUGABI Harriet(UGA)

Service Judge:ZUO Justin(NZL)

	TI	HORPE Dak	eil	MUL	ENGA Kalo	mbo
	Game 1	Game 2	Game 3	Game 1	Game 2	Game 3
Total points played	39	31		39	31	
Total points won	18	10		21	21	
Most consecutive points	2	1		3	5	
Match Points					1	
Game Points				4		
Points scored without service	12	8		13	8	
Points scored with service	6	2		8	13	
Biggest lead				5	11	
Biggest come back to win the game						
Service faults						
Penalties. Yellow / Red / Black Card (Score)						
Successful / Unsuccessful challenges	0/0	0/0		0/0	0/0	

1	THORPE Dakeil				1		2	1 3			4	4	5		6					7		B			9	10		1	1		1	12		13		14	1	1	5	- 1	16	17	1	8	
_ '	MULENGA Kalombo	1	2	3		4			5	5 (	6			7		8	9	10	1	1		•	12	13			14	ŀ	1	5 1	6		17		18		19	•	2	20			Γ	_:	21
2	THORPE Dakeil		1			2	3			4	4		5		6	7		8	П	П				9				1	0	Τ															
	MULENGA Kalombo	1		2	3			4	. 5	5	(	6		7			8		9	1	0 1	11	12		13	14	15	5	1	6 1	7 1	18	19	20	21										

NOTES

Match points will only be recorded as such, and not also as game points.

LEGEND





**HO-SHUE Jason (CAN)** - RAMDHANI Narayan (GUY) **21-7**, **21-10** 

Court: 2 Match Number: MS123

				matonii	u
Name	CGA Code Seed	Match	Game 1	Game 2	Game 3
HO-SHUE Jason	CAN (5)	2	21	21	
RAMDHANI Narayan	GUY	0	7	10	
	Duration* (minutes)	21	10	10	
	Longest rally (seconds)	28	28	25	
	Longest rally (strokes)	24	24	23	
	Average rally (seconds)	8	9	8	
	Average rally (strokes)	6	7	6	
	Shuttles used	8	5	3	

Umpire: VAN-DER-MERWE Andre(RSA)

Service Judge:GUBB Trish(NZL)

	н	O-SHUE Jas	on	RAN	MDHANI Nara	ayan
	Game 1	Game 2	Game 3	Game 1	Game 2	Game 3
Total points played	28	31		28	31	
Total points won	21	21		7	10	
Most consecutive points	3	5		1	1	
Match Points		3				
Game Points	1					
Points scored without service	5	8		5	8	
Points scored with service	16	13		2	2	
Biggest lead	14	12			1	
Biggest come back to win the game		1				
Service faults						
Penalties. Yellow / Red / Black Card (Score)						
Successful / Unsuccessful challenges	0/0	0/0		0/0	0/0	

1	HO-SHUE Jason	1	2	3		4	5	6	7			8	9	10		11	121	3 1	14			15	16	17	1	18	19	2	02	Ī		
'	RAMDHANI Narayan				1					2	3				4					5	6				7							
	LIO OLIUE Issau	$\overline{}$	-		$\overline{}$	_	-	_			_	_	_	_				_	$\neg$							$\overline{}$	40	J 4	~~	J	$\Box$	
2	HO-SHUE Jason		1	2		3	4	5			6	1	8	9	10	11	1	2	ď	13	14	15	16	i	17		16	91:	9 20	יו	1	

NOTES

Match points will only be recorded as such, and not also as game points.

LEGEND



## Badminton Men's Singles Round of 32



### **Results**

COKE Dennis (JAM) - MUNGA Victor (KEN) 21-14, 21-17

Court: 3 Match Number: MS124

Court. 5				IVIALCII IN	ullibel. NIS 124
Name	CGA Code Seed	Match	Game 1	Game 2	Game 3
COKE Dennis	JAM	2	21	21	
MUNGA Victor	KEN	0	14	17	
	Duration* (minutes)	27	11	15	
	Longest rally (seconds)	40	19	40	
	Longest rally (strokes)	36	14	36	
	Average rally (seconds)	10	10	11	
	Average rally (strokes)	6	5	7	
	Shuttles used	5	2	3	

Umpire: SEMUGABI Harriet(UGA)

 $\textbf{Service Judge:} \texttt{MUKHERJEE} \ \texttt{Bikash}(\texttt{NZL})$ 

	C	COKE Denni	s	N	MUNGA Victo	or
	Game 1	Game 2	Game 3	Game 1	Game 2	Game 3
Total points played	35	38		35	38	
Total points won	21	21		14	17	
Most consecutive points	3	4		2	2	
Match Points		2				
Game Points	2					
Points scored without service	10	11		10	11	
Points scored with service	11	10		4	6	
Biggest lead	7	5		1	2	
Biggest come back to win the game	1	2				
Service faults					1	
Penalties. Yellow / Red / Black Card (Score)						
Successful / Unsuccessful challenges	0/0	0/0		0/0	0/0	

1	COKE Dennis	1		Π	2	Т	3	4	5			6	7	8		9	10	11	12		131	4	T	Т	1	5	1	61	7 18	3	19		20	2	21		
<u>'</u>	MUNGA Victor		1	2		3				4	5				6					7		8	3 9	) 1	0	1	1			12	2	13		14			
2	COKE Dennis			1	2		3	4			5	6			7	8	9	10	11		12	1	3	1	41	5			10	3		17	18	_  1	9 20		21
4	MUNGA Victor	1	1	Т	T	7	Т	T	4	E		Т	6	17		$\neg$				0			1	0	$\neg \vdash$	1	111	0 4	่า	14/	145			16		17	$\neg$

NOTES

Match points will only be recorded as such, and not also as game points.

LEGEND





KARUNARATNA Dinuka (SRI) - CHAMBERS Ciaran (NIR) 21-7, 21-8

Court: 2 Match Number: MS125

Out ti Z				maton it	uniber. Me 120
Name	CGA Code Seed	Match	Game 1	Game 2	Game 3
KARUNARATNA Dinuka	SRI	2	21	21	
CHAMBERS Ciaran	NIR	0	7	8	
	Duration* (minutes)	26	12	12	
	Longest rally (seconds)	25	19	25	
	Longest rally (strokes)	23	18	23	
	Average rally (seconds)	7	7	8	
	Average rally (strokes)	6	6	7	
	Shuttles used	7	3	4	

Umpire: BARVE Sudip(IND)

Service Judge:TAYLOR Susan(AUS)

	KARU	NARATNA [	Dinuka	CH.	AMBERS Cia	aran
	Game 1	Game 2	Game 3	Game 1	Game 2	Game 3
Total points played	28	29		28	29	
Total points won	21	21		7	8	
Most consecutive points	16	12		2	3	
Match Points		2				
Game Points	4					
Points scored without service	4	4		4	4	
Points scored with service	17	17		3	4	
Biggest lead	17	13				
Biggest come back to win the game						
Service faults						
Penalties. Yellow / Red / Black Card (Score)						
Successful / Unsuccessful challenges	0/0	0/0		0/0	0/0	

1	KARUNARATNA Dinuka	1		2	3	i ∣ 4	5	5   €	3   7	7   8	∣9	10	) 11	12	13	14	15	16	17	18		19			20				21	i
'	CHAMBERS Ciaran		1				Т					П									2		3	4		5	6	7		ı
2	KARUNARATNA Dinuka	1	2		3	4	5	5 6	3	Т	7	Τ	Τ	Γ		8	9	10	11	12	13	14	15	16	17	18	19	20	П	21

NOTES

Match points will only be recorded as such, and not also as game points.

LEGEND





VIJAYANATH Prakash (RSA) - **PAUL Georges Julien (MRI)**13-21, 15-21

Court: 2 Match Number: MS126

Name	CGA Code Seed	Match	Game 1	Game 2	Game 3
VIJAYANATH Prakash	RSA	0	13	15	
PAUL Georges Julien	MRI (6)	2	21	21	
	Duration* (minutes)	24	11	12	
	Longest rally (seconds)	28	28	20	
	Longest rally (strokes)	24	24	16	
	Average rally (seconds)	8	9	8	
	Average rally (strokes)	5	5	5	
	Shuttles used	7	4	3	

Umpire: TAYLOR Susan(AUS) Service Judge:BARVE Sudip(IND)

	VIJA	YANATH Pra	akash	PAU	L Georges J	lulien
	Game 1	Game 2	Game 3	Game 1	Game 2	Game 3
Total points played	34	36		34	36	
Total points won	13	15		21	21	
Most consecutive points	2	1		4	3	
Match Points					3	
Game Points				1		
Points scored without service	7	11		8	11	
Points scored with service	6	4		13	10	
Biggest lead				8	7	
Biggest come back to win the game						
Service faults						
Penalties. Yellow / Red / Black Card (Score)						
Successful / Unsuccessful challenges	0/0	0/0		0/0	0/0	

1	VIJAYANATH Prakash		1	1	П			2	3	ī			T		Τ		4	Τ		Г	1	5			6	1	7	8			Т			9	1	0		11	12	13	3				Τ	Т	٦
1	PAUL Georges Julien	1	Г		2	3	3			1	4	5	5	6	7	7		T	8	9	T	T	10	11		T	T		12	2 1	3	14	15		Г	1	16				1	7 1	18	19	2	02	:1
																		_		_	_																				_					_	_
2	VIJAYANATH Prakash		Γ	Ī	1			2		Ī		Ī		3		4		T		5	Ī	1	6		Ī	Ţ	7	8		Ī	Ī			9	1	0	1		11		1	2	 	13	3	1	41

NOTES

Match points will only be recorded as such, and not also as game points.

LEGEND





JOE Anthony (AUS) - BHATTI Muhammad Irfan Saeed (PAK) 22-20, 21-18

Court: 2 Match Number: MS127

Ourt. 2				Waterin	ulliber. MO12
Name	CGA Code Seed	Match	Game 1	Game 2	Game 3
JOE Anthony	AUS	2	22	21	
BHATTI Muhammad Irfan Saeed	PAK	0	20	18	
	Duration* (minutes)	40	19	21	
	Longest rally (seconds)	50	46	50	
	Longest rally (strokes)	42	42	40	
	Average rally (seconds)	13	12	14	
	Average rally (strokes)	8	8	9	
	Shuttles used	16	8	8	

Umpire: ZUO Justin(NZL)

Service Judge:de ALWIS EDIRISINGHE Lakpriya(SRI)

		JOE Anthon	у	BHATTI M	luhammad Ir	fan Saeed
	Game 1	Game 2	Game 3	Game 1	Game 2	Game 3
Total points played	42	39		42	39	
Total points won	22	21		20	18	
Most consecutive points	5	4		2	3	
Match Points		2				
Game Points	2					
Points scored without service	9	10		8	10	
Points scored with service	12	11		12	8	
Biggest lead	4	3		3	3	
Biggest come back to win the game	3	3				
Service faults						
Penalties. Yellow / Red / Black Card (Score)						
Successful / Unsuccessful challenges	0/0	0/0		0/0	0/0	

1	JOE Anthony				2		3	4	5	6	7	8			9				1	0		1	11	12	13			14	11:	5		Τ	1	6	T			17	18	19	92	20	12	21	22
_ '	BHATTI Muhammad Irfan Saeed	1	2	3		4							5	6		7	8	9		1	0 1	1				12	13	3		14	41	5 1	6	1	7 1	8	19				Ι	2	20		
2	JOE Anthony		1	2		3	4			5	6	7				8	9			Т		1	10		11	12	1			13	3 1	4	1	5 1	6 1	7	18	19		20	0	2	21		
-	BHATTI Muhammad Irfan Saeed	1			2			3	4				5	6	7			8	9	1	0 1	1		12			13	3 14	115	5		1	6						17	7	1	8			

NOTES

Match points will only be recorded as such, and not also as game points.

LEGEND





PAUL Christopher Jean (MRI) - PRANNOY H. S. (IND) 14-21, 6-21

Court: 1 Match Number: MS128

Court. 1				Water N	ulliber. MS 120
Name	CGA Code Seed	Match	Game 1	Game 2	Game 3
PAUL Christopher Jean	MRI	0	14	6	
PRANNOY H. S.	IND (3)	2	21	21	
	Duration* (minutes)	32	17	13	
	Longest rally (seconds)	38	38	24	
	Longest rally (strokes)	36	36	20	
	Average rally (seconds)	12	13	11	
	Average rally (strokes)	8	9	7	
	Shuttles used	9	5	4	

Umpire: PILVEN Greg(AUS)

Service Judge:TAN AI TENG Kristil(MAS)

	PAUL	_ Christophe	r Jean	P	RANNOY H.	S.
	Game 1	Game 2	Game 3	Game 1	Game 2	Game 3
Total points played	35	27		35	27	
Total points won	14	6		21	21	
Most consecutive points	3	1		3	7	
Match Points					1	
Game Points				1		
Points scored without service	9	5		9	5	
Points scored with service	5	1		12	16	
Biggest lead	3	2		7	15	
Biggest come back to win the game				3	2	
Service faults						
Penalties. Yellow / Red / Black Card (Score)						
Successful / Unsuccessful challenges	0/0	0/0		0/0	0/0	

1	PAUL Christopher Jean		Γ	1	2	2 3	3		4	П		5	6	7	8					9		10		Γ	11	1	1:	2	Γ			1	3	1	4		
'	PRANNOY H. S.	1	2	П	Τ		Τ;	3	Π.	4	5					6	7	8	9		10		11	12	2	1	3	14	11	5 1	61	7	1	8	1	9 20	21
	PAUL Christopher Jean	1	2		Т								2					4		5										1							
2	1 7 OE Officiopher dear	١.	4		-			- 1					١٥					4		S						0	١.		1								

NOTES

Match points will only be recorded as such, and not also as game points.

LEGEND





YANG Brian (CAN) - RICKETTS Samuel (JAM) 21-9, 21-13

Court: 1 Match Number: MS129

oourt.				maton it	uniber. Me 120
Name	CGA Code Seed	Match	Game 1	Game 2	Game 3
YANG Brian	CAN	2	21	21	
RICKETTS Samuel	JAM	0	9	13	
	Duration* (minutes)	27	12	14	
	Longest rally (seconds)	29	29	28	
	Longest rally (strokes)	23	23	20	
	Average rally (seconds)	11	11	12	
	Average rally (strokes)	7	7	7	
	Shuttles used	12	7	5	

Umpire: SPEIGHT Gail(AUS)

Service Judge:de ALWIS EDIRISINGHE Lakpriya(SRI)

		YANG Brian	l	RIC	CKETTS San	nuel
	Game 1	Game 2	Game 3	Game 1	Game 2	Game 3
Total points played	30	34		30	34	
Total points won	21	21		9	13	
Most consecutive points	4	3		2	3	
Match Points		1				
Game Points	2					
Points scored without service	7	8		6	8	
Points scored with service	14	13		3	5	
Biggest lead	12	8		1	4	
Biggest come back to win the game	1	4				
Service faults						
Penalties. Yellow / Red / Black Card (Score)						
Successful / Unsuccessful challenges	0/0	0/0		0/0	0/0	

1	YANG Brian		1	1		2	3	3	4		5	6			Τ	7	7	8	9	10		1	1 1	2	13		1	4	5	16	17	1	1	18	19	20	)	2	21				
'	RICKETTS Samuel	1	Π	7	2		П	П		Γ			3	4	5	iΤ					6		Τ			7		Т				8					9						
	YANG Brian		Τ	Т			1	1	2	3	3	4		5	Τ	16	3	7		8	9	1	0	Т		11	1 1	2	Ţ.	13	14	1:	5 1	16		Г	1	7		18	19	20	2

NOTES

Match points will only be recorded as such, and not also as game points.

LEGEND



### Badminton Men's Singles Round of 32



### **Results**

**LOH Kean Yew (SGP)** - MERRILEES Kieran (SCO) **21-12**, **18-21**, **21-18** 

Court: 2 Match Number: MS130

Name	CGA Code Seed	Match	Game 1	Game 2	Game 3
LOH Kean Yew	SGP	2	21	18	21
MERRILEES Kieran	SCO (7)	1	12	21	18
	Duration* (minutes)	61	16	20	22
	Longest rally (seconds)	61	25	24	61
	Longest rally (strokes)	25	22	21	25
	Average rally (seconds)	11	12	10	11
	Average rally (strokes)	7	8	7	6
	Shuttles used	24	6	7	11

Umpire: SOOKDEO Shaun(TTO)

Service Judge:MARTIN Kelvin(BAR)

	L	OH Kean Ye	w	ME	RRILEES Ki	eran
	Game 1	Game 2	Game 3	Game 1	Game 2	Game 3
Total points played	33	39	39	33	39	39
Total points won	21	18	21	12	21	18
Most consecutive points	4	3	6	1	4	2
Match Points			2			
Game Points	1				2	
Points scored without service	9	8	12	8	9	11
Points scored with service	12	10	9	4	12	7
Biggest lead	9	3	3	2	3	4
Biggest come back to win the game	2		4		3	
Service faults					1	
Penalties. Yellow / Red / Black Card (Score)						
Successful / Unsuccessful challenges	0/0	0/0	0/0	0/0	0/0	0/0

1	LOH Kean Yew			1	2		3	4	5			6	7		8	9	T	10 1	111	2 1	3 1	14	-	15	T		16		17	18	1	192	02	1					
_ '	MERRILEES Kieran	1	2			3				4	5			6			7						8		9	10		11		1	2								
							_	_																															_
2	LOH Kean Yew	1	2				3			4	5	6			7	- 18	8	9   1	10 1	1	1	12		- 1	13	14				1	5	16 1	7					18	
	MERRILEES Kieran			1	2	3		4	5				6	7		8					9	•	10	11			12	13	14	15			1	61	7 18	3 19	20	1	21
2	LOH Kean Yew		1		2	3			4				5		6			7	В	9 1	0 1	11/	12	13			14	15		16	1	17	1	8		19	20		21
3	MERRILEES Kieran	1		2			3	4		5	6	7		8		9 1	10			T		T			11	12	T		13	1	4	1	5	1	6 17	7		18	٦

NOTES

Match points will only be recorded as such, and not also as game points.

LEGEND





KASIRYE Brian (UGA) - BONKOWSKY Nicholas (TTO) 15-21, 21-10, 21-11

Court: 3 Match Number: MS131

Name	CGA Code Seed	Match	Game 1	Game 2	Game 3
KASIRYE Brian	UGA	2	15	21	21
BONKOWSKY Nicholas	TTO	1	21	10	11
	Duration* (minutes)	38	13	10	12
	Longest rally (seconds)	34	32	27	34
	Longest rally (strokes)	29	27	21	29
	Average rally (seconds)	11	12	10	11
	Average rally (strokes)	6	7	5	7
	Shuttles used	7	3	2	2

Umpire: GUBB Trish(NZL)

Service Judge: YUH-CHERNG Ting (SGP)

	К	ASIRYE Bria	an	BON	COWSKY Nic	cholas
	Game 1	Game 2	Game 3	Game 1	Game 2	Game 3
Total points played	36	31	32	36	31	32
Total points won	15	21	21	21	10	11
Most consecutive points	3	3	6	3	2	2
Match Points			1			
Game Points		2		1		
Points scored without service	10	8	6	11	7	6
Points scored with service	5	13	15	10	3	5
Biggest lead	1	11	10	6	1	2
Biggest come back to win the game		1	2	1		
Service faults					1	
Penalties. Yellow / Red / Black Card (Score)						
Successful / Unsuccessful challenges	0/0	0/0	0/0	0/0	0/0	0/0

1	KASIRYE Brian		1	2		3			4					5	6	7	8		9		1	0	1	11	12		Т		1	13	Т	T.	14	1	5		٦
'	BONKOWSKY Nicholas	1			2		3	4		5	6	7	8					9		10 1	1	1	12		•	13	14	151	6	1	7	18	1	19	2	02	1
2	KASIRYE Brian		1	2		3	4	5	6		7	8				9	10	11	12	1	3 1	41	151	16	_	17	18	19	2	20	_ ;	21					
-	BONKOWSKY Nicholas	1			2					3			4	5	6					7		T		T	8			,	9	1	0						
	KASIRYE Brian	1	2				3	4				5	6		7	8	9	10	11	12 1	3	1	141	15	16		17	18		1	9	202	21				
S	BONKOWSKY Nicholas	T		1	2	3			1	5	6			7				$\neg$	$\neg$		8	2		$\neg$	$\neg$	9	$\neg$	1	01	1	$\neg$	$\neg$					

NOTES

Match points will only be recorded as such, and not also as game points.

LEGEND





LI Benjamin (IOM) - **LEE Chong Wei (MAS) 6-21, 3-21** 

Court: 1 Match Number: MS132

Ourt. 1				maton n	uniber. Me lez
Name	CGA Code Seed	Match	Game 1	Game 2	Game 3
LI Benjamin	IOM	0	6	3	
LEE Chong Wei	MAS (2)	2	21	21	
	Duration* (minutes)	22	11	10	
	Longest rally (seconds)	33	27	33	
	Longest rally (strokes)	30	23	30	
	Average rally (seconds)	11	11	11	
	Average rally (strokes)	7	7	8	
	Shuttles used	5	3	2	

Umpire: SOOKDEO Shaun(TTO)

Service Judge:TAYLOR Susan(AUS)

		LI Benjamin		LE	EE Chong W	/ei
	Game 1	Game 2	Game 3	Game 1	Game 2	Game 3
Total points played	27	24		27	24	
Total points won	6	3		21	21	
Most consecutive points				7	7	
Match Points					2	
Game Points				1		
Points scored without service	6	3		6	3	
Points scored with service				15	18	
Biggest lead				15	18	
Biggest come back to win the game						
Service faults						
Penalties. Yellow / Red / Black Card (Score)						
Successful / Unsuccessful challenges	0/1	0/0		0/0	0/0	

1	LI Benjamin			Γ		1		2			3									4		5		6		
l '	LEE Chong Wei	1	2	3	4		5		6	7		8	9	10	11	12	13	14	15		16		17		18 1	9 20 21
2	LI Benjamin	Π								1								2						3		

NOTES

Match points will only be recorded as such, and not also as game points.

LEGEND



# Badminton Men's Singles Round of 16



### **Results**

KIDAMBI Srikanth (IND) - KARUNARATNE Niluka (SRI) 21-10, 21-10

Court: 2 Match Number: MS133

Court. 2				Water	ullibel. Molo
Name	CGA Code Seed	Match	Game 1	Game 2	Game 3
KIDAMBI Srikanth	IND (1)	2	21	21	
KARUNARATNE Niluka	SRI	0	10	10	
	Duration* (minutes)	34	16	17	
	Longest rally (seconds)	38	27	38	
	Longest rally (strokes)	37	27	37	
	Average rally (seconds)	9	11	8	
	Average rally (strokes)	7	8	7	
	Shuttles used	16	5	11	

Umpire: MARTIN Kelvin(BAR)

Service Judge:SPEIGHT Gail(AUS)

	KIE	OAMBI Srika	nth	KARI	JNARATNE	Niluka
	Game 1	Game 2	Game 3	Game 1	Game 2	Game 3
Total points played	31	31		31	31	
Total points won	21	21		10	10	
Most consecutive points	4	3		2		
Match Points		1				
Game Points	1					
Points scored without service	9	10		8	10	
Points scored with service	12	11		2		
Biggest lead	11	11				
Biggest come back to win the game						
Service faults						
Penalties. Yellow / Red / Black Card (Score)						
Successful / Unsuccessful challenges	0/0	0/0		0/0	0/0	

1	KIDAMBI Srikanth	1	2		3	4	5	5 (	6 7	7		В		9 ·	10	11		12	13	3	Г		1	4	1	5	16	17		18	19	9	20	21
	KARUNARATNE Niluka			1				Τ			2		3				4			5	6	7		8	3				9			1	0	
2	KIDAMBI Srikanth	1		2	3	4	5	5	6	6	7		8		9		10		11	12	2	1:	3 1	4	1	5	16		17	18	19	9	20	21
-	KARUNARATNE Niluka		1				Т	1	2	Т	:	3		4	П	5		6			7			18	3	T	П	9				1		

NOTES

Match points will only be recorded as such, and not also as game points.

LEGEND





NG Zin Rei Ryan (SGP) - GOONETHILLEKA Buwaneka (SRI) 21-9, 10-21, 21-19

Court: 3 Match Number: MS134

Name	CGA Code Seed	Match	Game 1	Game 2	Game 3
NG Zin Rei Ryan	SGP (8)	2	21	10	21
GOONETHILLEKA Buwaneka	SRI	1	9	21	19
	Duration* (minutes)	47	10	15	20
	Longest rally (seconds)	38	22	38	26
	Longest rally (strokes)	30	16	30	21
	Average rally (seconds)	9	9	10	9
	Average rally (strokes)	5	5	6	6
	Shuttles used	24	5	8	11

Umpire: SAIRALLY Yassan(MRI)

Service Judge: UPADHYE Vrushali(IND)

	NO	G Zin Rei Ry	an	GOONE	THILLEKA B	uwaneka
	Game 1	Game 2	Game 3	Game 1	Game 2	Game 3
Total points played	30	31	40	30	31	40
Total points won	21	10	21	9	21	19
Most consecutive points	6	2	3	1	4	3
Match Points			1			
Game Points	1				1	
Points scored without service	8	8	10	7	9	9
Points scored with service	13	2	11	2	12	10
Biggest lead	12	2	2	1	11	3
Biggest come back to win the game	1		3		2	
Service faults						
Penalties. Yellow / Red / Black Card (Score)						
Successful / Unsuccessful challenges	0/0	0/0	0/0	0/0	0/0	0/0

1	NG Zin Rei Ryan	Г	1	2	3	4	5	6	7		8	9	1	10 1	1	12	13			14	П	15	16	17	18		19		20	21													
'	GOONETHILLEKA Buwaneka	1								2		3	3		4			5	6		7					8		9															
				•										•	•			•											•	_	-												
2	NG Zin Rei Ryan		1	2	3		4				5	6	3 🗆	7		Т	8					9				10						]											
	GOONETHILLEKA Buwaneka	1				2		3	4	5		6	7	7	8	9		10	11	12	13		14	15	16		17	18	19	20	21	1											
																																_											
2	NG Zin Rei Ryan	1	2				3				4	5 6	3 7	7	8	9					10	11			12	13			14		15	į	1	16	17	18	19	)	Т	7:	20	) 2	1
3	GOONETHILLEKA Buwaneka			1	2	3		4	5	6				7			8	9	10	11			12	13			14	15		16	ò	17	7	T				18	8 1	9		Т	٦

NOTES

Match points will only be recorded as such, and not also as game points.

LEGEND





OUSEPH Rajiv (ENG) - MULENGA Kalombo (ZAM) 21-8, 21-10

Court: 1 Match Number: MS135

oourt.				Matchill	uniber. Moro
Name	CGA Code Seed	Match	Game 1	Game 2	Game 3
OUSEPH Rajiv	ENG (4)	2	21	21	
MULENGA Kalombo	ZAM	0	8	10	
	Duration* (minutes)	23	10	11	
	Longest rally (seconds)	31	31	23	
	Longest rally (strokes)	23	23	15	
	Average rally (seconds)	12	13	12	
	Average rally (strokes)	7	7	7	
	Shuttles used	3	1	2	

Umpire: BRAMLEY Richard(NZL)

Service Judge:SEMUGABI Harriet(UGA)

	C	USEPH Raj	iv	MUI	LENGA Kalo	mbo
	Game 1	Game 2	Game 3	Game 1	Game 2	Game 3
Total points played	29	31		29	31	
Total points won	21	21		8	10	
Most consecutive points	7	4		1	1	
Match Points		3				
Game Points	2					
Points scored without service	7	7		7	7	
Points scored with service	14	14		1	3	
Biggest lead	13	12			2	
Biggest come back to win the game		2				
Service faults						
Penalties. Yellow / Red / Black Card (Score)						
Successful / Unsuccessful challenges	0/0	0/0		0/0	0/0	

1	OUSEPH Rajiv	1	Τ		2	3	4	5	6	7	8	9		10	11			12		131	4	1	5	10	6 17	118	3 19	92	0	21	1	
'	MULENGA Kalombo		1	1							П		2			3	4		5			6	7	Т				Т	8		7	
																															_	
2	OUSEPH Rajiv		T	1	1	2	3	Γ	4	5	6	7	8		9	10	11	12		131	4	1	5 1	6 1	7	Γ	18	8 1	9 20	)	- T	_

NOTES

Match points will only be recorded as such, and not also as game points.

LEGEND



### Badminton Men's Singles Round of 16



### **Results**

**HO-SHUE Jason (CAN)** - COKE Dennis (JAM) 21-10, 21-10

Court: 1 Match Number: MS136

Name	CGA Code Seed	Match	Game 1	Game 2	Game 3
HO-SHUE Jason	CAN (5)	2	21	21	
COKE Dennis	JAM	0	10	10	
	Duration* (minutes)	28	14	13	
	Longest rally (seconds)	50	50	19	
	Longest rally (strokes)	42	42	16	
	Average rally (seconds)	9	11	8	
	Average rally (strokes)	6	8	5	
	Shuttles used	12	6	6	

Umpire: SOOKDEO Shaun(TTO)

Service Judge:TAYLOR Susan(AUS)

	н	O-SHUE Jas	on	(	COKE Denni	s
	Game 1	Game 2	Game 3	Game 1	Game 2	Game 3
Total points played	31	31		31	31	
Total points won	21	21		10	10	
Most consecutive points	6	8		2	1	
Match Points		2				
Game Points	4					
Points scored without service	5	8		5	8	
Points scored with service	16	13		5	2	
Biggest lead	13	11				
Biggest come back to win the game						
Service faults						
Penalties. Yellow / Red / Black Card (Score)						
Successful / Unsuccessful challenges	0/0	0/0		0/0	0/0	

HO-SHUE Jason	1	2	3	4	5	6	7	7			8	9		10	0 1	1 1:	2 1	3		14	4		1	5 1	6 1	17	18	19	20				21
COKE Dennis							Т	-	1	2			3		П			4	5	Т	6	7	П					П		8	9	10	П
HO-SHUE Jason	1		2	3	4	5	ī	- (	6			7	8	9	1	0 1	11	2 1:	3 1	41:	5	10	6		<b>1</b>	17		18		19	20		21
COKE Dennis		1					1	2		3	4										5		6	7	7		8	П	9			10	П
	HO-SHUE Jason COKE Dennis  HO-SHUE Jason COKE Dennis	COKE Dennis  HO-SHUE Jason 1	COKE Dennis  HO-SHUE Jason 1	COKE Dennis  HO-SHUE Jason  1 2	COKE Dennis         1         2         3           HO-SHUE Jason         1         2         3	COKE Dennis         1         2         3         4	COKE Dennis         1         2         3         4         5           HO-SHUE Jason         1         2         3         4         5	COKE Dennis         1         2         3         4         5           HO-SHUE Jason         1         2         3         4         5	COKE Dennis         1         2         3         4         5	COKE Dennis         1           HO-SHUE Jason         1         2         3         4         5         6	COKE Dennis         1         2           HO-SHUE Jason         1         2         3         4         5         6	COKE Dennis         1 2           HO-SHUE Jason         1 2 3 4 5 6	COKE Dennis         1 2 3 4 5 6 7           HO-SHUE Jason         1 2 3 4 5 6 7	COKE Dennis         1 2 3           HO-SHUE Jason         1 2 3 4 5 6 7 8	COKE Dennis         1 2 3           HO-SHUE Jason         1 2 3 4 5 6 7 8 9	COKE Dennis         1 2 3           HO-SHUE Jason         1 2 3 4 5 6 7 8 9 10	COKE Dennis         1 2 3 4 5 6 7 8 9 10 1:           HO-SHUE Jason         1 2 3 4 5 6 7 8 9 10 1:	COKE Dennis         1 2 3 4 5 6 7 8 9 10 11 1.	COKE Dennis         1 2 3 4 5 6 7 8 9 10 11 213           HO-SHUE Jason         1 2 3 4 5 6 7 8 9 10 11 12 13	COKE Dennis         1 2 3 4 5           HO-SHUE Jason         1 2 3 4 5 6 7 8 9 10 11 12 13 1.	COKE Dennis         1 2 3 4 5           HO-SHUE Jason         1 2 3 4 5 6 7 8 9 10 11 12 13 14 15	COKE Dennis         1 2 3 4 5 6           HO-SHUE Jason         1 2 3 4 5 6 7 8 9 10 11 12 13 14 15	COKE Dennis         1         2         3         4         5         6         7           HO-SHUE Jason         1         2         3         4         5         6         7         8         9         10         11         12         13         14         15         16         1         7         8         9         10         11         12         13         14         15         16         10         10         11         12         13         14         15         16         10         10         11         12         13         14         15         16         10         10         11         12         13         14         15         16         10         10         11         12         13         14         15         16         10         10         11         12         13         14         15         16         10         10         11         12         13         14         15         16         10         10         11         12         13         14         15         16         10         10         11         12         13         14         15         16         10 </td <td>COKE Dennis         1         2         3         4         5         6         7           HO-SHUE Jason         1         2         3         4         5         6         7         8         9         10         11         12         16</td> <td>COKE Dennis         1 2 3 4 5 6 7           HO-SHUE Jason         1 2 3 4 5 6 7 8 9 10 11 12 13 14 15 16</td> <td>COKE Dennis         1         2         3         4         5         6         7           HO-SHUE Jason         1         2         3         4         5         6         7         8         9         10         11         12         13         14         15         16         1</td> <td>COKE Dennis         1         2         3         4         5         6         7           HO-SHUE Jason         1         2         3         4         5         6         7         8         9         10         11         12         13</td> <td>COKE Dennis         1 2 3 4 5 6 7           HO-SHUE Jason         1 2 3 4 5 6 7 8 9 10 11 12 13 14 15 16 17</td> <td>COKE Dennis         1         2         3         4         5         6         7         8           HO-SHUE Jason         1         2         3         4         5         6         7         8         9         10         11         12         13         14         15         16         17         18</td> <td>COKE Dennis         1         2         3         4         5         6         7           HO-SHUE Jason         1         2         3         4         5         6         7         8         9         10         11         12         13         14         15         16         17         18</td> <td>COKE Dennis       1 2 3 4 5 6 7       8         HO-SHUE Jason       1 2 3 4 5 6 7 8 9 10 11 12 13 14 15 16 17 18 19</td> <td>COKE Dennis       1       2       3       4       5       6       7       8       9         HO-SHUE Jason       1       2       3       4       5       6       7       8       9       10       11       12       13       14       15       16       17       18       19       20</td> <td>COKE Dennis       1 2 3 4 5 6 7 8 9 10         HO-SHUE Jason       1 2 3 4 5 6 7 8 9 10 11 12 13 14 15 16 17 18 19 20</td>	COKE Dennis         1         2         3         4         5         6         7           HO-SHUE Jason         1         2         3         4         5         6         7         8         9         10         11         12         16	COKE Dennis         1 2 3 4 5 6 7           HO-SHUE Jason         1 2 3 4 5 6 7 8 9 10 11 12 13 14 15 16	COKE Dennis         1         2         3         4         5         6         7           HO-SHUE Jason         1         2         3         4         5         6         7         8         9         10         11         12         13         14         15         16         1	COKE Dennis         1         2         3         4         5         6         7           HO-SHUE Jason         1         2         3         4         5         6         7         8         9         10         11         12         13	COKE Dennis         1 2 3 4 5 6 7           HO-SHUE Jason         1 2 3 4 5 6 7 8 9 10 11 12 13 14 15 16 17	COKE Dennis         1         2         3         4         5         6         7         8           HO-SHUE Jason         1         2         3         4         5         6         7         8         9         10         11         12         13         14         15         16         17         18	COKE Dennis         1         2         3         4         5         6         7           HO-SHUE Jason         1         2         3         4         5         6         7         8         9         10         11         12         13         14         15         16         17         18	COKE Dennis       1 2 3 4 5 6 7       8         HO-SHUE Jason       1 2 3 4 5 6 7 8 9 10 11 12 13 14 15 16 17 18 19	COKE Dennis       1       2       3       4       5       6       7       8       9         HO-SHUE Jason       1       2       3       4       5       6       7       8       9       10       11       12       13       14       15       16       17       18       19       20	COKE Dennis       1 2 3 4 5 6 7 8 9 10         HO-SHUE Jason       1 2 3 4 5 6 7 8 9 10 11 12 13 14 15 16 17 18 19 20

NOTES

Match points will only be recorded as such, and not also as game points.

LEGEND





**KARUNARATNA Dinuka (SRI)** - PAUL Georges Julien (MRI) 23-21, 22-20

Court: 3 Match Number: MS137

Name	CGA Code Seed	Match	Game 1	Game 2	Game 3
KARUNARATNA Dinuka	SRI	2	23	22	
PAUL Georges Julien	MRI (6)	0	21	20	
	Duration* (minutes)	39	21	18	
	Longest rally (seconds)	38	38	36	
	Longest rally (strokes)	36	29	36	
	Average rally (seconds)	11	12	11	
	Average rally (strokes)	8	9	7	
	Shuttles used	15	9	6	

Umpire: ZUO Justin(NZL) Service Judge:ISMAIL Nazib(BAN)

	KARU	INARATNA [	Dinuka	PAU	IL Georges J	ulien
	Game 1	Game 2	Game 3	Game 1	Game 2	Game 3
Total points played	44	42		44	42	
Total points won	23	22		21	20	
Most consecutive points	7	4		4	3	
Match Points		1				
Game Points	2			1	3	
Points scored without service	7	10		7	10	
Points scored with service	16	12		14	10	
Biggest lead	7	3		4	5	
Biggest come back to win the game	4	5				
Service faults						
Penalties. Yellow / Red / Black Card (Score)						
Successful / Unsuccessful challenges	0/0	0/0		0/0	0/0	

	KARUNARATNA Dinuka		1	2	3	4	5	6	7	8					9	10					•	11	12		1	3			-	14	15	16	17	18 1	9		20	)		21
1	PAUL Georges Julien	1									2	3	4	5			6	7	8	9	10	Т	1	112	2	13	15	16	17	Т			Т		1	81	9	20	21	П
'	KARUNARATNA Dinuka	22	23						•		•															•														
	PAUL Georges Julien																																							

2	KARUNARATNA Dinuka			1	2	3	4		5		6	7	8		- 1					10	11		12				13	1	14	1	5 16 17	1	18 1	9 2	21	22
-	PAUL Georges Julien	1	2			Т	Π;	3 4	П	5		П	П	6	7	8	9	10	11			213	3	14 1	5 10	6 17	7	18	1	9		20				П

#### NOTES

Match points will only be recorded as such, and not also as game points.

#### LEGEND



### Badminton Men's Singles Round of 16



### **Results**

JOE Anthony (AUS) - **PRANNOY H. S. (IND) 18-21, 11-21** 

Court: 2 Match Number: MS138

Jourt. 2				Matchill	uniber. Moro
Name	CGA Code Seed	Match	Game 1	Game 2	Game 3
JOE Anthony	AUS	0	18	11	
PRANNOY H. S.	IND (3)	2	21	21	
	Duration* (minutes)	36	20	15	
	Longest rally (seconds)	31	31	24	
	Longest rally (strokes)	29	29	19	
	Average rally (seconds)	10	12	9	
	Average rally (strokes)	8	9	7	
	Shuttles used	16	8	8	

Umpire: de ALWIS EDIRISINGHE Lakpriya(SRI)

Service Judge:ROBERTSON Kamasha(TTO)

		JOE Anthony	/	P	RANNOY H.	S.
	Game 1	Game 2	Game 3	Game 1	Game 2	Game 3
Total points played	39	32		39	32	
Total points won	18	11		21	21	
Most consecutive points	1	3		5	6	
Match Points					1	
Game Points				2		
Points scored without service	12	8		12	8	
Points scored with service	6	3		9	13	
Biggest lead	3	1		4	10	
Biggest come back to win the game				3	1	
Service faults						
Penalties. Yellow / Red / Black Card (Score)						
Successful / Unsuccessful challenges	0/0	0/0		0/0	0/0	

1	JOE Anthony	1	2		3	4							5	6		7			8	9				10	11			12		13	1	41	5	16	1	17	18	
'	PRANNOY H. S.			1			2	3	4	5	6	7			8		9	10			11	12	13			14	15		16	1	17		18	3	19	20		21
2	JOE Anthony	1		2		3		Г						4					5		6	7	8	9			10			1	11							
	PRANNOY H. S.		4		1		3	1	E	6	7	8	9		40	44	12	12	П	14		$\neg$			15	16		47	18	40	1	02	4					

NOTES

Match points will only be recorded as such, and not also as game points.

LEGEND



### Badminton Men's Singles Round of 16



### **Results**

YANG Brian (CAN) - **LOH Kean Yew (SGP) 16-21, 17-21** 

Court: 2 Match Number: MS139

Court. 2				Water	ullibel. Molo
Name	CGA Code Seed	Match	Game 1	Game 2	Game 3
YANG Brian	CAN	0	16	17	
LOH Kean Yew	SGP	2	21	21	
	Duration* (minutes)	29	13	15	
	Longest rally (seconds)	27	26	27	
	Longest rally (strokes)	25	23	25	
	Average rally (seconds)	10	10	10	
	Average rally (strokes)	7	7	7	
	Shuttles used	9	4	5	

Umpire: HOARE Kelly(AUS) Service Judge: TURNER David(AUS)

		YANG Brian	1	_ L	OH Kean Ye	w
	Game 1	Game 2	Game 3	Game 1	Game 2	Game 3
Total points played	37	38		37	38	
Total points won	16	17		21	21	
Most consecutive points	2	2		3	4	
Match Points					1	
Game Points				2		
Points scored without service	13	9		13	9	
Points scored with service	3	8		8	12	
Biggest lead	1	4		6	4	
Biggest come back to win the game				1	4	
Service faults						
Penalties. Yellow / Red / Black Card (Score)						
Successful / Unsuccessful challenges	0/0	0/0		0/0	0/0	

1	YANG Brian	1			2	!		3		4		5		6					7	T	8	9	10				11				12	13	3	14	4	1:	5	10	6	٦
	LOH Kean Yew		1	2		٠,	3		4		5		6		7	8	9	10		11				12	13	14		15	16	17			18	3	1	9	20	0	2	21
2	YANG Brian	1		l	2	: 3	3	4		5	6	7	1	8	1	1	9	10	1	1			11	12						13	14		Г	Τ	1:	5 10	ô	1	7	Т

NOTES

Match points will only be recorded as such, and not also as game points.

LEGEND





KASIRYE Brian (UGA) - **LEE Chong Wei (MAS)** 6-21, 6-21

Court: 2 Match Number: MS140

Court. 2				Water	ulliber. Mo 140
Name	CGA Code Seed	Match	Game 1	Game 2	Game 3
KASIRYE Brian	UGA	0	6	6	
LEE Chong Wei	MAS (2)	2	21	21	
	Duration* (minutes)	24	12	10	
	Longest rally (seconds)	31	31	19	
	Longest rally (strokes)	26	26	16	
	Average rally (seconds)	10	12	8	
	Average rally (strokes)	7	9	6	
	Shuttles used	8	3	5	

Umpire: BARVE Sudip(IND)

 $\textbf{Service Judge:} \texttt{MUKHERJEE} \ \texttt{Bikash}(\texttt{NZL})$ 

	К	ASIRYE Bria	an	LI	EE Chong W	/ei
	Game 1	Game 2	Game 3	Game 1	Game 2	Game 3
Total points played	27	27		27	27	
Total points won	6	6		21	21	
Most consecutive points	1	1		11	7	
Match Points					1	
Game Points				3		
Points scored without service	5	5		5	5	
Points scored with service	1	1		16	16	
Biggest lead	1			16	15	
Biggest come back to win the game				1		
Service faults						
Penalties. Yellow / Red / Black Card (Score)						
Successful / Unsuccessful challenges	0/0	0/0		0/0	0/0	

1	KASIRYE Brian	1							2													3		4		5	6
l '	LEE Chong Wei		1	2	3	4	5	6	П	7	8	9	10	11	12	13	14	15	16	17	18		19		20		21
2	KASIRYE Brian		1						1			2	3				4					5				6	

NOTES

Match points will only be recorded as such, and not also as game points.

LEGEND



# Badminton Men's Singles Quarterfinals



### **Results**

**KIDAMBI Srikanth (IND)** - NG Zin Rei Ryan (SGP) **21-15**, **21-12** 

Court: 1 Match Number: MS141

Court. 1				Waterin	ullibel. MO14
Name	CGA Code Seed	Match	Game 1	Game 2	Game 3
KIDAMBI Srikanth	IND (1)	2	21	21	
NG Zin Rei Ryan	SGP (8)	0	15	12	
	Duration* (minutes)	35	17	17	
	Longest rally (seconds)	31	31	16	
	Longest rally (strokes)	33	33	17	
	Average rally (seconds)	7	8	7	
	Average rally (strokes)	6	7	5	
	Shuttles used	9	5	4	

Umpire: ISMAIL Nazib(BAN) Service Judge: TAYLOR Susan(AUS)

	KIE	OAMBI Srika	nth	N	G Zin Rei Ry	an
	Game 1	Game 2	Game 3	Game 1	Game 2	Game 3
Total points played	36	33		36	33	
Total points won	21	21		15	12	
Most consecutive points	2	3		1	2	
Match Points		1				
Game Points	3					
Points scored without service	11	9		11	9	
Points scored with service	10	12		4	3	
Biggest lead	7	9			2	
Biggest come back to win the game		2				
Service faults					1	
Penalties. Yellow / Red / Black Card (Score)						
Successful / Unsuccessful challenges	0/1	0/0		0/0	0/2	

1	KIDAMBI Srikanth	1	2		T		3		4	5		6	7			8	9	10		11	12	13	3	14	1	15	16	3	17			18	3	1	9 2	20			21	i
'	NG Zin Rei Ryan			1		2	Т	3			4			5	6				7				8		9		Π	10		11	12		13			Π.	14	15		1
2	KIDAMBI Srikanth			1	Π:	2	3	1	4	5	6		7	8	Т	9	10	11	12		13			T	14	15	5	16		17	18	19	)	2	20 2	21				

NOTES

Match points will only be recorded as such, and not also as game points.

LEGEND





# Badminton Men's Singles Quarterfinals



### **Results**

OUSEPH Rajiv (ENG) - HO-SHUE Jason (CAN) 21-14, 21-12

Court: 1 Match Number: MS142

Court.				Waterin	uilibei. MO 142
Name	CGA Code Seed	Match	Game 1	Game 2	Game 3
OUSEPH Rajiv	ENG (4)	2	21	21	
HO-SHUE Jason	CAN (5)	0	14	12	
	Duration* (minutes)	38	21	16	
	Longest rally (seconds)	34	34	31	
	Longest rally (strokes)	30	30	30	
	Average rally (seconds)	10	11	10	
	Average rally (strokes)	7	8	7	
	Shuttles used	19	10	9	

Umpire: TAN AI TENG Kristil(MAS)

Service Judge:ISMAIL Nazib(BAN)

	C	USEPH Raj	iv	Н	O-SHUE Jas	on
	Game 1	Game 2	Game 3	Game 1	Game 2	Game 3
Total points played	35	33		35	33	
Total points won	21	21		14	12	
Most consecutive points	5	3		1	2	
Match Points		1				
Game Points	1					
Points scored without service	11	9		11	9	
Points scored with service	10	12		3	3	
Biggest lead	7	9			1	
Biggest come back to win the game		1				
Service faults						
Penalties. Yellow / Red / Black Card (Score)						
Successful / Unsuccessful challenges	0/0	0/0		0/2	0/0	

1	OUSEPH Rajiv	1	2	3	Τ	4	Τ	5	6	7	7	8	3	9		Γ	10		11			12		13			14	T	15	T	16	17	18	19	20 21	i
'	HO-SHUE Jason				1		2	Γ		Т	3		4		5	6		7		8	9		10	)	11	12		13	Π.	14						1
2	OUSEPH Rajiv		1		2	2 3	П	4	ŀ	5	6	7	'   8	П	9	10	11				12		13	14	15	16		17	18	19	П		20	21		
I Z	HO-SHUE Jason	-	_	$\overline{}$	_	$\overline{}$	_	-		$\neg$		$\neg$	$\neg$	7 -	_	-		6	_	8		9		_	_		10		$\neg$	$\neg$		40				

NOTES

Match points will only be recorded as such, and not also as game points.

LEGEND





# Badminton Men's Singles Quarterfinals



### **Results**

KARUNARATNA Dinuka (SRI) - **PRANNOY H. S. (IND)**13-21, 6-21

Court: 1 Match Number: MS143

oourt. 1				Matchill	uniber. Mora
Name	CGA Code Seed	Match	Game 1	Game 2	Game 3
KARUNARATNA Dinuka	SRI	0	13	6	
PRANNOY H. S.	IND (3)	2	21	21	
	Duration* (minutes)	35	20	13	
	Longest rally (seconds)	32	32	30	
	Longest rally (strokes)	33	33	29	
	Average rally (seconds)	9	11	8	
	Average rally (strokes)	8	9	7	
	Shuttles used	16	9	7	

Umpire: SOOKDEO Shaun(TTO)

Service Judge:BRAMLEY Richard(NZL)

	KARL	INARATNA [	Dinuka	P	RANNOY H.	S.
	Game 1	Game 2	Game 3	Game 1	Game 2	Game 3
Total points played	34	27		34	27	
Total points won	13	6		21	21	
Most consecutive points	2	2		6	5	
Match Points					1	
Game Points				1		
Points scored without service	7	4		8	4	
Points scored with service	6	2		13	17	
Biggest lead	3			8	15	
Biggest come back to win the game				3		
Service faults					1	
Penalties. Yellow / Red / Black Card (Score)						
Successful / Unsuccessful challenges	0/0	0/0		0/0	0/0	

1	KARUNARATNA Dinuka	1	Т	2	3	3		4	Τ	T		5	6		Τ	Т		7				8		9	9	10		1	11	2			7	13				Τ	Τ	Т			
_ '	PRANNOY H. S.						1		1	2	3			4		5	6		7	8	9		10	0			1	1		1	2 1	3 1	4		15	16	17	7 18	8 1	9 2	20 2	21	
2	KARUNARATNA Dinuka	Π	Τ	1	Τ	Τ			Τ			2		Τ	Τ	Т	3				Γ		Τ	14	4	5	6	Τ		T	Τ	T	Τ										

NOTES

Match points will only be recorded as such, and not also as game points.

LEGEND



# Badminton Men's Singles Quarterfinals



### **Results**

LOH Kean Yew (SGP) - **LEE Chong Wei (MAS)**13-21, 16-21

Court: 1 Match Number: MS144

Court:				watch N	umber: NO 144
Name	CGA Code Seed	Match	Game 1	Game 2	Game 3
LOH Kean Yew	SGP	0	13	16	
LEE Chong Wei	MAS (2)	2	21	21	
	Duration* (minutes)	43	20	21	
	Longest rally (seconds)	37	37	24	
	Longest rally (strokes)	32	32	24	
	Average rally (seconds)	9	10	9	
	Average rally (strokes)	7	8	7	
	Shuttles used	24	10	14	

Umpire: VAN-DER-MERWE Andre(RSA)

Service Judge:GUBB Trish(NZL)

		OH Kean Ye	NA/		EE Chong W	/oi
		Officeall re	·vv	L	LE Chong W	761
	Game 1	Game 2	Game 3	Game 1	Game 2	Game 3
Total points played	34	37		34	37	
Total points won	13	16		21	21	
Most consecutive points	4	1		4	3	
Match Points					2	
Game Points				1		
Points scored without service	7	12		7	12	
Points scored with service	6	4		14	9	
Biggest lead	1	3		8	5	
Biggest come back to win the game				1	3	
Service faults						
Penalties. Yellow / Red / Black Card (Score)						
Successful / Unsuccessful challenges	0/1	0/0		0/0	0/1	

1	LOH Kean Yew		1	1 2	2			Τ	T			T	3		4	5	5	6	7	8	3	П		9		Τ			Τ		10	)	T	11	12	2	T	Т		13	3	Τ			Т		
	LEE Chong Wei	1				2	3	4	4	5	6	I		7		Γ						8	9		10	) 1	1	12	2	13		1	4			1	5 1	6	17		1	8 1	19	2	02	21	
2	LOH Kean Yew	1	Τ	12	2	3		14	4		5	1	6			7	7	8		9	9	Т				1	0		Ī		11	1 1	2			I	1	3			1.	4			ŀ	15	1

NOTES

Match points will only be recorded as such, and not also as game points.

LEGEND





**KIDAMBI Srikanth (IND)** - OUSEPH Rajiv (ENG) **21-10**, **21-17** 

Court: 1 Match Number: MS145

oouit.				matonia	aniber. Me 140
Name	CGA Code Seed	Match	Game 1	Game 2	Game 3
KIDAMBI Srikanth	IND (1)	2	21	21	
OUSEPH Rajiv	ENG (4)	0	10	17	
	Duration* (minutes)	33	12	19	
	Longest rally (seconds)	37	20	37	
	Longest rally (strokes)	35	21	35	
	Average rally (seconds)	10	10	10	
	Average rally (strokes)	7	7	7	
	Shuttles used	14	4	10	

Umpire: YUH-CHERNG Ting(SGP)

Service Judge: MUKHERJEE Bikash(NZL)

	KIE	OAMBI Srika	nth	C	OUSEPH Raj	iv
	Game 1	Game 2	Game 3	Game 1	Game 2	Game 3
Total points played	31	38		31	38	
Total points won	21	21		10	17	
Most consecutive points	5	5		2	3	
Match Points		5				
Game Points	1					
Points scored without service	7	10		7	10	
Points scored with service	14	11		3	7	
Biggest lead	11	7			2	
Biggest come back to win the game		2				
Service faults						
Penalties. Yellow / Red / Black Card (Score)						
Successful / Unsuccessful challenges	0/0	0/0		0/0	0/0	

1	KIDAMBI Srikanth	1	2		Τ		3	4	5	6	3	7	8		9	T	Τ	T	П	10		11		1	2 1	3	14	15	10	6	1	7	•	18	19	20	21	1							
'	OUSEPH Rajiv			1	12	2					Τ			3		4	. [	5 (	6		7		8	Т		Т				6	)	T	10					7							
	KIDAMBI Srikanth			1	12	2	3		4	Т	1	5	6	7		Т	T	B !	9			10	1	1	1	2		13	3	1	4	Т	•	15	16	17	18	<b>3</b> 1	92	20	П		Г	7	21

NOTES

Match points will only be recorded as such, and not also as game points.

LEGEND



### Badminton Men's Singles Semifinals



### **Results**

PRANNOY H. S. (IND) - **LEE Chong Wei (MAS)** 16-21, 21-9, 14-21

Court: 1 Match Number: MS146

Name	CGA Code Seed	Match	Game 1	Game 2	Game 3
PRANNOY H. S.	IND (3)	1	16	21	14
LEE Chong Wei	MAS (2)	2	21	9	21
	Duration* (minutes)	62	23	16	19
	Longest rally (seconds)	58	58	34	28
	Longest rally (strokes)	55	55	29	23
	Average rally (seconds)	10	11	11	9
	Average rally (strokes)	7	8	8	7
	Shuttles used	26	10	6	10

Umpire: HOARE Kelly(AUS)

Service Judge:SEMUGABI Harriet(UGA)

	PI	RANNOY H.	S.	LE	EE Chong W	/ei
	Game 1	Game 2	Game 3	Game 1	Game 2	Game 3
Total points played	37	30	35	37	30	35
Total points won	16	21	14	21	9	21
Most consecutive points	2	5	3	3	2	6
Match Points						1
Game Points		2		1		
Points scored without service	10	7	6	11	6	7
Points scored with service	6	14	8	10	3	14
Biggest lead	1	12	3	5		7
Biggest come back to win the game				1		3
Service faults						
Penalties. Yellow / Red / Black Card (Score)						
Successful / Unsuccessful challenges	1/1	0/0	0/1	1/0	0/0	0/0

1	PRANNOY H. S.			1	2	3					4		5	6	7	Т	8		9			10		11	12	13			14	15			1	6	$\Box$
'	LEE Chong Wei	1	2				3	4	5	6		7		1	3	9	)	10	0	11	12	1	13				14	15		1	617	7 18	19	20	021
2	PRANNOY H. S.	1	2	3	4	5	6				7	8	9	10	1	1	12	2 1:	3 14	4		15	16	17	18		19	20		21					
-	LEE Chong Wei							1	2	3				4	1	5	5			6	7					8			9						
2	PRANNOY H. S.	1	2		3	4						5	6							7	8	9	10					11		12	13	3 14			
	LEE Chong Wei			1			2	3	4	5	6			7 8	3 9	1	01	112	2 13					14	15	16	17		18	1	9		20 2	21	

NOTES

Match points will only be recorded as such, and not also as game points.

LEGEND



#### Carrara Sports Hall 2

SAT 14 APR 2018

### Badminton Men's Singles Bronze Medal Match



### **Results**

OUSEPH Rajiv (ENG) - PRANNOY H. S. (IND) 17-21, 25-23, 21-9

Court: 1 Match Number: MS147

Court.				IVIALCII IV	uniber. No 147
Name	CGA Code Seed	Match	Game 1	Game 2	Game 3
OUSEPH Rajiv	ENG (4)	2	17	25	21
PRANNOY H. S.	IND (3)	1	21	23	9
	Duration* (minutes)	68	21	28	16
	Longest rally (seconds)	44	33	42	44
	Longest rally (strokes)	37	27	37	36
	Average rally (seconds)	12	13	12	11
	Average rally (strokes)	7	8	8	7
	Shuttles used	33	9	14	10

Umpire: KGABOETSILE Emmanuel(BOT)

Service Judge:TAYLOR Susan(AUS)

	С	USEPH Raj	iv	Pf	S.	
	Game 1	Game 2	Game 3	Game 1	Game 2	Game 3
Total points played	38	48	30	38	48	30
Total points won	17	25	21	21	23	9
Most consecutive points	2	5	4	2	5	3
Match Points			1		2	
Game Points		3		1		
Points scored without service	11	11	5	11	10	5
Points scored with service	6	14	16	10	13	4
Biggest lead	1	5	12	5	5	
Biggest come back to win the game		5		1		
Service faults						
Penalties. Yellow / Red / Black Card (Score)						
Successful / Unsuccessful challenges	0/0	0/0	0/0	1/0	1/0	0/0

1	OUSEPH Rajiv	1		T	12	2			3		4	5	Τ	Τ		16	6	7	П			8		9	10		11				12	13 1	4	1	5	1	6 17	7	Τ		1			
'	PRANNOY H. S.		1	2	2		3	4		5			6	7	' 8	3			9	10	11		12			13		14	15	16			1	7	1	8		19	92	0 21	Ī			
															_	_																												_
	OUSEPH Rajiv	1	2	!	;	3			4							!	5	6	7	8	9	10		11	12			13	14	15		16 1	7 1	8				19	9			20	21	1
2	PRANNOY H. S.		Т	1	1		2	3		4	5	6	7	8	3 6	9							10			11	12				13			1	4 1	51	6 17	7	18	3 19	20	)		2
2	OUSEPH Rajiv	2	2	T	2	23	24	25		•	•			•		•	•					•	•			•								•	•							•		
	PRANNOY H. S.		2	22	3	T	$\neg$																																					

2	OUSEPH Rajiv	1		2	3	4	5	6	; [		7	7	8	9	10	11		12	13	14	15					16	17	П	18	192	20 2	21
3	PRANNOY H. S.		1					Γ	2	2 3		T					4					5	6	7	8			9			Т	٦

### NOTES

Match points will only be recorded as such, and not also as game points.

#### LEGEND



## **Badminton** Men's Singles



## **Gold Medal Match**

## **Results**

KIDAMBI Srikanth (IND) - LEE Chong Wei (MAS) 21-19, 14-21, 14-21

Court: 1 Match Number: MS148

Name	CGA Code Seed	Match	Game 1	Game 2	Game 3
KIDAMBI Srikanth	IND (1)	1	21	14	14
LEE Chong Wei	MAS (2)	2	19	21	21
	Duration* (minutes)	67	23	21	21
	Longest rally (seconds)	46	25	46	27
	Longest rally (strokes)	42	23	42	24
	Average rally (seconds)	9	9	10	8
	Average rally (strokes)	6	6	7	6
	Shuttles used	45	17	11	17

Umpire: GUBB Trish(NZL)

Service Judge: ROBERTSON Kamasha (TTO)

	KII	DAMBI Srika	nth	LI	/ei	
	Game 1	Game 2	Game 3	Game 1	Game 2	Game 3
Total points played	40	35	35	40	35	35
Total points won	21	14	14	19	21	21
Most consecutive points	5	2	1	4	3	3
Match Points						1
Game Points	1				1	
Points scored without service	9	10	10	8	11	10
Points scored with service	12	4	4	11	10	11
Biggest lead	3	1		5	7	8
Biggest come back to win the game	5				1	
Service faults						
Penalties. Yellow / Red / Black Card (Score)						
Successful / Unsuccessful challenges	0/0	0/0	0/0	0/1	0/0	0/1

1	KIDAMBI Srikanth	Γ	Π	Τ	Τ		1	1	2	3	4		T	5	6	7 8	3 9	10	)	Π	11	12		13			14				15	16		17		18	19	T		20
'	LEE Chong Wei	1	2	3	3 4	. 5	5					6	7						8	9			10		11	12		13	14	15			16		17			18 1	9	
2	KIDAMBI Srikanth	1		2	2				3		4	5	6	- 1	7	1	3	9				10			11	12			13			14								
_	LEE Chong Wei		1		2	2 3	3 4	4		5				6		7	8		9	10	11		12	13			14	15		16	17		18	19	20	21				
		_	1		1		Т	Т			2	3		4 T		5		16		7			8			9	10			11	12		13	14						
2	KIDAMBI Srikanth				1			- 1		- 1	-	91	- 1									- 1	~	- 1	- 1	~	. 9													

**NOTES** 

Match points will only be recorded as such, and not also as game points.








#### Draw

#### As of 15 APR 2018





Page 1 of 1

SUN 15 APR 2018

## Badminton Men's Singles



## **Event Results Summary**

2   1   3   0   1   1   1   1   1   1   1   1   1	LEE Chong Wei KIDAMBI Srikanth OUSEPH Rajiv PRANNOY H. S. HO-SHUE Jason KARUNARATNA Dinuka LOH Kean Yew NG Zin Rei Ryan COKE Dennis GOONETHILLEKA Buwaneka JOE Anthony KARUNARATNE Niluka KASIRYE Brian MULENGA Kalombo PAUL Georges Julien	MAS IND ENG IND CAN SRI SGP SGP JAM SRI AUS SRI UGA ZAM	50152 93627 51613 83950 93791 52229 76115 97703 83055 68845 58754 14004 73671
3 (4   1   5   1   5   1   5   1   5   1   9   1   9   1   9   1   9   1   9   1   9   1   1	OUSEPH Rajiv PRANNOY H. S. HO-SHUE Jason KARUNARATNA Dinuka LOH Kean Yew NG Zin Rei Ryan COKE Dennis GOONETHILLEKA Buwaneka JOE Anthony KARUNARATNE Niluka KASIRYE Brian MULENGA Kalombo	ENG IND CAN SRI SGP SGP JAM SRI AUS SRI UGA	51613 83950 93791 52229 76115 97703 83055 68845 58754 14004
4 F 5 F 5 F 5 F 9 6 6 9 F 9 F 9 F 9 F 9 F 9 F 9 F 9 F	PRANNOY H. S. HO-SHUE Jason KARUNARATNA Dinuka LOH Kean Yew NG Zin Rei Ryan COKE Dennis GOONETHILLEKA Buwaneka JOE Anthony KARUNARATNE Niluka KASIRYE Brian MULENGA Kalombo	IND CAN SRI SGP SGP JAM SRI AUS SRI UGA	83950 93791 52229 76115 97703 83055 68845 58754 14004
5   1   5   1   5   1   1   1   1   1	HO-SHUE Jason  KARUNARATNA Dinuka  LOH Kean Yew  NG Zin Rei Ryan  COKE Dennis  GOONETHILLEKA Buwaneka  JOE Anthony  KARUNARATNE Niluka  KASIRYE Brian  MULENGA Kalombo	CAN SRI SGP SGP JAM SRI AUS SRI UGA	93791 52229 76115 97703 83055 68845 58754 14004
5 II 5 II 9 0 9 0 9 II 9 II	KARUNARATNA Dinuka LOH Kean Yew NG Zin Rei Ryan COKE Dennis GOONETHILLEKA Buwaneka JOE Anthony KARUNARATNE Niluka KASIRYE Brian MULENGA Kalombo	SRI SGP SGP JAM SRI AUS SRI UGA	52229 76115 97703 83055 68845 58754 14004
5 I 5 I 9 (0 9 I 9 I 9 I	LOH Kean Yew NG Zin Rei Ryan COKE Dennis GOONETHILLEKA Buwaneka JOE Anthony KARUNARATNE Niluka KASIRYE Brian MULENGA Kalombo	SGP SGP JAM SRI AUS SRI UGA	76115 97703 83055 68845 58754 14004
5   1   9   0   9   1   9   1   9   1   9   1	NG Zin Rei Ryan COKE Dennis GOONETHILLEKA Buwaneka JOE Anthony KARUNARATNE Niluka KASIRYE Brian MULENGA Kalombo	SGP JAM SRI AUS SRI UGA	97703 83055 68845 58754 14004
9 ( 9 ( 9 ) 9 ) 9 )	COKE Dennis GOONETHILLEKA Buwaneka JOE Anthony KARUNARATNE Niluka KASIRYE Brian MULENGA Kalombo	JAM SRI AUS SRI UGA	83055 68845 58754 14004
9 ( 9 ( 9 ( 9 ( 9 (	GOONETHILLEKA Buwaneka JOE Anthony KARUNARATNE Niluka KASIRYE Brian MULENGA Kalombo	SRI AUS SRI UGA	68845 58754 14004
9 1 9 1 9 1	JOE Anthony KARUNARATNE Niluka KASIRYE Brian MULENGA Kalombo	AUS SRI UGA	58754 14004
9 I 9 I 9 I	KARUNARATNE Niluka KASIRYE Brian MULENGA Kalombo	SRI UGA	14004
9 I 9 I	KASIRYE Brian MULENGA Kalombo	UGA	
9 1	MULENGA Kalombo		73671
		7111	13011
a 1	PAUL Georges Julien	∠AIVI	55024
J 1		MRI	64839
9 `	YANG Brian	CAN	63122
17 I	BHATTI Muhammad Irfan Saeed	PAK	95500
17 I	BONKOWSKY Nicholas	TTO	26459
17 (	CHAMBERS Ciaran	NIR	93832
17 I	DONKOR Emmanuel	GHA	91881
17 I	EKIRING Edwin	UGA	52645
17 I	FONG Liam	FIJ	82767
17 l	LI Benjamin	IOM	98700
17 l	LUBAH Aatish	MRI	66071
17 I	MERRILEES Kieran	SCO	54204
17 I	MOHAMMED Naim	TTO	50606
17 I	MUNGA Victor	KEN	14501
17 I	PAUL Christopher Jean	MRI	42001
17 I	RAMDHANI Narayan	GUY	82804
17 I	RICKETTS Samuel	JAM	81655
17	THORPE Dakeil	BAR	61939
17 \	VIJAYANATH Prakash	RSA	81606
	ADEOYE Tobi	FLK	68843
33	ALI Murad	PAK	78069
33	AYITTEY Abraham	GHA	80134
	CLARK Douglas	FLK	6621
	COETZER Cameron	RSA	63623
	EYNON Christopher	FLK	6612
	FANUS Cory	BAR	76241
	GHISLAIN Kervin	SEY	62026
	HUTCHINGS Alexander	JEY	73581
	MALCOUZANE Steve	SEY	13083
	MOLIA Burty MULENGA Chongo	FIJ ZAM	11587



SUN 15 APR 2018

## Badminton Men's Singles



## **Event Results Summary**

Rank	Name	CGA Code	BWF ID
33	OWONA NDIMAKO Antoine	CMR	60721
33	SAM Daniel	GHA	82852
33	SMEED Vernon	SHN	66554
33	von BODENSTEIN Bongani	RSA	90977







## **Tournament Statistics**

#### As of 15 APR 2018

Statistics	Round of 64	Round of 32	Round of 16	Quarterfinals	Semifinals	Finals	Total / Average
Number of matches	32	16	8	4	2	2	64
Number of games	32	34	17	8	5	6	102
Total points scored	1059	1119	571	269	171	226	3415
Total duration time (hours)	6:41	7:52	4:10	2:25	1:29	2:10	24:47
Average match duration (minutes)	26	31	32	37	47	67	23
Total shuttles used	117	158	103	68	40	78	564
Average shuttles used per match	7.3	9.9	12.9	17.0	20.0	39.0	8.8
Instant Review System (IRS)	8	5	0	7	4	4	28
Penalties (Yellow Card)	0	0	0	0	0	0	0
Penalties (Red Card)	0	0	0	0	0	0	0
Penalties (Black Card)	0	0	0	0	0	0	0
Longest match (minutes)	MS104 (37)	MS130 (61)	MS134 (47)	MS144 (43)	MS146 (62)	MS147 (68)	
Shortest match (minutes)	MS102 (19)	MS119 (18)	MS135 (23)	MS143 (35)	MS145 (33)	MS148 (67)	
Longest rally (seconds)	57	61	50	37	58	46	
Longest rally (strokes)	46	51	42	33	55	42	

NOTES
This output is updated only after the end of a round. Only valid and completed matches are counted.

LEGEND MS N

Men's Singles







## **Entry List by Event**

As of 2 APR 2018

World Ranking		CGA		
as of 29 Mar 2018		Code	BWF ID	Date of Birth
3	PUSARLA Venkata	IND	73173	5 JUL 1995
12	NEHWAL Saina	IND	52748	17 MAR 1990
17	LI Michelle	CAN	84523	3 NOV 1991
18	GILMOUR Kirsty	SCO	48528	21 SEP 1993
29	CHEAH Soniia	MAS	18143	19 JUN 1993
46	HONDERICH Rachel	CAN	95664	21 APR 1996
49	TAM Brittney	CAN	97087	23 AUG 1997
55	GADDE Ruthvika	IND	69619	26 MAR 1997
60	BIRCH Chloe	ENG	50715	16 SEP 1995
64	FOO KUNE Kate	MRI	42679	29 MAR 1993
72	CHEN Hsuan-Yu Wendy	AUS	40545	1 JUN 1993
82	YEO Jia Min	SGP	83822	1 FEB 1999
103	CHUA Hui Zhen Grace	SGP	81033	1 MAR 1996
107	NAKIYEMBA Aisha	UGA	66881	14 MAY 1993
168	SIAMUPANGILA Ogar	ZAM	51665	1 SEP 1988
185	DARRAGH Rachael	NIR	80889	24 SEP 1997
197	BANGI Shamim	UGA	83532	6 JUL 1993
223	ALLET Aurelie Marie Elisa	MRI	84390	1 JUL 1997
243	SCHOLTZ Johanita	RSA	75193	25 JAN 2000
252	WYNTER Katherine	JAM	77611	9 FEB 1996
260	SIAMUPANGILA Everlyn	ZAM	55777	26 FEB 1997
341	SHAHZAD Mahoor	PAK	51218	17 OCT 1996
343	ATIPAKA Grace	GHA	87188	31 DEC 1999
382	MIGBODZI Eyram	GHA	99823	17 APR 1999
399	GIBSON Karyn	FIJ	96372	30 JUL 1984
400	WHITESIDE Andra	FIJ	13993	6 DEC 1989
416	AMASAH Stella Koteikai	GHA	69869	3 JUL 1995
432	AMBALANGODAGE Hasini	SRI	99312	20 APR 2000
446	JOSEPH Mercy	KEN	98243	21 MAR 1992
452	NGADJUI Stella	CMR	87542	19 FEB 1995
487	BAILEY Alana	JAM	76027	20 SEP 1999
494	DEAN Alissa	FIJ	13538	21 SEP 1986
505	BASHIR Palwasha	PAK	75632	20 OCT 1987
599	MARRITT Cristen	IOM	62400	27 MAY 1989
972	le TISSIER Chloe	GGY	85171	9 JUL 1998
999	CLAGUE Kimberley	IOM	77258	7 SEP 1988
1076	LI Jessica	IOM	58802	23 MAR 1998
1190	TEMPLE REDSHAW Emily	JEY	90863	1 JUN 1993
1308	CHAN-LAM Nicki	MRI	73055	4 NOV 1991
	AH WAN Juliette	SEY	10597	29 APR 1981
	BUTLER-EMMETT Michelle	RSA	51535	4 MAR 1983
	CAMILLE Allisen	SEY	35438	26 JUN 1992
	de VILLIERS Elsie	RSA	64861	11 MAR 1993
	DIXON Elise	JEY	61431	9 SEP 1997
	MARCH Cheryl	FLK	83393	31 AUG 1978
	MORRIS Zoe	FLK	62363	6 SEP 1998







## **Entry List by Event**

As of 2 APR 2018

Total of entries: 46



## **Women's Singles**

**Badminton** 





## **Results**

MIGBODZI Eyram (GHA) - CHEN Hsuan-Yu Wendy (AUS) 2-21, 3-21

Court: 1 Match Number: WS301

Court.				Water N	uilibei. WSSUI
Name	CGA Code Seed	Match	Game 1	Game 2	Game 3
MIGBODZI Eyram	GHA	0	2	3	
CHEN Hsuan-Yu Wendy	AUS	2	21	21	
	Duration* (minutes)	18	8	9	
	Longest rally (seconds)	16	15	16	
	Longest rally (strokes)	10	8	10	
	Average rally (seconds)	7	7	8	
	Average rally (strokes)	3	3	3	
	Shuttles used	3	2	1	

Umpire: YUH-CHERNG Ting(SGP)

Service Judge:MARTIN Kelvin(BAR)

	МІ	GBODZI Eyr	am	CHEN	Hsuan-Yu \	Nendy
	Game 1	Game 2	Game 3	Game 1	Game 2	Game 3
Total points played	23	24		23	24	
Total points won	2	3		21	21	
Most consecutive points		1		10	12	
Match Points					1	
Game Points				1		
Points scored without service	2	2		3	2	
Points scored with service		1		18	19	
Biggest lead				19	18	
Biggest come back to win the game						
Service faults						
Penalties. Yellow / Red / Black Card (Score)						
Successful / Unsuccessful challenges	0/0	0/0		0/0	0/0	

1	MIGBODZI Eyram										1		2												
'	CHEN Hsuan-Yu Wendy	1	2	3	4	5	6	7	8	9		10		11	12	13	14	15	16	17	18	19	20	21	
2	MIGBODZI Eyram						1				2	3													П
	CHEN Hsuan-Yu Wendy	1	2	3	4	5		6	7	8			9	10	11	12	13	14	15	16	17	18	19	20	21

**NOTES** 

Match points will only be recorded as such, and not also as game points.



TUE 10 APR 2018

# Badminton Women's Singles Round of 64



## **Results**

BASHIR Palwasha (PAK) - CHAN-LAM Nicki (MRI) 18-21, 12-21

Court: 2 Match Number: WS302

Court. 2				Waterin	uilibei. VVOO02
Name	CGA Code Seed	Match	Game 1	Game 2	Game 3
BASHIR Palwasha	PAK	0	18	12	
CHAN-LAM Nicki	MRI	2	21	21	
	Duration* (minutes)	29	15	13	
	Longest rally (seconds)	30	26	30	
	Longest rally (strokes)	22	19	22	
	Average rally (seconds)	9	9	10	
	Average rally (strokes)	5	5	5	
	Shuttles used	6	3	3	

Umpire: TEMPLE Stephen(WAL)

Service Judge:GUBB Trish(NZL)

	ВА	SHIR Palwa	sha	CI	CHAN-LAM Nic				
	Game 1	Game 2	Game 3	Game 1	Game 2	Game 3			
Total points played	39	33		39	33				
Total points won	18	12		21	21				
Most consecutive points	3	4		3	5				
Match Points					1				
Game Points				3					
Points scored without service	9	6		10	6				
Points scored with service	9	6		11	15				
Biggest lead	3	3		4	9				
Biggest come back to win the game				3	3				
Service faults									
Penalties. Yellow / Red / Black Card (Score)									
Successful / Unsuccessful challenges	0/0	0/0		0/0	0/0				

1	BASHIR Palwasha		1		2	3				4	5	П	6	i   _	7	8	9	) 1	10					1	1 1:	2	Τ		13	14	15		Γ	Т	1	16				Г		17	1	8		
'	CHAN-LAM Nicki	1		2			3	4	5			6		7						8	9	10	11			1	2 1	3				14	11	5 1	6		17	11	8 1	92	20		Γ		21	
2	BASHIR Palwasha			1	2	3	4	5				6		7		8	9	) 1	10						1	1				12																
	CHAN-LAM Nicki	1	2						3	4	5		6	;	7				T	8	9	10	11	12	2	1	3 1	4	15		16	17	1	8 1	92	20	21									

NOTES

Match points will only be recorded as such, and not also as game points.

LEGEND



Round of 64



## **Results**

## AMBALANGODAGE Hasini (SRI) - TEMPLE REDSHAW Emily (JEY) 21-18, 21-11

Court: 2 Match Number: WS303

Name	CGA Code Seed	Match	Game 1	Game 2	Game 3
AMBALANGODAGE Hasini	SRI	2	21	21	
TEMPLE REDSHAW Emily	JEY	0	18	11	
	Duration* (minutes)	24	12	11	
	Longest rally (seconds)	22	17	22	
	Longest rally (strokes)	17	12	17	
	Average rally (seconds)	9	9	10	
	Average rally (strokes)	4	3	5	
	Shuttles used	8	4	4	

Umpire: KGABOETSILE Emmanuel(BOT)

Service Judge:TAYLOR Susan(AUS)

	AMBAL	.ANGODAGE	E Hasini	TEMPL	E REDSHA\	N Emily
	Game 1	Game 2	Game 3	Game 1	Game 2	Game 3
Total points played	39	32		39	32	
Total points won	21	21		18	11	
Most consecutive points	2	7		4	1	
Match Points		1				
Game Points	2					
Points scored without service	11	9		11	9	
Points scored with service	10	12		7	2	
Biggest lead	5	10		1	2	
Biggest come back to win the game	1	2				
Service faults						
Penalties. Yellow / Red / Black Card (Score)						
Successful / Unsuccessful challenges	0/0	0/0		0/0	0/0	

1	AMBALANGODAGE Hasini		1	2			3		4	5	6		7	8			9	1	01	1 12	2		13	3	14	11:	5 16	3	Τ	Τ	T	Τ		17	18		19	20	)	21
'	TEMPLE REDSHAW Emily	1			2	3		4				5			6	7	1	3			9	10	)	11			П	1:	2 1	31	41	51	6			17			18	3
	AMBALANGODAGE Hasini		1			2		3	4	5	6	7	8	9	10	7	11 1	2	1	3 14	1	15	;	16	17	118	3	П	1	9	2	02	1							

NOTES

Match points will only be recorded as such, and not also as game points.

LEGEND





Round of 64

## **Results**

SIAMUPANGILA Everlyn (ZAM) - CLAGUE Kimberley (IOM) 11-21, 9-21

Court: 2 Match Number: WS304

Odurt. 2				Matchill	uniber. Wood
Name	CGA Code Seed	Match	Game 1	Game 2	Game 3
SIAMUPANGILA Everlyn	ZAM	0	11	9	
CLAGUE Kimberley	IOM	2	21	21	
	Duration* (minutes)	22	10	11	
	Longest rally (seconds)	24	19	24	
	Longest rally (strokes)	19	15	19	
	Average rally (seconds)	9	9	9	
	Average rally (strokes)	5	5	5	
	Shuttles used	5	2	3	

Umpire: SAIRALLY Yassan(MRI)

Service Judge: ROBERTSON Kamasha (TTO)

	SIAMI	UPANGILA E	Everlyn	CLA	AGUE Kimbe	erley
	Game 1	Game 2	Game 3	Game 1	Game 2	Game 3
Total points played	32	30		32	30	
Total points won	11	9		21	21	
Most consecutive points	2	1		4	4	
Match Points					1	
Game Points				1		
Points scored without service	7	7		8	7	
Points scored with service	4	2		13	14	
Biggest lead	1			10	12	
Biggest come back to win the game				1		
Service faults						
Penalties. Yellow / Red / Black Card (Score)						
Successful / Unsuccessful challenges	0/0	0/0		0/0	0/0	

1	SIAMUPANGILA Everlyn		1	2			T				3	3	Τ	Τ	4	. 5	5	T		6	3		7					8		9	1	0 1	1		
'	CLAGUE Kimberley	1			2	1	3	4	5	6	Π	7	' T E	9	Т		1	0 1	1 1:	2	1	13		14	15	16	17	1	18	3			1	9 20	21
																																		_	
2	SIAMUPANGILA Everlyn			Τ	Τ	1	1	2		Ι	3	3 4	ļ [	Τ	5	iΤ	6	i I	7	Τ	Τ	П				8				Γ	9	)	Τ		

**NOTES** 

Match points will only be recorded as such, and not also as game points.



TUE 10 APR 2018

# Badminton Women's Singles Round of 64



## **Results**

GIBSON Karyn (FIJ) - YEO Jia Min (SGP) 6-21, 6-21

Court: 1 Match Number: WS305

Court.				Water N	ullibel. W5505
Name	CGA Code Seed	Match	Game 1	Game 2	Game 3
GIBSON Karyn	FIJ	0	6	6	
YEO Jia Min	SGP	2	21	21	
	Duration* (minutes)	18	8	9	
	Longest rally (seconds)	15	10	15	
	Longest rally (strokes)	15	9	15	
	Average rally (seconds)	5	5	6	
	Average rally (strokes)	4	4	5	
	Shuttles used	3	2	1	

Umpire: ZUO Justin(NZL)

Service Judge:TAN AI TENG Kristil(MAS)

	G	SIBSON Kary	/n		YEO Jia Mir	1
	Game 1	Game 2	Game 3	Game 1	Game 2	Game 3
Total points played	27	27		27	27	
Total points won	6	6		21	21	
Most consecutive points	1	1		8	9	
Match Points					1	
Game Points				2		
Points scored without service	5	5		5	5	
Points scored with service	1	1		16	16	
Biggest lead		1		15	15	
Biggest come back to win the game					1	
Service faults	1					
Penalties. Yellow / Red / Black Card (Score)						
Successful / Unsuccessful challenges	0/0	0/0		0/0	0/0	

1	GIBSON Karyn		1						2					3	4										5		6	
'	YEO Jia Min	1		2	3	4	5	6		7	8	9	10			11	12	13	14	15	16	17	18	19		20		21
						•														•							•	
2	GIBSON Karyn	1				Ī	2	Ī	3		4	5						6		1		1						

NOTES

Match points will only be recorded as such, and not also as game points.

LEGEND



# Badminton Women's Singles Round of 64



## **Results**

ATIPAKA Grace (GHA) - AH WAN Juliette (SEY) 21-17, 21-19

Court: 2 Match Number: WS306

Court. 2				Waterin	uniber. W5500
Name	CGA Code Seed	Match	Game 1	Game 2	Game 3
ATIPAKA Grace	GHA	2	21	21	
AH WAN Juliette	SEY	0	17	19	
	Duration* (minutes)	30	11	17	
	Longest rally (seconds)	33	26	33	
	Longest rally (strokes)	28	20	28	
	Average rally (seconds)	10	9	11	
	Average rally (strokes)	5	5	6	
	Shuttles used	4	2	2	

Umpire: MARTIN Kelvin(BAR)

Service Judge:PILVEN Greg(AUS)

	A.	TIPAKA Gra	се	Al	H WAN Julie	tte
	Game 1	Game 2	Game 3	Game 1	Game 2	Game 3
Total points played	38	40		38	40	
Total points won	21	21		17	19	
Most consecutive points	4	3		3	6	
Match Points		3				
Game Points	1					
Points scored without service	9	10		8	10	
Points scored with service	12	11		9	9	
Biggest lead	4	3		4	4	
Biggest come back to win the game	4	4				
Service faults	1					
Penalties. Yellow / Red / Black Card (Score)						
Successful / Unsuccessful challenges	0/0	0/0		0/0	0/0	

1	ATIPAKA Grace				Π	1	1   :	2			3	4	5	6	3 🗆	Τ.	7			8			9	10	)		1	11		12	13	14	15	,	Π	1	6	1	17	18	19	20	02	21			
'	AH WAN Juliette	1	2	3	4	1			5	6					7	7		8	9		10	11			1	2 1	3		14					15	1	6	1	7									
				_									_												_								_		_							_					_
2	ATIPAKA Grace	1	2	3									4	. 5	5			6	7		8		9		1	0 1	1	12		13		14	1	5		1	6 1	7 1	18	19		20	0			2	1
	AH WAN Juliette				1	1 2	2 :	3	4	5	6	7			8	3 !	9			10		11		12	2		T	T	13		14			15	1	6		T	T		17	1	1	8	19		1

NOTES

Match points will only be recorded as such, and not also as game points.

LEGEND



# Badminton Women's Singles Round of 64



## **Results**

BIRCH Chloe (ENG) - SCHOLTZ Johanita (RSA) 21-5, 21-8

Court: 1 Match Number: WS307

Name	CGA Code Seed	Match	Game 1	Game 2	Game 3
BIRCH Chloe	ENG	2	21	21	
SCHOLTZ Johanita	RSA	0	5	8	
	Duration* (minutes)	21	9	11	
	Longest rally (seconds)	36	20	36	
	Longest rally (strokes)	29	16	29	
	Average rally (seconds)	8	8	8	
	Average rally (strokes)	5	5	5	
	Shuttles used	5	2	3	

Umpire: MARTIN Kelvin(BAR)

Service Judge:SPEIGHT Gail(AUS)

	i	BIRCH Chlo	е	sc	HOLTZ Joha	ınita
	Game 1	Game 2	Game 3	Game 1	Game 2	Game 3
Total points played	26	29		26	29	
Total points won	21	21		5	8	
Most consecutive points	13	7			1	
Match Points		2				
Game Points	1					
Points scored without service	5	7		5	7	
Points scored with service	16	14			1	
Biggest lead	16	13			1	
Biggest come back to win the game		1				
Service faults						
Penalties. Yellow / Red / Black Card (Score)						
Successful / Unsuccessful challenges	0/0	0/0		0/0	0/0	

1	BIRCH Chloe	1		2		3		4	5	6	7	8	9	10	11	12	13	14	15	16	17		18		19	20	21		
'	SCHOLTZ Johanita		1		2		3															4		5					
	BIRCH Chloe	1			2		3		4	5		6	7	8	9	10	11	12	13		14	15	16		17	18	19	20	2
1 2	Birtori Gillog		1		-	ı		ı		_	1				_					1			1.0	1					_

Match points will only be recorded as such, and not also as game points.

#### LEGEND



TUE 10 APR 2018

# Badminton Women's Singles Round of 64



## **Results**

ALLET Aurelie Marie Elisa (MRI) - BAILEY Alana (JAM) 21-7, 21-12

Court: 3 Match Number: WS308

Game 1	Game 2	
1	Gaille 2	Game 3
21	21	
7	12	
9	10	
22	17	
15	13	
9	8	
4	3	
1	2	
	21 7 9 22 15	21     21       7     12       9     10       22     17       15     13       9     8       4     3

Umpire: BRAMLEY Richard(NZL)

Service Judge:WONG David(MAS)

	ALLET	Aurelie Mar	ie Elisa	E	BAILEY Alana						
	Game 1	Game 2	Game 3	Game 1	Game 2	Game 3					
Total points played	28	33		28	33						
Total points won	21	21		7	12						
Most consecutive points	5	6			3						
Match Points		1									
Game Points	2										
Points scored without service	8	8		7	8						
Points scored with service	13	13			4						
Biggest lead	14	9			2						
Biggest come back to win the game		2									
Service faults											
Penalties. Yellow / Red / Black Card (Score)											
Successful / Unsuccessful challenges	0/0	0/0		0/0	0/0						

1	ALLET Aurelie Marie Elisa	1	2	2 :	3	4		5	6		7		8	9	10		11	12		13	14	15	16	17	18	3	19	9 20	)	2	1				
'	BAILEY Alana			Τ			1			2		3				4			5							6	Γ		7						
2	ALLET Aurelie Marie Elisa	Ť	Τ	T	1	2	3	Τ	4	5	6		7		8	9		10		11		12	13	3 14	ı	Π		T	1:	5 1	6 1	71	181	192	20

NOTES

Match points will only be recorded as such, and not also as game points.

LEGEND



TUE 10 APR 2018

# Badminton Women's Singles Round of 64



## **Results**

DEAN Alissa (FIJ) - **SHAHZAD Mahoor (PAK)** 12-21, 3-21

Court: 3 Match Number: WS309

Court. 5				IVIALCII IV	ullibel. W5509
Name	CGA Code Seed	Match	Game 1	Game 2	Game 3
DEAN Alissa	FIJ	0	12	3	
SHAHZAD Mahoor	PAK	2	21	21	
	Duration* (minutes)	20	10	8	
	Longest rally (seconds)	28	27	28	
	Longest rally (strokes)	20	20	10	
	Average rally (seconds)	10	10	10	
	Average rally (strokes)	5	5	5	
	Shuttles used	4	2	2	

Umpire: TAYLOR Susan(AUS)

Service Judge:KGABOETSILE Emmanuel(BOT)

		DEAN Alissa	1	SH	AHZAD Mah	oor
	Game 1	Game 2	Game 3	Game 1	Game 2	Game 3
Total points played	33	24		33	24	
Total points won	12	3		21	21	
Most consecutive points	1			4	14	
Match Points					1	
Game Points				3		
Points scored without service	9	3		9	3	
Points scored with service	3			12	18	
Biggest lead		1		10	18	
Biggest come back to win the game					1	
Service faults						
Penalties. Yellow / Red / Black Card (Score)						
Successful / Unsuccessful challenges	0/0	0/0		0/0	0/0	

1	DEAN Alissa						1				2		3		4	5		6	T	7			8	3 9			10			1	11	2
	SHAHZAD Mahoor	1	2	3	4	5		6	7	8		9		10			11		12	ŀ	13	14	15		16	17	1	18	192	0		21
2	DEAN Alissa	1																2		3												
~	SHAHZAD Mahoor		1	2	3	4	5	6	7	Я	9	10	11	12	13	14	15		16		17	18	192	0 2	1							

NOTES

Match points will only be recorded as such, and not also as game points.

LEGEND





TUE 10 APR 2018

# Badminton Women's Singles Round of 64



## **Results**

JOSEPH Mercy (KEN) - CAMILLE Allisen (SEY)
Walkover

Court: 3				Match N	umber: WS310
Name	CGA Code Seed	Match	Game 1	Game 2	Game 3
JOSEPH Mercy	KEN				
CAMILLE Allisen	SEY				
	Duration* (minutes)				
	Longest rally (seconds)				
	Longest rally (strokes)				
	Average rally (seconds)				
	Average rally (strokes)				
	Shuttles used				

Umpire: TURNER David(AUS) Service Judge: ISMAIL Nazib(BAN)

	J	OSEPH Mer	су	CA	MILLE Allis	en
	Game 1	Game 2	Game 3	Game 1	Game 2	Game 3
Total points played						
Total points won						
Most consecutive points						
Match Points						
Game Points						
Points scored without service						
Points scored with service						
Biggest lead						
Biggest come back to win the game						
Service faults						
Penalties. Yellow / Red / Black Card (Score)						
Successful / Unsuccessful challenges						

NOTES

Match points will only be recorded as such, and not also as game points.

LEGEND



**Women's Singles** 



**Badminton** 



## **Results**

SIAMUPANGILA Ogar (ZAM) - AMASAH Stella Koteikai (GHA) 21-6, 21-12

Court: 3 Match Number: WS311

Name	CGA Code Seed	Match	Game 1	Game 2	Game 3
SIAMUPANGILA Ogar	ZAM	2	21	21	
AMASAH Stella Koteikai	GHA	0	6	12	
	Duration* (minutes)	20	8	10	
	Longest rally (seconds)	18	18	16	
	Longest rally (strokes)	16	16	12	
	Average rally (seconds)	7	8	6	
	Average rally (strokes)	4	5	4	
	Shuttles used	3	1	2	

Umpire: SPEIGHT Gail(AUS)

Service Judge:SAIRALLY Yassan(MRI)

	SIAN	IUPANGILA	Ogar	AMAS	SAH Stella K	oteikai
	Game 1	Game 2	Game 3	Game 1	Game 2	Game 3
Total points played	27	33		27	33	
Total points won	21	21		6	12	
Most consecutive points	8	3		1	2	
Match Points		1				
Game Points	2					
Points scored without service	5	8		4	8	
Points scored with service	16	13		2	4	
Biggest lead	15	9		1	1	
Biggest come back to win the game	1	1				
Service faults						
Penalties. Yellow / Red / Black Card (Score)						
Successful / Unsuccessful challenges	0/0	0/0		0/0	0/0	

1	SIAMUPANGILA Ogar		1	2	3		4	5	6	7	8		9	10	11			12	13	14	15	16	17	18	19	20		21				
'	AMASAH Stella Koteikai	1				2						3				4	5										6					
	SIAMUPANGILA Ogar	1			2		3	4	5	6				7		8	9		10		11	12	13			14	15	161	17	181	9 20	21

- 1	2	on the rate of the			_		_	1 -	•					•	٠,		. 9		 			 	 • •		1.0	1-0	
	_	AMASAH Stella Koteikai	1	2		3				4	5	6	7			8		9		10	11		,	12			

NOTES

Match points will only be recorded as such, and not also as game points.



# Badminton Women's Singles Round of 64



## **Results**

WYNTER Katherine (JAM) - le TISSIER Chloe (GGY) 21-18, 21-16

Court: 3 Match Number: WS312

					<b></b>
Name	CGA Code Seed	Match	Game 1	Game 2	Game 3
WYNTER Katherine	JAM	2	21	21	
le TISSIER Chloe	GGY	0	18	16	
	Duration* (minutes)	22	11	10	
	Longest rally (seconds)	21	18	21	
	Longest rally (strokes)	16	13	16	
	Average rally (seconds)	8	8	8	
	Average rally (strokes)	4	4	4	
	Shuttles used	3	1	2	

Umpire: UPADHYE Vrushali(IND) Service Judge: TURNER David(AUS)

	WY	NTER Kathe	rine	le	TISSIER Ch	loe
	Game 1	Game 2	Game 3	Game 1	Game 2	Game 3
Total points played	39	37		39	37	
Total points won	21	21		18	16	
Most consecutive points	3	3		5	4	
Match Points		2				
Game Points	1					
Points scored without service	8	10		8	10	
Points scored with service	13	11		10	6	
Biggest lead	3	8		5		
Biggest come back to win the game	5					
Service faults						
Penalties. Yellow / Red / Black Card (Score)						
Successful / Unsuccessful challenges	0/0	0/0		0/0	0/0	

1	WYNTER Katherine	1			T		Τ	Т			1	2	3	4	H	5		6	3	7	8	9	T	T	1	0 1	11			Г	Τ	Τ	ŀ	12		13	14	15	5	16	3	1	17		18	19	9 20	0 2	21
'	le TISSIER Chloe		1	2	2	3	4	1	5	6					Τ		7		T				1		)			10	1	1 1	2 1	3 1	4		15				16		1	7	T.	18			Т		٦
2	WYNTER Katherine	1	Γ	2	2	3	4	ı	5	Γ	1	6		7	·T		8	9	)	10	11	Г	1	21	3	Т	1		14	1	Т	Т	T	Т		15	16	17	118	3	19	9	7	20		21	1		

NOTES

Match points will only be recorded as such, and not also as game points.

LEGEND





## **Results**

DARRAGH Rachael (NIR) - NGADJUI Stella (CMR) 21-6, 21-3

Court: 1 Match Number: WS313

Court. 1				Water N	ullibel. WSS1S
Name	CGA Code Seed	Match	Game 1	Game 2	Game 3
DARRAGH Rachael	NIR	2	21	21	
NGADJUI Stella	CMR	0	6	3	
	Duration* (minutes)	21	10	9	
	Longest rally (seconds)	23	23	20	
	Longest rally (strokes)	16	16	13	
	Average rally (seconds)	8	9	8	
	Average rally (strokes)	4	4	4	
	Shuttles used	5	2	3	

Umpire: HOARE Kelly(AUS) Service Judge: TEMPLE Stephen(WAL)

	DAI	RRAGH Rac	hael	N	GADJUI Ste	lla
	Game 1	Game 2	Game 3	Game 1	Game 2	Game 3
Total points played	27	24		27	24	
Total points won	21	21		6	3	
Most consecutive points	6	10				
Match Points		1				
Game Points	1					
Points scored without service	6	3		6	3	
Points scored with service	15	18				
Biggest lead	15	18				
Biggest come back to win the game						
Service faults	1	1				
Penalties. Yellow / Red / Black Card (Score)						
Successful / Unsuccessful challenges	0/0	0/0		0/0	0/0	

1	DARRAGH Rachael	1		2	3	4	5	6		7		8	9		10		11	12	13	14	Г	15	16	17	18	19 2	20 21
'	NGADJUI Stella	П	1						2		3			4		5					6						
2	DARRAGH Rachael	1	2	3	4	5		6	7	8	9	10	11	12	13	14	15	16		17	18		19	20	21		
	NGAD.IUI Stella	T					1												2	-		2					

NOTES

Match points will only be recorded as such, and not also as game points.

LEGEND



TUE 10 APR 2018

## Badminton Women's Singles



## Round of 64

## **Results**

MARCH Cheryl (FLK) - CHUA Hui Zhen Grace (SGP) 1-21, 0-21

Court: 2				Match N	umber: WS314
Name	CGA Code Seed	Match	Game 1	Game 2	Game 3
MARCH Cheryl	FLK	0	1	0	
CHUA Hui Zhen Grace	SGP	2	21	21	
	Duration* (minutes)	16	7	7	
	Longest rally (seconds)	18	13	18	
	Longest rally (strokes)	11	7	11	
	Average rally (seconds)	8	9	8	
	Average rally (strokes)	3	3	3	

Shuttles used

Umpire: SEMUGABI Harriet(UGA)

Service Judge:MUKHERJEE Bikash(NZL)

	N	MARCH Cher	ryl	СНО	A Hui Zhen (	Grace
	Game 1	Game 2	Game 3	Game 1	Game 2	Game 3
Total points played	22	21		22	21	
Total points won	1			21	21	
Most consecutive points				11	20	
Match Points					1	
Game Points				1		
Points scored without service	1			2		
Points scored with service				19	21	
Biggest lead				20	21	
Biggest come back to win the game						
Service faults						
Penalties. Yellow / Red / Black Card (Score)						
Successful / Unsuccessful challenges	0/0	0/0		0/0	0/0	

1 1	MARCH Cheryl CHUA Hui Zhen Grace	1	2	3	4	5	6	7	8	9	1	10	11	12	13	14	15	16	17	18	19	20	21
	MARCH Cheryl																					_	
2	CHUA Hui Zhen Grace	1	2	3	4	5	6	7	8	9	10	11	12	13	14	15	16	17	18	19	20	21	

NOTES

Match points will only be recorded as such, and not also as game points.

LEGEND





Round of 32

## **Results**

PUSARLA Venkata (IND) - WHITESIDE Andra (FIJ) 21-6, 21-3

Court: 1 Match Number: WS315

Court.				Water	uiiibei. Woolo
Name	CGA Code Seed	Match	Game 1	Game 2	Game 3
PUSARLA Venkata	IND (1)	2	21	21	
WHITESIDE Andra	FIJ	0	6	3	
	Duration* (minutes)	20	9	9	
	Longest rally (seconds)	20	18	20	
	Longest rally (strokes)	14	13	14	
	Average rally (seconds)	7	8	7	
	Average rally (strokes)	5	5	5	
	Shuttles used	6	3	3	

Umpire: BHATT Jiten(AUS)

 $\textbf{Service Judge:} SAIRALLY\ Yassan(MRI)$ 

	PU	SARLA Veni	kata	WH	HITESIDE Ar	ndra
	Game 1	Game 2	Game 3	Game 1	Game 2	Game 3
Total points played	27	24		27	24	
Total points won	21	21		6	3	
Most consecutive points	6	11		1		
Match Points		1				
Game Points	1					
Points scored without service	5	3		5	3	
Points scored with service	16	18		1		
Biggest lead	15	18				
Biggest come back to win the game						
Service faults						
Penalties. Yellow / Red / Black Card (Score)						
Successful / Unsuccessful challenges	0/0	0/0		0/0	0/0	

1	PUSARLA Venkata	1	2	3	4	5		6		7	8	9			10	)	11	12	13	14		15	16	17	18	19	20	12	1
' '	WHITESIDE Andra						1		2				3	4	П	5					6							П	1
																													_
2	PUSARLA Venkata	1	2	3	4	5	6	7	8	9	10	1	1 12	2	13	14	15	16		17	18		19	20	21	ī			
~	WHITESIDE Andra													1					2			3				1			

NOTES

Match points will only be recorded as such, and not also as game points.

LEGEND



## **Badminton Women's Singles**



Round of 32

## **Results**

MORRIS Zoe (FLK) - CHEN Hsuan-Yu Wendy (AUS) 3-21, 2-21

Court: 1 Match Number: WS316

Court.				Water N	ulliber. WSS10
Name	CGA Code Seed	Match	Game 1	Game 2	Game 3
MORRIS Zoe	FLK	0	3	2	
CHEN Hsuan-Yu Wendy	AUS	2	21	21	
	Duration* (minutes)	15	7	8	
	Longest rally (seconds)	15	13	15	
	Longest rally (strokes)	9	6	9	
	Average rally (seconds)	7	7	7	
	Average rally (strokes)	3	3	3	
	Shuttles used	3	1	2	

Umpire: VAN-DER-MERWE Andre(RSA)

Service Judge:BRAMLEY Richard(NZL)

		MORRIS Zoe	е	CHEN	Hsuan-Yu \	Wendy
	Game 1	Game 2	Game 3	Game 1	Game 2	Game 3
Total points played	24	23		24	23	
Total points won	3	2		21	21	
Most consecutive points				10	10	
Match Points					1	
Game Points				1		
Points scored without service	3	2		4	2	
Points scored with service				17	19	
Biggest lead				18	19	
Biggest come back to win the game						
Service faults						
Penalties. Yellow / Red / Black Card (Score)						
Successful / Unsuccessful challenges	0/0	0/0		0/0	0/0	

1	MORRIS Zoe	Ļ			1	Ļ	L		_						40		2				40	3			
	CHEN Hsuan-Yu Wendy	1	2	3		4	5	6	1	8	9	10	11	12	13	14		15	16	17	18		19	20 2	.1
2	MORRIS Zoe			Γ	Γ	Π	Γ					Π	1		2					Г					
	CHEN Hsuan-Yu Wendy						_		_	_				12			14		16						

NOTES

Match points will only be recorded as such, and not also as game points.





Round of 32

## **Results**

TAM Brittney (CAN) - CHAN-LAM Nicki (MRI) 21-14, 21-13

Court: 2 Match Number: WS317

Ourt. Z				matonia	uniber. Weer
Name	CGA Code Seed	Match	Game 1	Game 2	Game 3
TAM Brittney	CAN (7)	2	21	21	
CHAN-LAM Nicki	MRI	0	14	13	
	Duration* (minutes)	25	13	11	
	Longest rally (seconds)	25	23	25	
	Longest rally (strokes)	23	21	23	
	Average rally (seconds)	7	8	6	
	Average rally (strokes)	6	7	5	
	Shuttles used	4	2	2	

Umpire: PILVEN Greg(AUS)

Service Judge:KGABOETSILE Emmanuel(BOT)

	-	TAM Brittne	у	CI	HAN-LAM Ni	cki
	Game 1	Game 2	Game 3	Game 1	Game 2	Game 3
Total points played	35	34		35	34	
Total points won	21	21		14	13	
Most consecutive points	4	4		1	2	
Match Points		1				
Game Points	2					
Points scored without service	12	10		11	10	
Points scored with service	9	11		3	3	
Biggest lead	7	8				
Biggest come back to win the game						
Service faults	1				1	
Penalties. Yellow / Red / Black Card (Score)						
Successful / Unsuccessful challenges	0/0	0/0		0/0	0/0	

1	TAM Brittney	1	2	2 3	3	4	5		16	6		7		8		9			10	)	1	1	1:	2 1:	3 14	1	Γ	15	16	17	7	1	В		1	19	20		21
'	CHAN-LAM Nicki							1		1	2		3	П	4		5	6	Т	7		8	Г			9	10	)			11	1	1.	21	13			14	
2	TAM Brittney	1	Τ	2		3		Π	74	4	1	5		6	7	8	Τ	9	10	11	1	1:	2	1:	3	Π	Π	14	-	15	5 16	6	1	7 1	18	19	20	21	— 

NOTES

Match points will only be recorded as such, and not also as game points.

LEGEND





Round of 32

## **Results**

FOO KUNE Kate (MRI) - AMBALANGODAGE Hasini (SRI) 21-12, 21-12

Court: 2 Match Number: WS318

Court. 2				Matchill	ullibel. Wool
Name	CGA Code Seed	Match	Game 1	Game 2	Game 3
FOO KUNE Kate	MRI	2	21	21	
AMBALANGODAGE Hasini	SRI	0	12	12	
	Duration* (minutes)	28	14	13	
	Longest rally (seconds)	35	27	35	
	Longest rally (strokes)	31	21	31	
	Average rally (seconds)	11	13	9	
	Average rally (strokes)	6	7	6	
	Shuttles used	5	2	3	

Umpire: ZUO Justin(NZL)

Service Judge:SEMUGABI Harriet(UGA)

	FC	OO KUNE K	ate	AMBAL	ANGODAGE	E Hasini
	Game 1	Game 2	Game 3	Game 1	Game 2	Game 3
Total points played	33	33		33	33	
Total points won	21	21		12	12	
Most consecutive points	9	4		2	2	
Match Points		1				
Game Points	1					
Points scored without service	8	8		8	8	
Points scored with service	13	13		4	4	
Biggest lead	9	9		3	3	
Biggest come back to win the game	3	3				
Service faults						
Penalties. Yellow / Red / Black Card (Score)						
Successful / Unsuccessful challenges	0/0	0/0		0/0	0/0	

1	FOO KUNE Kate				1		2	3			4		5	6	7		8		9	10	11	12	13	14	15	16	17	118	3		19	•	20	21
	AMBALANGODAGE Hasini	1	2	3		4			5	6		7				8		9											10	1	1	12	2	
2	FOO KUNE Kate				1		2	3	4	5		6	7		8	9	10	11	12		13	14		15		16	17				18	19	20	21
-	AMBALANGODAGE Hasini	1	2	3		4					5			6						7			8		9			10	11	1 12	2			П

NOTES

Match points will only be recorded as such, and not also as game points.

LEGEND





Round of 32

## **Results**

LI Michelle (CAN) - CLAGUE Kimberley (IOM) 21-7, 21-7

Court: 2 Match Number: WS319

Oddit. Z				Matonia	uniber. Weer
Name	CGA Code Seed	Match	Game 1	Game 2	Game 3
LI Michelle	CAN (3)	2	21	21	
CLAGUE Kimberley	IOM	0	7	7	
	Duration* (minutes)	20	9	10	
	Longest rally (seconds)	18	12	18	
	Longest rally (strokes)	16	8	16	
	Average rally (seconds)	8	8	8	
	Average rally (strokes)	4	4	4	
	Shuttles used	3	1	2	

Umpire: HOARE Kelly(AUS)

## **Service Judge:**ROBERTSON Kamasha(TTO)

		LI Michelle		CL	AGUE Kimbe	erley
	Game 1	Game 2	Game 3	Game 1	Game 2	Game 3
Total points played	28	28		28	28	
Total points won	21	21		7	7	
Most consecutive points	4	9		1	1	
Match Points		1				
Game Points	1					
Points scored without service	6	5		6	5	
Points scored with service	15	16		1	2	
Biggest lead	14	14			2	
Biggest come back to win the game		2				
Service faults						
Penalties. Yellow / Red / Black Card (Score)						
Successful / Unsuccessful challenges	0/0	0/0		0/0	0/0	

1	LI Michelle	1		2	3	4	4 !	5		_	6 7	7 8	3	9	1	0 11	12		13	_	14	15	16	17	18		19	20 2	21
	CLAGUE Kimberley		1						2   :	3			4	<b>!</b>				5		6						7			
					•						•					•	•												_
2	LI Michelle		Π	1	2	:	;	3 4	4 !	5	6 7	7   8	3 9	1(	0 1	1 12			13	14	15		16	17		18	19	20 2	21

NOTES

Match points will only be recorded as such, and not also as game points.

LEGEND



WED 11 APR 2018

## Badminton Women's Singles



Round of 32

## **Results**

NAKIYEMBA Aisha (UGA) - **WYNTER Katherine (JAM) 18-21, 15-21** 

Court: 3 Match Number: WS320

Court. 5				Water N	ulliber. WS320
Name	CGA Code Seed	Match	Game 1	Game 2	Game 3
NAKIYEMBA Aisha	UGA	0	18	15	
WYNTER Katherine	JAM	2	21	21	
	Duration* (minutes)	26	12	12	
	Longest rally (seconds)	26	26	26	
	Longest rally (strokes)	27	27	14	
	Average rally (seconds)	9	9	9	
	Average rally (strokes)	5	5	5	
	Shuttles used	4	2	2	

Umpire: MUKHERJEE Bikash(NZL)

Service Judge:WONG David(MAS)

	NA	KIYEMBA Ai	sha	WY	NTER Kathe	rine
	Game 1	Game 2	Game 3	Game 1	Game 2	Game 3
Total points played	39	36		39	36	
Total points won	18	15		21	21	
Most consecutive points	2	2		2	4	
Match Points					2	
Game Points				2		
Points scored without service	13	13		13	13	
Points scored with service	5	2		8	8	
Biggest lead		1		4	6	
Biggest come back to win the game					1	
Service faults						
Penalties. Yellow / Red / Black Card (Score)						
Successful / Unsuccessful challenges	0/0	0/0		0/0	0/0	

1	NAKIYEMBA Aisha			1		2			3		4		Г	5	6	7	7			8	9	10	)	Γ		1	11		12	13		14	-	15	5	10	6		1	7	1	8	1
'	WYNTER Katherine	1	2		3		4	5		6		7	8				9	9   1	10				11	12	2 1	3		14			15		16	ò	17	7	1	8 1	9	2	20	21	
2	NAKIYEMBA Aisha	1		2		3				4		5		6	i	7	7	- 8	8	9	10		11					12		13		14						1	5				
	WYNTER Katherine		1		2		3	4	5		6		7		8		5	€	T			10		1	1 1		13		14		15		16	17	118	3 19	92	0	2	1			

NOTES

Match points will only be recorded as such, and not also as game points.

LEGEND





Round of 32

## **Results**

CHEAH Soniia (MAS) - DARRAGH Rachael (NIR) 21-5, 21-12

Court: 1 Match Number: WS321

Oourt. 1				Matchill	uiiibei. WOJZ
Name	CGA Code Seed	Match	Game 1	Game 2	Game 3
CHEAH Soniia	MAS (5)	2	21	21	
DARRAGH Rachael	NIR	0	5	12	
	Duration* (minutes)	30	13	15	
	Longest rally (seconds)	42	42	22	
	Longest rally (strokes)	23	23	16	
	Average rally (seconds)	10	12	9	
	Average rally (strokes)	5	6	5	
	Shuttles used	10	3	7	

Umpire: TURNER David(AUS)

Service Judge:ISMAIL Nazib(BAN)

	C	HEAH Soni	ia	DA	RRAGH Rac	hael
	Game 1	Game 2	Game 3	Game 1	Game 2	Game 3
Total points played	26	33		26	33	
Total points won	21	21		5	12	
Most consecutive points	13	5		1	3	
Match Points		1				
Game Points	1					
Points scored without service	4	7		3	7	
Points scored with service	17	14		2	5	
Biggest lead	16	9		1		
Biggest come back to win the game	1					
Service faults						
Penalties. Yellow / Red / Black Card (Score)						
Successful / Unsuccessful challenges	0/0	0/0		0/2	0/0	

1	CHEAH Soniia		1	2	3	4	1	5 6	6 7	7	8	9	10	11	12	13	3 14	1		15	16		17	18	19		20	21	ı					
'	DARRAGH Rachael	1			Г					T								2	3			4				5			1					
2	CHEAH Soniia	1	2	3	4	5	E	3	T	Т			7		8	9	10	11	ı	12		13	14	15		16			1	7 1	81	9	Т	7:

Match points will only be recorded as such, and not also as game points.

LEGEND



WED 11 APR 2018

## Badminton Women's Singles



Round of 32

## **Results**

## BUTLER-EMMETT Michelle (RSA) - CHUA Hui Zhen Grace (SGP) 5-21, 12-21

Court: 3 Match Number: WS322

<b></b>				iliatoii it	<b>u</b>
Name	CGA Code Seed	Match	Game 1	Game 2	Game 3
BUTLER-EMMETT Michelle	RSA	0	5	12	
CHUA Hui Zhen Grace	SGP	2	21	21	
	Duration* (minutes)	21	8	11	
	Longest rally (seconds)	21	21	21	
	Longest rally (strokes)	16	15	16	
	Average rally (seconds)	8	8	9	
	Average rally (strokes)	4	4	5	
	Shuttles used	6	3	3	

Umpire: UPADHYE Vrushali(IND)

Service Judge:TEMPLE Stephen(WAL)

	BUTLE	R-EMMETT	Michelle	СНО	A Hui Zhen (	Grace
	Game 1	Game 2	Game 3	Game 1	Game 2	Game 3
Total points played	26	33		26	33	
Total points won	5	12		21	21	
Most consecutive points		1		6	3	
Match Points					3	
Game Points				2		
Points scored without service	5	10		6	10	
Points scored with service		2		15	11	
Biggest lead				16	10	
Biggest come back to win the game						
Service faults						
Penalties. Yellow / Red / Black Card (Score)						
Successful / Unsuccessful challenges	0/0	0/0		0/0	0/0	

1	BUTLER-EMMETT Michelle				1		2		Τ	Τ		13	3						4	Г	Т	T	T	T	T	Т	T	5								
<u>'</u>	CHUA Hui Zhen Grace	1	2	3		4		5	6	7	8	3		9	10	11	12	13		14	41:	5 1	61	7 1	8	192	20		21							
2	BUTLER-EMMETT Michelle		1			2				Т	3	3			4		5		6		7			8	3				9	10				11	12	
	CHUA Hui Zhen Grace	1		2	3		4	5	6	7		8		9		10		11		1:	2	1	3 1	4	•	15	16	17			18	19	20		$\Box$	21

Match points will only be recorded as such, and not also as game points.

#### LEGEND





WED 11 APR 2018

## Badminton Women's Singles



Round of 32

## **Results**

YEO Jia Min (SGP) - BANGI Shamim (UGA)
Walkover

Court: 0				Match N	umber: WS323
Name	CGA Code Seed	Match	Game 1	Game 2	Game 3
YEO Jia Min	SGP				
BANGI Shamim	UGA				
	Duration* (minutes)				
	Longest rally (seconds)				
	Longest rally (strokes)				
	Average rally (seconds)				
	Average rally (strokes)				
	Shuttles used				

Umpire: Service Judge:

		YEO Jia Mir	,	R	ANGI Shami	m
		TEO OIG IVIII			AIVOI OIIAIIII	
	Game 1	Game 2	Game 3	Game 1	Game 2	Game 3
Total points played						
Total points won						
Most consecutive points						
Match Points						
Game Points						
Points scored without service						
Points scored with service						
Biggest lead						
Biggest come back to win the game						
Service faults						
Penalties. Yellow / Red / Black Card (Score)						
Successful / Unsuccessful challenges						

NOTES

Match points will only be recorded as such, and not also as game points.

LEGEND





Round of 32

## **Results**

ATIPAKA Grace (GHA) - **GADDE Ruthvika (IND) 5-21, 7-21** 

Court: 3				Match N	umber: WS324
Name	CGA Code Seed	Match	Game 1	Game 2	Game 3
ATIPAKA Grace	GHA	0	5	7	
GADDE Ruthvika	IND (8)	2	21	21	
	Duration* (minutes)	19	8	10	
	Longest rally (seconds)	25	17	25	
	Longest rally (strokes)	18	13	18	
	Average rally (seconds)	10	9	11	

5

3

Average rally (strokes)

Shuttles used

Umpire: TURNER David(AUS)

Service Judge:ISMAIL Nazib(BAN)

4

2

	A.	TIPAKA Gra	се	GA	ADDE Ruthv	ika
	Game 1	Game 2	Game 3	Game 1	Game 2	Game 3
Total points played	26	28		26	28	
Total points won	5	7		21	21	
Most consecutive points		1		7	8	
Match Points					2	
Game Points				1		
Points scored without service	5	5		5	5	
Points scored with service		2		16	16	
Biggest lead				16	14	
Biggest come back to win the game						
Service faults						
Penalties. Yellow / Red / Black Card (Score)						
Successful / Unsuccessful challenges	0/0	0/0		0/0	0/0	

1	ATIPAKA Grace		1			2	2		3					4					5								
'	GADDE Ruthvika	1		2	3		4	1 5	5	6	7	8	9		10	11	12	13		14	15	16	17	18	19	20	21
2	ATIPAKA Grace	Γ		1		Ī	Ī	T	2	3			4	5				6									

NOTES

Match points will only be recorded as such, and not also as game points.

LEGEND





Round of 32

## **Results**

BIRCH Chloe (ENG) - DIXON Elise (JEY) 21-2, 21-5

Court: 3 Match Number: WS325

Court. 5				Matchill	ullibel. WOJZ
Name	CGA Code Seed	Match	Game 1	Game 2	Game 3
BIRCH Chloe	ENG	2	21	21	
DIXON Elise	JEY	0	2	5	
	Duration* (minutes)	16	7	8	
	Longest rally (seconds)	15	14	15	
	Longest rally (strokes)	11	10	11	
	Average rally (seconds)	8	8	8	
	Average rally (strokes)	4	4	4	
	Shuttles used	3	1	2	

Umpire: TEMPLE Stephen(WAL)

Service Judge: UPADHYE Vrushali(IND)

	ı	BIRCH Chlo	е			
	Game 1	Game 2	Game 3	Game 1	Game 2	Game 3
Total points played	23	26		23	26	
Total points won	21	21		2	5	
Most consecutive points	10	10			1	
Match Points		2				
Game Points	1					
Points scored without service	3	4		2	4	
Points scored with service	18	17			1	
Biggest lead	19	16				
Biggest come back to win the game						
Service faults						
Penalties. Yellow / Red / Black Card (Score)						
Successful / Unsuccessful challenges	0/0	0/0		0/0	0/0	

1	BIRCH Chloe	1	2	3	4	5	6	7	8		9	10		11	12	13	14	15	16	17	18	19	20	21	
'	DIXON Elise									1			2										П	$\neg$	
	BIRCH Chice	1	2	3	4	5	6	7	8	9	10	11			12	13	14	15	16	$\Box$	17		18	192	20

2	BIRCH Chloe	1	2	3	4	5	6	7	8	9	10	11			12	13	14	15	16		17		18	19	20	7	21
2	DIXON Elise												1	2						3		4				5	٦

NOTES

Match points will only be recorded as such, and not also as game points.

LEGEND



WED 11 APR 2018

## Badminton Women's Singles



Round of 32

## Results

ALLET Aurelie Marie Elisa (MRI) - GILMOUR Kirsty (SCO) 3-21, 4-21

Court: 1				Match N	umber: WS326
Name	CGA Code Seed	Match	Game 1	Game 2	Game 3
ALLET Aurelie Marie Elisa	MRI	0	3	4	
GILMOUR Kirsty	SCO (4)	2	21	21	
	Duration* (minutes)	18	8	9	
	Longest rally (seconds)	23	23	21	
	Longest rally (strokes)	18	18	13	
	Average rally (seconds)	8	9	8	
	Average rally (strokes)	4	4	5	
	Shuttles used	1	2	2	

Umpire: BRAMLEY Richard(NZL)

 $\textbf{Service Judge:} VAN\text{-}DER\text{-}MERWE \ Andre(RSA)$ 

	ALLET	Aurelie Mar	ie Elisa	GI	LMOUR Kir	sty
	Game 1	Game 2	Game 3	Game 1	Game 2	Game 3
Total points played	24	25		24	25	
Total points won	3	4		21	21	
Most consecutive points		1		13	10	
Match Points					1	
Game Points				1		
Points scored without service	3	3		3	3	
Points scored with service		1		18	18	
Biggest lead				18	17	
Biggest come back to win the game						
Service faults						
Penalties. Yellow / Red / Black Card (Score)						
Successful / Unsuccessful challenges	0/0	0/0		0/0	0/0	

1	ALLET Aurelie Marie Elisa		1															2			3					
1 '	GILMOUR Kirsty	1	П	2	3	4	5	6	7	8	9	10	11	12	13	14	15		16	17	1	18	19	20	21	
2	ALLET Aurelie Marie Elisa						1	2				3												4		
	GILMOUR Kirsty	1	2	3	4	5			6	7	8		9	10	11	12	13	14	15	16	17	18	19		20	21

NOTES

Match points will only be recorded as such, and not also as game points.

LEGEND



## **Badminton Women's Singles**



Round of 32

## Results

SHAHZAD Mahoor (PAK) - MARRITT Cristen (IOM) 21-14, 21-10

Court: 3 Match Number: WS327

Name	CGA Code Seed	Match	Game 1	Game 2	Game 3
SHAHZAD Mahoor	PAK	2	21	21	
MARRITT Cristen	IOM	0	14	10	
	Duration* (minutes)	32	14	16	
	Longest rally (seconds)	30	26	30	
	Longest rally (strokes)	28	23	28	
	Average rally (seconds)	10	11	10	
	Average rally (strokes)	7	7	7	
	Shuttles used	5	2	3	

Umpire: UPADHYE Vrushali(IND)

Service Judge:BHATT Jiten(AUS)

	SH	AHZAD Mah	oor	M	ARRITT Cris	ten
	Game 1	Game 2	Game 3	Game 1	Game 2	Game 3
Total points played	35	31		35	31	
Total points won	21	21		14	10	
Most consecutive points	4	3		2	2	
Match Points		1				
Game Points	2					
Points scored without service	8	7		7	7	
Points scored with service	13	14		7	3	
Biggest lead	7	11				
Biggest come back to win the game						
Service faults						
Penalties. Yellow / Red / Black Card (Score)						
Successful / Unsuccessful challenges	0/0	0/0		0/0	0/0	

1	SHAHZAD Mahoor	1	2	3	3	4	5					6	7	8				9	1	0 1	1 12	2	13	3			14	15			16		17	7 1	81	92	0	21
'	MARRITT Cristen							1	2	2 3	3				4	5	6			Т		7		8	9	10			11	12		13					14	4
																•		_						•		•						•	_				-	
2	SHAHZAD Mahoor	1	2	3			4	5	6	5	T		7	8		9			Ī	1	011	1 12	2 13	3	14	115	16	17		18		19	20	2	1		•	

NOTES

Match points will only be recorded as such, and not also as game points.



WED 11 APR 2018

## Badminton Women's Singles

Round of 32



## Results

## CAMILLE Allisen (SEY) - HONDERICH Rachel (CAN) Withdrawn

Court: 1 Match Number: WS328 CGA Name Seed Match Game 1 Game 2 Game 3 Code CAMILLE Allisen SEY **HONDERICH Rachel** CAN (6) Duration\* (minutes) Longest rally (seconds) Longest rally (strokes) Average rally (seconds) Average rally (strokes) Shuttles used

 Umpire:
 BARVE Sudip(IND)

 Service Judge:
 TEMPLE Stephen(WAL)

	C	AMILLE Allis	en	НОМ	IDERICH Ra	chel
	Game 1	Game 2	Game 3	Game 1	Game 2	Game 3
Total points played						
Total points won						
Most consecutive points						
Match Points						
Game Points						
Points scored without service						
Points scored with service						
Biggest lead						
Biggest come back to win the game						
Service faults						
Penalties. Yellow / Red / Black Card (Score)						
Successful / Unsuccessful challenges						

NOTES

Match points will only be recorded as such, and not also as game points.

LEGEND





Round of 32

## Results

SIAMUPANGILA Ogar (ZAM) - LI Jessica (IOM) 9-21, 13-21

Court: 3 Match Number: WS329

<b></b>				iliatoii it	u
Name	CGA Code Seed	Match	Game 1	Game 2	Game 3
SIAMUPANGILA Ogar	ZAM	0	9	13	
LI Jessica	IOM	2	21	21	
	Duration* (minutes)	23	10	12	
	Longest rally (seconds)	21	21	17	
	Longest rally (strokes)	15	15	15	
	Average rally (seconds)	9	10	8	
	Average rally (strokes)	5	6	4	
	Shuttles used	5	1	4	

Umpire: TAN AI TENG Kristil(MAS)

Service Judge:TURNER David(AUS)

	SIAN	MUPANGILA	Ogar		LI Jessica	
	Game 1	Game 2	Game 3	Game 1	Game 2	Game 3
Total points played	30	34		30	34	
Total points won	9	13		21	21	
Most consecutive points	2	4		7	3	
Match Points					1	
Game Points				1		
Points scored without service	6	7		7	7	
Points scored with service	3	6		14	14	
Biggest lead				12	8	
Biggest come back to win the game						
Service faults						
Penalties. Yellow / Red / Black Card (Score)						
Successful / Unsuccessful challenges	0/0	0/0		0/0	0/0	

1	SIAMUPANGILA Ogar			1	1							2	2	3	3		4		5	6		7	8	9											
'	LI Jessica	1	2		П	3	4	5	6	7	8	:	9	T	1	01	1	12	2		13				14	15	16	17	18	19	20	21			
2	SIAMUPANGILA Ogar	Γ	Γ	1	1				2	Τ	Τ	3		Т	T	4	5		Τ	Τ	6	7	8	9	10		11				12	13	_	Г	_

**NOTES** 

Match points will only be recorded as such, and not also as game points.



# **Badminton Women's Singles**





# Results

de VILLIERS Elsie (RSA) - NEHWAL Saina (IND) 3-21, 1-21

Court: 1 Match Number: WS330

oourt.				Matchill	uniber. Wood
Name	CGA Code Seed	Match	Game 1	Game 2	Game 3
de VILLIERS Elsie	RSA	0	3	1	
NEHWAL Saina	IND (2)	2	21	21	
	Duration* (minutes)	19	9	9	
	Longest rally (seconds)	26	26	24	
	Longest rally (strokes)	18	10	18	
	Average rally (seconds)	8	9	8	
	Average rally (strokes)	4	4	5	
	Shuttles used	3	1	2	

Umpire: ISMAIL Nazib(BAN) Service Judge:BHATT Jiten(AUS)

	de	VILLIERS E	Isie	N	EHWAL Saiı	na
	Game 1	Game 2	Game 3	Game 1	Game 2	Game 3
Total points played	24	22		24	22	
Total points won	3	1		21	21	
Most consecutive points				5	18	
Match Points					1	
Game Points				1		
Points scored without service	3	1		4	1	
Points scored with service				17	20	
Biggest lead				18	20	
Biggest come back to win the game						
Service faults						
Penalties. Yellow / Red / Black Card (Score)						
Successful / Unsuccessful challenges	0/0	0/0		0/0	0/0	

	1	de VILLIERS Elsie							1							2					3					
	•	NEHWAL Saina	1	2	3	4	5	6		7	8	9	10	11	12		13	14	15	16	,	17	18	19	20	21
ſ	2	de VILLIERS Elsie			П															П		1				
		NEHWAL Saina	1	2	3	4	5	6	7	8	9	10	11	12	13	14	15	16	17	118	19		20	21		

NOTES

Match points will only be recorded as such, and not also as game points.



# Badminton Women's Singles





# Results

PUSARLA Venkata (IND) - CHEN Hsuan-Yu Wendy (AUS) 21-15, 21-9

Court: 3 Match Number: WS331

Name	CGA Code Seed	Match	Game 1	Game 2	Game 3
PUSARLA Venkata	IND (1)	2	21	21	
CHEN Hsuan-Yu Wendy	AUS	0	15	9	
	Duration* (minutes)	36	19	15	
	Longest rally (seconds)	35	35	29	
	Longest rally (strokes)	24	24	18	
	Average rally (seconds)	11	12	11	
	Average rally (strokes)	6	7	5	
	Shuttles used	14	8	6	

Umpire: TEMPLE Stephen(WAL)

Service Judge: YUH-CHERNG Ting (SGP)

	PU	SARLA Veni	kata	CHEN	I Hsuan-Yu ∖	Wendy
	Game 1	Game 2	Game 3	Game 1	Game 2	Game 3
Total points played	36	30		36	30	
Total points won	21	21		15	9	
Most consecutive points	6	5		3	1	
Match Points		1				
Game Points	1					
Points scored without service	9	7		8	7	
Points scored with service	12	14		7	2	
Biggest lead	7	12		2		
Biggest come back to win the game	2					
Service faults						
Penalties. Yellow / Red / Black Card (Score)						
Successful / Unsuccessful challenges	0/0	0/0		0/0	0/0	

1	PUSARLA Venkata	1		T	Т		2		3		4		5		6 7	7	8		1	)	1	0 1	11	12	13	14	15	16			17			Γ		1	8 19	20	21
Ι'	CHEN Hsuan-Yu Wendy	Π	1	2	2	3		4		5			16	3 T			Π.	7 8	3	(	ÐΤ								10	11		12	13	3 14	41:	5			
2	PUSARLA Venkata	1	2	3	3		4			5	Π	(	3 7	7 8	В	1	9	1	0 1	11	21	3 1	14		15			16	17	18	19	20	21	1					

NOTES

Match points will only be recorded as such, and not also as game points.

LEGEND



# Badminton Women's Singles Round of 16



# Results

**TAM Brittney (CAN)** - FOO KUNE Kate (MRI) **21-16, 16-21, 21-16** 

Court: 2 Match Number: WS332

Court. 2				Water	ullibel. WOJJZ
Name	CGA Code Seed	Match	Game 1	Game 2	Game 3
TAM Brittney	CAN (7)	2	21	16	21
FOO KUNE Kate	MRI	1	16	21	16
	Duration* (minutes)	46	14	14	16
	Longest rally (seconds)	31	22	31	22
	Longest rally (strokes)	26	19	26	22
	Average rally (seconds)	9	10	9	10
	Average rally (strokes)	6	6	6	7
	Shuttles used	10	3	3	4

Umpire: YUH-CHERNG Ting(SGP)

Service Judge:MARTIN Kelvin(BAR)

		TAM Brittne	у	F	OO KUNE K	ate
	Game 1	Game 2	Game 3	Game 1	Game 2	Game 3
Total points played	37	37	37	37	37	37
Total points won	21	16	21	16	21	16
Most consecutive points	2	3	3	2	4	2
Match Points			1			
Game Points	1				2	
Points scored without service	10	11	10	9	12	9
Points scored with service	10	5	11	6	9	7
Biggest lead	5		6	2	8	2
Biggest come back to win the game	2		2			
Service faults						
Penalties. Yellow / Red / Black Card (Score)						
Successful / Unsuccessful challenges	0/0	0/0	0/0	0/0	0/0	0/0

1	TAM Brittney	1			2			3	4		5	6		7	8	9	T	10	11			12		13	14	11:	5	1	6	Т	7	17	18				19	20	21
	FOO KUNE Kate		1	2		3	4			5							7			8	9		10				1	1	1	2	13			14	15	16			
			_				_	_	_																_	_		_											_
2	TAM Brittney				1	2		3		4		5			6		7				8	9						1	0 1	1	12	13		14		15		16	
	FOO KUNE Kate	1	2	3			4		5		6		7	8		9		10	11	12			13	14	15	16	3 1	7				•	18		19		20		21
2	TAM Brittney	1		2				3	4	5		6	7	8	9		10	11	12		13				14	11:	5		1	6	1	17				18	19	20	21
3	FOO KUNE Kate		1		2	3	4				5			$\neg$		6				7		8	9	10			1	11	2	1	13	7	14	15	16				$\neg$

NOTES

Match points will only be recorded as such, and not also as game points.

LEGEND



# Badminton Women's Singles Round of 16



# Results

LI Michelle (CAN) - WYNTER Katherine (JAM) 21-10, 21-7

Court: 3 Match Number: WS333

Court. 3				Water N	ullibel. WSSSS
Name	CGA Code Seed	Match	Game 1	Game 2	Game 3
LI Michelle	CAN (3)	2	21	21	
WYNTER Katherine	JAM	0	10	7	
	Duration* (minutes)	20	10	9	
	Longest rally (seconds)	19	19	18	
	Longest rally (strokes)	17	17	11	
	Average rally (seconds)	8	8	8	
	Average rally (strokes)	4	4	5	
	Shuttles used	4	2	2	

Umpire: HOARE Kelly(AUS)

Service Judge:PILVEN Greg(AUS)

		LI Michelle		WY	NTER Kathe	erine
	Game 1	Game 2	Game 3	Game 1	Game 2	Game 3
Total points played	31	28		31	28	
Total points won	21	21		10	7	
Most consecutive points	6	6		2	2	
Match Points		1				
Game Points	1					
Points scored without service	6	5		5	5	
Points scored with service	15	16		5	2	
Biggest lead	11	14				
Biggest come back to win the game						
Service faults						
Penalties. Yellow / Red / Black Card (Score)						
Successful / Unsuccessful challenges	0/0	0/0		0/0	0/0	

1	LI Michelle	1	2	3	4	5	6	7	7			8	1	9	1	)		11	12	2 1:	3		1	41	5	16	17	18	19	9		20	21
'	WYNTER Katherine						П		1	2	2 3	П	4		Т	5	6			П	7	8	Т							9	10		
	,																																_
2	LI Michelle	1		2	3	4	5	E	3 7	1	В	9	10	)	Т		11		12	2 1:	3 1	41	5 1	6 1	7		18	19	20	2	1		
2	WYNTER Katherine		1		Π	Г		Τ		Т	2	П		3	4	5	Τ	6	Τ	Т	Т	Т	T		T	7							

NOTES

Match points will only be recorded as such, and not also as game points.

LEGEND





# Results

CHEAH Soniia (MAS) - CHUA Hui Zhen Grace (SGP) 21-11, 21-12

Court: 3 Match Number: WS334

					• • • • • • • • • • • • • • • • • • • •
Name	CGA Code Seed	Match	Game 1	Game 2	Game 3
CHEAH Soniia	MAS (5)	2	21	21	
CHUA Hui Zhen Grace	SGP	0	11	12	
	Duration* (minutes)	32	15	16	
	Longest rally (seconds)	24	24	23	
	Longest rally (strokes)	20	19	20	
	Average rally (seconds)	10	11	10	
	Average rally (strokes)	6	7	6	
	Shuttles used	4	1	3	

Umpire: ROBERTSON Kamasha(TTO)

Service Judge:KGABOETSILE Emmanuel(BOT)

	C	HEAH Soni	ia	СНИ	A Hui Zhen (	Grace
	Game 1	Game 2	Game 3	Game 1	Game 2	Game 3
Total points played	32	33		32	33	
Total points won	21	21		11	12	
Most consecutive points	4	6		1	2	
Match Points		2				
Game Points	1					
Points scored without service	8	8		8	8	
Points scored with service	13	13		3	4	
Biggest lead	10	9				
Biggest come back to win the game						
Service faults						
Penalties. Yellow / Red / Black Card (Score)						
Successful / Unsuccessful challenges	0/0	0/0		0/0	0/0	

1	CHEAH Soniia	1	2		3	4	5	6	3	7			8	9	10			11	1	12	1:	3	1	41	5			16		17	118	3	1	19	20	21	
_ ' [	CHUA Hui Zhen Grace			1						- 1	2	3				4	5		6			7				8	9		10			1	1	$\Box$			
2	CHEAH Soniia	1	2	3	4	5	6	7	7				8	9		10	11	1	12	13	3	1	4 1	5			16		17			1	8 1	19	20		21
-	CHUA Hui Zhen Grace								1		2	3			4			5			6			7	<i>/</i>	8		9		10	11	1	Т	T		12	

NOTES

Match points will only be recorded as such, and not also as game points.

LEGEND



# Badminton Women's Singles



Round of 16

# Results

YEO Jia Min (SGP) - **GADDE Ruthvika (IND)** 10-21, 23-21, 10-21

Court: 1 Match Number: WS335

oourt.				Matchill	uniber. Woods
Name	CGA Code Seed	Match	Game 1	Game 2	Game 3
YEO Jia Min	SGP	1	10	23	10
GADDE Ruthvika	IND (8)	2	21	21	21
	Duration* (minutes)	58	15	24	16
	Longest rally (seconds)	44	27	44	26
	Longest rally (strokes)	34	18	34	22
	Average rally (seconds)	14	14	15	14
	Average rally (strokes)	7	7	8	7
	Shuttles used	12	3	4	5

Umpire: TEMPLE Stephen(WAL)

Service Judge:BRAMLEY Richard(NZL)

		YEO Jia Min	l	G/	ADDE Ruthv	ika
	Game 1	Game 2	Game 3	Game 1	Game 2	Game 3
Total points played	31	44	31	31	44	31
Total points won	10	23	10	21	21	21
Most consecutive points	1	2	1	6	3	4
Match Points					2	1
Game Points		1		3		
Points scored without service	8	14	7	8	13	8
Points scored with service	2	9	3	13	8	13
Biggest lead	1	2	1	12	4	11
Biggest come back to win the game		4		1		1
Service faults						
Penalties. Yellow / Red / Black Card (Score)						
Successful / Unsuccessful challenges	0/0	0/0	0/0	1/0	0/0	0/0

1	YEO Jia Min GADDE Ruthvika	1	1	2	3	4	5	_	2 3	6	7	8	4	9	10	5	11	6	12	7	13 ·	14	15	16 1	17 ′	18	_	8 2	20	9 1	0 <b>2</b>	1									
	YEO Jia Min	Ι	1			2	3	Τ	4	5		6					7		8	9	1	10	11	T	7	12			7	131	4	1	5	16	17	1	8 1	9	20	)	21
2	GADDE Ruthvika	1		2	3		Г	4	H		5		6	7	8	9		10			11	П		12 1	13		14 1	15 1	16		1	7	18		,	19		20		21	
-	YEO Jia Min	22	223	3																																					_
	GADDE Ruthvika																																								
2	YEO Jia Min		1	2			3	Π		П	4	5		6						7		8	9		Т		7	10		Т		7									
	GADDE Ruthvika	1			2	3		4	5	6			7		8	9	10	11	12		13			14 1	15	16	17	1	18	192	02	1									

NOTES

Match points will only be recorded as such, and not also as game points.

LEGEND



# Badminton Women's Singles Round of 16



# Results

BIRCH Chloe (ENG) - GILMOUR Kirsty (SCO) 20-22, 12-21

Court: 1 Match Number: WS336

Court. 1				Water N	ullibel. W5550
Name	CGA Code Seed	Match	Game 1	Game 2	Game 3
BIRCH Chloe	ENG	0	20	12	
GILMOUR Kirsty	SCO (4)	2	22	21	
	Duration* (minutes)	42	20	20	
	Longest rally (seconds)	34	25	34	
	Longest rally (strokes)	28	25	28	
	Average rally (seconds)	9	9	10	
	Average rally (strokes)	6	5	7	
	Shuttles used	15	8	7	

Umpire: TAYLOR Susan(AUS)

Service Judge:SOOKDEO Shaun(TTO)

		BIRCH Chloe	е	GI	LMOUR Kir	sty
	Game 1	Game 2	Game 3	Game 1	Game 2	Game 3
Total points played	42	33		42	33	
Total points won	20	12		22	21	
Most consecutive points	4	2		5	3	
Match Points					4	
Game Points				6		
Points scored without service	10	9		10	9	
Points scored with service	10	3		12	12	
Biggest lead	2	1		5	11	
Biggest come back to win the game				2	1	
Service faults						
Penalties. Yellow / Red / Black Card (Score)						
Successful / Unsuccessful challenges	0/0	0/1		1/0	0/0	

	1	BIRCH Chloe	1		2	3	3	Π	Т					4	5		Г	Т	-	6	7	8	9	)		10			Γ	Τ		11	12	2	1:	3	1	4	1	5			16	17	7 1	8 1	19	20	)		- 1	
	'	GILMOUR Kirsty		1			2	3	3 4	1 5	5 (	6	7			8	9	1	0					1	11		12	13	1	4 1	15			1	6	1	7	1	8		19	20			Τ				2	21 2	22	
	2	BIRCH Chloe		1	2		3		4	1				5		6						7					8						9			1	0 1	11	2													
L		GILMOUR Kirsty	1			2	2	3	3	4	1	5	6		7		8	3 9	9 1	10	11		1:	2 1	13	14		15	1	6 1	17	18		19	9 2	0			2	21												

NOTES

Match points will only be recorded as such, and not also as game points.

LEGEND



# Badminton Women's Singles



Round of 16

# Results

SHAHZAD Mahoor (PAK) - HONDERICH Rachel (CAN) 17-21, 10-21

 Court: 3
 Match Number:
 WS337

 Name
 CGA Code
 Seed
 Match
 Game 1
 Game 2
 Game 3

Name	CGA Code Seed	Match	Game 1	Game 2	Game 3
SHAHZAD Mahoor	PAK	0	17	10	
HONDERICH Rachel	CAN (6)	2	21	21	
	Duration* (minutes)	33	14	17	
	Longest rally (seconds)	38	22	38	
	Longest rally (strokes)	23	17	23	
	Average rally (seconds)	10	10	10	
	Average rally (strokes)	6	6	6	
	Shuttles used	6	3	3	

Umpire: UPADHYE Vrushali(IND)

Service Judge:SAIRALLY Yassan(MRI)

	SH	AHZAD Mah	noor	НОМ	NDERICH Ra	chel
	Game 1	Game 2	Game 3	Game 1	Game 2	Game 3
Total points played	38	31		38	31	
Total points won	17	10		21	21	
Most consecutive points	2	2		5	5	
Match Points					1	
Game Points				3		
Points scored without service	9	7		10	7	
Points scored with service	8	3		11	14	
Biggest lead	1	3		6	11	
Biggest come back to win the game				1	3	
Service faults						
Penalties. Yellow / Red / Black Card (Score)						
Successful / Unsuccessful challenges	0/0	0/0		0/0	0/0	

1	SHAHZAD Mahoor	1	Π	Τ	2		3	П	4	1 5	5	6	7		Т	T	8	9	10	1	1		T	1	2 1	3		T	Τ	Τ		14 1	5	16	17	i
'	HONDERICH Rachel		1	2		3		4	5		6			7	8	9				10	1	111	2 1	3		1	41	51	61	7 18	19		20		21	
2	SHAHZAD Mahoor	П	1	2		3	4	5	П		3		7							8	Т	ć	Ŧ			1	0	Т			]					
-	HONDERICH Rachel	1			2				3 4	1	5	6		7	8	9	10	11	12	1	3 1	14	1	5 1	6 1	7	1	8 1	92	21	1					

NOTES

Match points will only be recorded as such, and not also as game points.

LEGEND



THU 12 APR 2018

# Badminton Women's Singles



# Round of 16

# Results

LI Jessica (IOM) - **NEHWAL Saina (IND)** 4-21, 0-2 Retired

Court: 1 Match Number: WS338

Court. 1				Waterin	uniber. Wood
Name	CGA Code Seed	Match	Game 1	Game 2	Game 3
LI Jessica	IOM	0	4	0	
NEHWAL Saina	IND (2)	0	21	2	
	Duration* (minutes)	17	10	2	
	Longest rally (seconds)	32	32	14	
	Longest rally (strokes)	27	27	11	
	Average rally (seconds)	9	9	10	
	Average rally (strokes)	6	6	6	
	Shuttles used	3	2	1	

Umpire: VAN-DER-MERWE Andre(RSA)

Service Judge:GUBB Trish(NZL)

		LI Jessica		N	EHWAL Sai	na
	Game 1	Game 2	Game 3	Game 1	Game 2	Game 3
Total points played	25	2		25	2	
Total points won	4			21	2	
Most consecutive points	1			14	1	
Match Points						
Game Points				1		
Points scored without service	2			3		
Points scored with service	2			18	2	
Biggest lead	1			17	2	
Biggest come back to win the game				1		
Service faults						
Penalties. Yellow / Red / Black Card (Score)						
Successful / Unsuccessful challenges	0/0	0/0		0/0	0/0	

1	LI Jessica	1					2																3	4		
_ '	NEHWAL Saina		1	2	3	4		5	6	7	8	9	10	11	12	13	14	15	16	17	18	19			20	21

Γ	2	LI Jessica		
ı	_	NEHWAL Saina	1	2

NOTES

Match points will only be recorded as such, and not also as game points.

LEGEND



# Badminton Women's Singles Quarterfinals



# Results

PUSARLA Venkata (IND) - TAM Brittney (CAN) 21-14, 21-17

Court: 1 Match Number: WS339

			Matchill	uilibei. Woose
CGA Code Seed	Match	Game 1	Game 2	Game 3
IND (1)	2	21	21	
CAN (7)	0	14	17	
Duration* (minutes)	35	18	16	
Longest rally (seconds)	24	24	21	
Longest rally (strokes)	24	21	24	
Average rally (seconds)	9	10	8	
Average rally (strokes)	7	8	6	
Shuttles used	9	6	3	
	Code  IND (1)  CAN (7)  Duration* (minutes)  Longest rally (seconds)  Longest rally (strokes)  Average rally (seconds)  Average rally (strokes)	Code         Seed         Match           IND         (1)         2           CAN         (7)         0           Duration* (minutes)         35           Longest rally (seconds)         24           Longest rally (strokes)         24           Average rally (seconds)         9           Average rally (strokes)         7	Code         Seed         Match         Game 1           IND         (1)         2         21           CAN         (7)         0         14           Duration* (minutes)         35         18           Longest rally (seconds)         24         24           Longest rally (strokes)         24         21           Average rally (seconds)         9         10           Average rally (strokes)         7         8	CGA Code         Seed         Match         Game 1         Game 2           IND (1)         2         21         21           CAN (7)         0         14         17           Duration* (minutes)         35         18         16           Longest rally (seconds)         24         24         21           Longest rally (strokes)         24         21         24           Average rally (seconds)         9         10         8           Average rally (strokes)         7         8         6

Umpire: PILVEN Greg(AUS)

Service Judge:SOOKDEO Shaun(TTO)

	PU	SARLA Veni	kata		TAM Brittney	/
	Game 1	Game 2	Game 3	Game 1	Game 2	Game 3
Total points played	35	38		35	38	
Total points won	21	21		14	17	
Most consecutive points	4	5		2	3	
Match Points		1				
Game Points	1					
Points scored without service	10	9		10	9	
Points scored with service	11	12		4	8	
Biggest lead	7	9		1	2	
Biggest come back to win the game	1	2				
Service faults						
Penalties. Yellow / Red / Black Card (Score)						
Successful / Unsuccessful challenges	0/1	0/0		0/1	1/0	

1	PUSARLA Venkata	1	2		3	3	T	4	5		6		7			8			9		10	11	12 1	3	14	Į.		15	16	ŀ	17 <sup>•</sup>	181	192	021		
	TAM Brittney			1		2	2			3		4		5	6		7   8	9		10				1	1	12	13		- 1	14						
															Ċ																					
2	PUSARLA Venkata			1	2	2 3	3 4	4	5 (	6		7	8	9		10 1	1	12	2 13	•	14		1	5 1	6 17	7		18	Ī		ŀ	19			[]:	20 2

NOTES

Match points will only be recorded as such, and not also as game points.

LEGEND





# Badminton Women's Singles Quarterfinals



# Results

LI Michelle (CAN) - CHEAH Soniia (MAS) 21-12, 21-19

Court: 2 Match Number: WS340

Name	CGA Code Seed	Match	Game 1	Game 2	Game 3
LI Michelle	CAN (3)	2	21	21	
CHEAH Soniia	MAS (5)	0	12	19	
	Duration* (minutes)	45	18	26	
	Longest rally (seconds)	40	32	40	
	Longest rally (strokes)	32	25	32	
	Average rally (seconds)	11	12	10	
	Average rally (strokes)	7	7	7	
	Shuttles used	17	7	10	

Umpire: SPEIGHT Gail(AUS)

Service Judge:BHATT Jiten(AUS)

		LI Michelle		(	CHEAH Sonii	а
	Game 1	Game 2	Game 3	Game 1	Game 2	Game 3
Total points played	33	40		33	40	
Total points won	21	21		12	19	
Most consecutive points	4	3		2	1	
Match Points		3				
Game Points	2					
Points scored without service	8	13		8	13	
Points scored with service	13	8		4	6	
Biggest lead	9	3		1	1	
Biggest come back to win the game	1	1				
Service faults						
Penalties. Yellow / Red / Black Card (Score)						
Successful / Unsuccessful challenges	0/0	0/0		0/0	0/0	

1	LI Michelle	1	2		3	3	Τ	Τ	4	4	5	Т	6	7	7 8	3 8	9 1	01	1	12	2	13	14	15	16	17			1	8 1	9 2	20	2	1							
	CHEAH Soniia			1		2	2 3	3 4	1			5		6					7		8						9	10 1	1			1	2								
																																									_
2	LI Michelle	Г	1	2	3		Т	74	1 (	5	6	Т	T	7   8	В	Т	9	<b>)</b>	10	0	11	Γ	12	П		13	П	1	4 1	5 1	6 1	7	1	8	1	9	2	0	Τ	72	21

NOTES

Match points will only be recorded as such, and not also as game points.

LEGEND









# Results

GADDE Ruthvika (IND) - GILMOUR Kirsty (SCO)
5-9 Retired

Court: 2 Match Number: WS341

Odulti Z				matonia	unibui. Woo-
Name	CGA Code Seed	Match	Game 1	Game 2	Game 3
GADDE Ruthvika	IND (8)	0	5		
GILMOUR Kirsty	SCO (4)	0	9		
	Duration* (minutes)	10	8		
	Longest rally (seconds)	28	28		
	Longest rally (strokes)	18	18		
	Average rally (seconds)	14	14		
	Average rally (strokes)	6	6		
	Shuttles used	2	2		

Umpire: ZUO Justin(NZL)

Service Judge: YUH-CHERNG Ting (SGP)

	G/	ADDE Ruthv	ika	GI	LMOUR Kirs	sty
	Game 1	Game 2	Game 3	Game 1	Game 2	Game 3
Total points played	14			14		
Total points won	5			9		
Most consecutive points	2			4		
Match Points						
Game Points						
Points scored without service	3			3		
Points scored with service	2			6		
Biggest lead	1			4		
Biggest come back to win the game				1		
Service faults						
Penalties. Yellow / Red / Black Card (Score)						
Successful / Unsuccessful challenges	0/0			0/0		

1	GADDE Ruthvika	1						2	3	4			5			
	GILMOUR Kirstv		1	2	3	4	5				6	7		8	9	

NOTES

Match points will only be recorded as such, and not also as game points.

LEGEND





# Badminton Women's Singles Quarterfinals



# Results

HONDERICH Rachel (CAN) - **NEHWAL Saina (IND)** 8-21, 13-21

Court: 1 Match Number: WS342

Court. 1				Water N	ullibel. WS542
Name	CGA Code Seed	Match	Game 1	Game 2	Game 3
HONDERICH Rachel	CAN (6)	0	8	13	
NEHWAL Saina	IND (2)	2	21	21	
	Duration* (minutes)	34	14	18	
	Longest rally (seconds)	42	42	32	
	Longest rally (strokes)	35	35	23	
	Average rally (seconds)	10	10	10	
	Average rally (strokes)	6	6	6	
	Shuttles used	12	6	6	

Umpire: MUKHERJEE Bikash(NZL)

Service Judge:WONG David(MAS)

	ЮН	NDERICH R	achel	N	EHWAL Sai	na
	Game 1	Game 2	Game 3	Game 1	Game 2	Game 3
Total points played	29	34		29	34	
Total points won	8	13		21	21	
Most consecutive points	1	3		4	8	
Match Points					4	
Game Points				1		
Points scored without service	7	7		7	7	
Points scored with service	1	6		14	14	
Biggest lead				13	13	
Biggest come back to win the game						
Service faults						
Penalties. Yellow / Red / Black Card (Score)						
Successful / Unsuccessful challenges	0/0	0/0		0/0	0/0	

1	HONDERICH Rachel				1		2					3		4			5						6	7			8							
'	NEHWAL Saina	1	2	3		4		5	6	7	8		9		10	1	1	1	2 1:	3 14	11:	5 16	ô		17	18		19	20	21				
2	HONDERICH Rachel		1				2			3								Т		4			5	6		7	8	9	10		11	12	13	П
4	NEHWAL Saina	1		2	3	4		5	6		7	8	9	10	11	112	2 1:	3 1	4 1	5	10	6 17	7		18					192	0			21

NOTES

Match points will only be recorded as such, and not also as game points.

LEGEND



SAT 14 APR 2018

# Badminton Women's Singles Semifinals



# Results

PUSARLA Venkata (IND) - LI Michelle (CAN) 21-18, 21-8

Court: 2 Match Number: WS343

Court. 2				Water	uiiibei. Woo4
Name	CGA Code Seed	Match	Game 1	Game 2	Game 3
PUSARLA Venkata	IND (1)	2	21	21	
LI Michelle	CAN (3)	0	18	8	
	Duration* (minutes)	39	22	14	
	Longest rally (seconds)	71	71	22	
	Longest rally (strokes)	33	33	17	
	Average rally (seconds)	9	10	8	
	Average rally (strokes)	6	7	5	
	Shuttles used	12	7	5	

Umpire: ISMAIL Nazib(BAN) Service Judge: SAIRALLY Yassan(MRI)

	PU	SARLA Veni	kata		LI Michelle	
	Game 1	Game 2	Game 3	Game 1	Game 2	Game 3
Total points played	39	29		39	29	
Total points won	21	21		18	8	
Most consecutive points	3	4		3	1	
Match Points		1				
Game Points	3					
Points scored without service	11	6		10	6	
Points scored with service	10	15		8	2	
Biggest lead	5	13		1	1	
Biggest come back to win the game	1	1				
Service faults				1		
Penalties. Yellow / Red / Black Card (Score)						
Successful / Unsuccessful challenges	0/0	0/0		0/0	0/0	

1	PUSARLA Venkata		1	2		3	4	ŀ	5 6	3 7	7	T	В	Τ	_	1	0	I		I	1	1	•	12	13	14		15	16	17			1	8 1	9	2	-		21
<u>'</u>	LI Michelle	1			2		3				4	4	5	5 6			7	7	8 9	) 1	0	1	1				12				13	14	15		1	6	1	7 18	3
2	PUSARLA Venkata		1	2	3	4	5		(	7		8 9	9	1	0 1	1		1	121	31	4 1	5	•	16	17		18	19	20	21									
-	LI Michelle	1		T			2		3			T	- 4	1	Т	5	5 6	3		Т		7	7			8													

OTES
OTES

Match points will only be recorded as such, and not also as game points.

#### LEGEND



# Badminton Women's Singles Semifinals



# Results

GILMOUR Kirsty (SCO) - **NEHWAL Saina (IND)** 14-21, 21-18, 17-21

Court: 2 Match Number: WS344

Name	CGA Code Seed	Match	Game 1	Game 2	Game 3
GILMOUR Kirsty	SCO (4)	1	14	21	17
NEHWAL Saina	IND (2)	2	21	18	21
	Duration* (minutes)	71	21	23	24
	Longest rally (seconds)	34	34	26	32
	Longest rally (strokes)	33	33	24	23
	Average rally (seconds)	10	10	10	10
	Average rally (strokes)	7	7	7	7
	Shuttles used	26	7	8	11

Umpire: PILVEN Greg(AUS) Service Judge: GUBB Trish(NZL)

	G	ILMOUR Kirs	sty	N	EHWAL Sair	na
	Game 1	Game 2	Game 3	Game 1	Game 2	Game 3
Total points played	35	39	38	35	39	38
Total points won	14	21	17	21	18	21
Most consecutive points	3	4	3	4	3	3
Match Points						3
Game Points		1		1		
Points scored without service	6	10	9	7	9	10
Points scored with service	8	11	8	14	9	11
Biggest lead	1	3		8	8	7
Biggest come back to win the game		8		1		
Service faults						
Penalties. Yellow / Red / Black Card (Score)						
Successful / Unsuccessful challenges	0/0	0/0	0/0	0/0	0/0	0/0

1	GILMOUR Kirsty						1	2	3	4		5		6	7	8	Ι				9					_	10	111	21	_	14					
	NEHWAL Saina	1	2	3	4	5					6		7			_ 1	3   9	9   1	0 11	12		13	14	15	16	17				18	В	19	202	1		
2	GILMOUR Kirsty					1			2				3		- 1	4   9	5	6	7	8	9		10			11	12	13 1	41	5	16	5	17 1	8 19	2	20 21
-	NEHWAL Saina	1	2	3	4		5	6		7	8	9		10	1		1	2				13		14	15					16	3	17		1	18	$\Box$
2	GILMOUR Kirsty			1					2		3			4	5 (	6	7				8	9		10				11	1	2 1:	3 14	15		16	17	
٦	NEHWAL Saina	1	2		3	4	5	6		7		8	9	П			1	01	112	13			14	П	15	16	17	1	8	Т	П		192	0	2	<b>1</b>

NOTES

Match points will only be recorded as such, and not also as game points.

LEGEND



SAT 14 APR 2018

# Badminton Women's Singles Bronze Medal Match



# Results

LI Michelle (CAN) - GILMOUR Kirsty (SCO) 11-21, 16-21

Court: 1 Match Number: WS345

Name	CGA Code Seed	Match	Game 1	Game 2	Game 3
LI Michelle	CAN (3)	0	11	16	
GILMOUR Kirsty	SCO (4)	2	21	21	
	Duration* (minutes)	48	18	28	
	Longest rally (seconds)	43	43	28	
	Longest rally (strokes)	36	36	24	
	Average rally (seconds)	12	11	13	
	Average rally (strokes)	7	6	8	
	Shuttles used	14	7	7	

Umpire: BRAMLEY Richard(NZL)

Service Judge:SPEIGHT Gail(AUS)

		LI Michelle		GILMOUR Kirsty					
	Game 1	Game 2	Game 3	Game 1	Game 2	Game 3			
Total points played	32	37		32	37				
Total points won	11	16		21	21				
Most consecutive points	1	3		5	4				
Match Points					1				
Game Points				1					
Points scored without service	8	9		8	9				
Points scored with service	3	7		13	12				
Biggest lead	1	4		10	5				
Biggest come back to win the game				1	4				
Service faults									
Penalties. Yellow / Red / Black Card (Score)									
Successful / Unsuccessful challenges	0/0	0/2		0/0	0/0				

1	LI Michelle		1	1 2	2			Τ	- 1	3	4		5		6	7				Γ			8	1	1	9	T		10			11										
'	GILMOUR Kirsty	1	Г			2	3	4	4			5		6			7	8	9	10	0 1	12	2	1	3		14	15		16	17		18	19	2	02	21					
2	LI Michelle	1	Γ	72	2	3	4	15	5			6		7	8					Γ	9	Γ	Ι		0	1	11	12	13		14				Γ	1	5	16	Τ	T	Τ	_

NOTES

Match points will only be recorded as such, and not also as game points.

LEGEND



SUN 15 APR 2018

# Badminton Women's Singles Gold Medal Match



# Results

PUSARLA Venkata (IND) - **NEHWAL Saina (IND)** 18-21, 21-23

Court: 1 Match Number: WS346

Name         CGA Code         Seed         Match         Game 1         Game 2         Gar           PUSARLA Venkata         IND (1)         0         18         21           NEHWAL Saina         IND (2)         2         21         23           Duration* (minutes)         58         22         34           Longest rally (seconds)         68         60         68           Longest rally (strokes)         64         27         64           Average rally (seconds)         12         12         13           Average rally (strokes)         9         8         11           Shuttles used         24         9         15	er. W3340	lullii	Water N					Court.
NEHWAL Saina         IND         (2)         2         21         23           Duration* (minutes)         58         22         34           Longest rally (seconds)         68         60         68           Longest rally (strokes)         64         27         64           Average rally (seconds)         12         12         13           Average rally (strokes)         9         8         11	Game 3		Game 2	Game 1	Match	Seed		Name
Duration* (minutes)         58         22         34           Longest rally (seconds)         68         60         68           Longest rally (strokes)         64         27         64           Average rally (seconds)         12         12         13           Average rally (strokes)         9         8         11			21	18	0	(1)	IND	PUSARLA Venkata
Longest rally (seconds)       68       60       68         Longest rally (strokes)       64       27       64         Average rally (seconds)       12       12       13         Average rally (strokes)       9       8       11			23	21	2	(2)	IND	NEHWAL Saina
Longest rally (strokes)       64       27       64         Average rally (seconds)       12       12       13         Average rally (strokes)       9       8       11			34	22	58	minutes)	Duration* (r	
Average rally (seconds)         12         12         13           Average rally (strokes)         9         8         11			68	60	68	econds)	Longest rally (s	
Average rally (strokes) 9 8 11			64	27	64	strokes)	Longest rally (	
			13	12	12	econds)	Average rally (s	
Shuttles used 24 9 15			11	8	9	strokes)	Average rally (	
			15	9	24	les used	Shutt	

Umpire: TAN AI TENG Kristil(MAS)

Service Judge:HOARE Kelly(AUS)

	PU	SARLA Venl	kata	NEHWAL Saina					
	Game 1	Game 2	Game 3	Game 1	Game 2	Game 3			
Total points played	39	44		39	44				
Total points won	18	21		21	23				
Most consecutive points	3	2		5	2				
Match Points					2				
Game Points		1		5					
Points scored without service	10	13		10	13				
Points scored with service	8	8		11	10				
Biggest lead	1	5		6	2				
Biggest come back to win the game				1	5				
Service faults									
Penalties. Yellow / Red / Black Card (Score)									
Successful / Unsuccessful challenges	0/0	0/1		0/0	0/0				

1	PUSARLA Venkata		1	2			3	4		Π	Γ	Τ	Τ	Τ	5		6	Τ	T	7	8	9	Π		10			11	T	121	3	1	4		15	16	17	18			
_ '	NEHWAL Saina	1			2	3			4	5	6	7	8	9		10	0	11	1 12	2			13	14		15	16	•	17		1	8	1	9 20	0			2	1		
										_	_	_	_		_			_	_	_			_		_				_												
	PUSARLA Venkata	1	2			3			4	5	6		7	'   8		9		110	)	11	1 12	2 13	3		14	1	15			1	6 1	7 1	8		19	9		2	0		21
2	NEHWAL Saina			1	2		3	4				5			6	5	7		8				9	10		11		12 °	13	14			1	5 10	6	17	18	19	20	021	
-	PUSARLA Venkata																																								
	NEHWAL Saina	22	23																																						

NOTES

Match points will only be recorded as such, and not also as game points.

LEGEND






# Badminton Women's Singles



#### Draw

#### As of 15 APR 2018



SUN 15 APR 2018

# Badminton Women's Singles



# **Event Results Summary**

Rank	Name	CGA Code	BWF ID
1	NEHWAL Saina	IND	52748
2	PUSARLA Venkata	IND	73173
3	GILMOUR Kirsty	SCO	48528
4	LI Michelle	CAN	84523
5	CHEAH Soniia	MAS	18143
5	HONDERICH Rachel	CAN	95664
5	TAM Brittney	CAN	97087
9	BIRCH Chloe	ENG	50715
9	CHEN Hsuan-Yu Wendy	AUS	40545
9	CHUA Hui Zhen Grace	SGP	81033
9	FOO KUNE Kate	MRI	42679
9	SHAHZAD Mahoor	PAK	51218
9	WYNTER Katherine	JAM	77611
9	YEO Jia Min	SGP	83822
17	ALLET Aurelie Marie Elisa	MRI	84390
17	AMBALANGODAGE Hasini	SRI	99312
17	ATIPAKA Grace	GHA	87188
17	BUTLER-EMMETT Michelle	RSA	51535
17	CHAN-LAM Nicki	MRI	73055
17	CLAGUE Kimberley	IOM	77258
17	DARRAGH Rachael	NIR	80889
17	de VILLIERS Elsie	RSA	64861
17	DIXON Elise	JEY	61431
17	MARRITT Cristen	IOM	62400
17	MORRIS Zoe	FLK	62363
17	NAKIYEMBA Aisha	UGA	66881
17	SIAMUPANGILA Ogar	ZAM	51665
17	WHITESIDE Andra	FIJ	13993
33	AH WAN Juliette	SEY	10597
33	AMASAH Stella Koteikai	GHA	69869
33	BAILEY Alana	JAM	76027
33	BASHIR Palwasha	PAK	75632
33	DEAN Alissa	FIJ	13538
33	GIBSON Karyn	FIJ	96372
33	le TISSIER Chloe	GGY	85171
33	MARCH Cheryl	FLK	83393
33	MIGBODZI Eyram	GHA	99823
33	NGADJUI Stella	CMR	87542
33	SCHOLTZ Johanita	RSA	75193
33	SIAMUPANGILA Everlyn	ZAM	55777
33	TEMPLE REDSHAW Emily	JEY	90863
W/O	BANGI Shamim	UGA	83532
W/O	JOSEPH Mercy	KEN	98243
RET	GADDE Ruthvika	IND	69619



SUN 15 APR 2018

# Badminton Women's Singles



# **Event Results Summary**

Rank	Name	CGA Code	BWF ID
RET	LI Jessica	IOM	58802
WDN	CAMILLE Allisen	SEY	35438

LEGEND		
RET Retired W	V/O Walkover	WDN Withdrawn





# **Badminton Women's Singles**



# **Tournament Statistics**

### As of 15 APR 2018

Statistics	Round of 64	Round of 32	Round of 16	Quarterfinals	Semifinals	Finals	Total / Average
Number of matches	32	16	8	4	2	2	64
Number of games	26	28	16	6	5	4	85
Total points scored	787	810	551	209	180	152	2689
Total duration time (hours)	4:23	4:54	4:14	1:50	1:44	1:42	18:47
Average match duration (minutes)	21	22	38	38	55	53	18
Total shuttles used	57	64	65	38	38	38	300
Average shuttles used per match	4.4	4.6	9.3	12.7	19.0	19.0	4.7
Instant Review System (IRS)	0	2	3	3	0	3	11
Penalties (Yellow Card)	0	0	0	0	0	0	0
Penalties (Red Card)	0	0	0	0	0	0	0
Penalties (Black Card)	0	0	0	0	0	0	0
Longest match (minutes)	WS306 (30)	WS327 (32)	WS335 (58)	WS340 (45)	WS344 (71)	WS346 (58)	
Shortest match (minutes)	WS314 (16)	WS316 (15)	WS338 (20)	WS341 (34)	WS343 (39)	WS345 (48)	
Longest rally (seconds)	36	42	44	42	71	68	
Longest rally (strokes)	29	31	34	35	33	64	

NOTES
This output is updated only after the end of a round. Only valid and completed matches are counted.

LEGEND WS Women's Singles







# **Entry List by Event**

As of 2 APR 2018

		f 2 APR 2018		
World Ranking as of 29 Mar 2018		CGA Code	BWF ID	Date of Birth
13	GOH V Shem TAN Wee Kiong	MAS	54805 52071	20 MAY 1989 21 MAY 1989
21	RANKIREDDY Satwik SHETTY Chirag Chandrashekhar	IND	72435 70500	13 AUG 2000 4 JUL 1997
24	ELLIS Marcus LANGRIDGE Chris	ENG	71349 51624	14 SEP 1989 2 MAY 1985
43	HO-SHUE Jason YAKURA Nyl	CAN	93791 25322	29 AUG 1998 14 FEB 1993
49	DUNN Alexander HALL Adam	SCO	67922 85159	13 SEP 1998 12 FEB 1996
53	CHAU Matthew SERASINGHE Sawan	AUS	78695 75157	9 NOV 1994 21 FEB 1994
56	CAMPBELL Martin MACHUGH Patrick	SCO	42181 75235	26 JUL 1990 29 MAR 1992
121	COKE Dennis McNEE Anthony	JAM	83055 89942	7 OCT 1993 14 AUG 1993
132	CHRISNANTA Danny Bawa HEE Yong Kai Terry	SGP	66920 99181	30 DEC 1988 6 JUL 1995
142	MIDDLETON Robin SMITH Ross	AUS	51623 15597	8 FEB 1985 11 APR 1985
174	MULENGA Chongo MULENGA Kalombo	ZAM	65857 55024	19 AUG 1998 28 DEC 2001
190	FANUS Cory THORPE Dakeil	BAR	76241 61939	13 MAR 1996 12 SEP 1989
199	DIAS Sachin GOONETHILLEKA Buwaneka	SRI	83966 68845	18 JUL 1996 8 MAY 1996
411	DONKOR Emmanuel SAM Daniel	GHA	91881 82852	13 JAN 1994 7 JAN 1994
657	GHISLAIN Kervin MALCOUZANE Steve	SEY	62026 13083	20 MAR 1992 21 JUN 1982
658	FONG Liam MOLIA Burty	FIJ	82767 11587	23 DEC 1999 25 JUN 1976
725	AYITTEY Abraham BAAH Michael Opoku	GHA	80134 64194	22 OCT 1999 22 JUL 1996
1564	LUBAH Aatish PAUL Christopher Jean	MRI	66071 42001	3 NOV 1995 27 NOV 1992
	LINDEMAN Ty YANG Brian	CAN	63683 63122	15 AUG 1997 25 NOV 2001







# **Entry List by Event**

As of 2 APR 2018

World Ranking as of 29 Mar 2018	Name	CGA Code	BWF ID	Date of Birth
	ADCOCK Chris LANE Ben	ENG	70333 76278	27 APR 1989 13 JUL 1997
	ADEOYE Tobi CLARK Douglas	FLK	68843 6621	27 NOV 1996 19 JUN 1977
	BIGNELL Matthew HUTCHINGS Alexander	JEY	99863 73581	12 NOV 1993 20 MAY 1991
	CHAN Peng Soon GOH Soon Huat	MAS	53142 92593	27 APR 1988 27 JUN 1990
	ALI Murad BHATTI Muhammad Irfan Saeed	PAK	78069 95500	7 APR 1991 18 NOV 1992
	COETZER Cameron VIJAYANATH Prakash	RSA	63623 81606	11 JUL 1995 7 NOV 1994
	BONKOWSKY Nicholas MOHAMMED Naim	ТТО	26459 50606	14 JUN 1988 19 NOV 1996
	EKIRING Edwin KASIRYE Brian	UGA	52645 73671	22 DEC 1983 3 SEP 2001

Total of entries: 27



WED 11 APR 2018

# Badminton Men's Doubles

Round of 32



# Results

# COETZER C/VIJAYANATH P (RSA) - SAM/DONKOR (GHA) 21-23, 26-24, 21-23

Court: 1				Match N	umber: MD601
Name	CGA Code Seed	Match	Game 1	Game 2	Game 3
COETZER Cameron VIJAYANATH Prakash	RSA	1	21	26	21
SAM Daniel DONKOR Emmanuel	GHA	2	23	24	23
	Duration* (minutes)	52	16	19	15
	Longest rally (seconds)	28	22	28	25
	Longest rally (strokes)	25	22	25	20
	Average rally (seconds)	10	10	10	10
	Average rally (strokes)	5	6	6	5
	Shuttles used	13	6	5	2

Umpire: HOARE Kelly(AUS)

Service Judge: ROBERTSON Kamasha(TTO)

• , ,			•		,	,
		ETZER Cam YANATH Pra		I .	SAM Daniel	
	Game 1	Game 2	Game 3	Game 1	Game 2	Game 3
Total points played	44	50	44	44	50	44
Total points won	21	26	21	23	24	23
Most consecutive points	2	2	2	2	3	2
Match Points					5	4
Game Points	3	2		1		
Points scored without service	15	15	13	15	14	14
Points scored with service	6	11	8	8	10	9
Biggest lead	2	2		3	4	4
Biggest come back to win the game		4		2		
Service faults						
Penalties. Yellow / Red / Black Card (Score)						
Successful / Unsuccessful challenges	1/0	1/2	0/0	0/0	0/0	0/0

	•																																							_			
	COETZER Cameron	Т	П		13	3			$\neg$	$\neg$	<i>F</i>	5 6	17	1		П	9			$\neg$	11	$\neg$			13	1/	115	1	Т	Т	Т	Т	$\neg$	18			Г	20	n	Т	Т	$\neg$	٦
	VIJAYANATH Prakash		1	2	$\dashv$	+	+	П	4	7	+	~	+	1	8	Н	Ť		10	寸	•		12		10	Ť	1	1	$^{+}$	1	61	17	寸			19		<del>  _ `</del>	Ť	$^{\dagger}$		21	┪
1	SAM Daniel	1	Ė	-		3	4	5		T		T	T	8	Ĭ			10		一		12						14	41		Τ.	Ť			17			T	1	9 2		Ϋ	٦
	DONKOR Emmanuel				2					6	7					9				11				13					T				16				18	3		1		7	21
	COETZER Cameron								•																																		_
1	VIJAYANATH Prakash																																										
'	SAM Daniel																																										
	DONKOR Emmanuel	22	23																																								
	COETZER Cameron	T	П		2 3	3 4				T	E	3 🗆	Т		8		П			$\neg$	10	11	12				П	Т	Т	Т	Т	7	16	17				Т	1	9/2	20	Т	٦
2	VIJAYANATH Prakash		1					П		5		Т	7	1	Ť	П		9		一	-							1;	31	41	5	T		-	П		18	3	Ť	1		12	:1
4	SAM Daniel	1					3	4	5			7	1			9	10							13	14	15	16	3		T		T			18	19				T	2	21	٦
	DONKOR Emmanuel			2							6			8					11	12											1	17						20	0				٦
	COETZER Cameron				23																																						
2	VIJAYANATH Prakash	22					425	26																																			
-	SAM Daniel				2	4																																					
	DONKOR Emmanuel		22	23																																							
	COETZER Cameron	T		1		Т		П		Т	5 T	Т	Т	Τ	7	8				П	T	10	11	12		П	Π	Т	Τ1	41	5 1	6	П				118	3		Т	Т	12	1
3	VIJAYANATH Prakash					2	3	4		T		6	:					9								13	3	Т	T	T	Ť	Ť	T	17				T	1	92	20	T	٦
3	SAM Daniel	1	2			T	T		5	6		Ť		9					11	12	13						15	10	6	T	1	T			18	19		T	Ť			21	٦
	DONKOR Emmanuel				3 4	1		П			7	7	T		П		10			一					14				Т	Т	T	7	17					20	0	T		T	٦
	COETZER Cameron											•																															_
3	VIJAYANATH Prakash																																										
"	SAM Daniel																																										
	DONKOR Emmanuel	22	23																																								

## NOTES

Match points will only be recorded as such, and not also as game points.

#### LEGEND





Round of 32

# Results

**DUNN A/HALL A (SCO)** - GHISLAIN K/MALCOUZANE S (SEY) 21-7, 21-13

Court: 1 Match Number: MD602

Court. 1				IVIALCII IV	uniber. MD002
Name	CGA Code Seed	Match	Game 1	Game 2	Game 3
DUNN Alexander HALL Adam	sco	2	21	21	
GHISLAIN Kervin MALCOUZANE Steve	SEY	0	7	13	
	Duration* (minutes)	25	11	12	
	Longest rally (seconds)	32	28	32	
	Longest rally (strokes)	27	26	27	
	Average rally (seconds)	11	11	11	
	Average rally (strokes)	6	7	6	
	Shuttles used	14	6	8	

Umpire: ZUO Justin(NZL) Service Judge: TAN AI TENG Kristil(MAS)

		JNN Alexand HALL Adam			HISLAIN Ker COUZANE S	
	Game 1	Game 2	Game 3	Game 1	Game 2	Game 3
Total points played	28	34		28	34	
Total points won	21	21		7	13	
Most consecutive points	9	3		1	1	
Match Points		2				
Game Points	1					
Points scored without service	6	11		6	11	
Points scored with service	15	10		1	2	
Biggest lead	14	8			1	
Biggest come back to win the game		1				
Service faults						
Penalties. Yellow / Red / Black Card (Score)						
Successful / Unsuccessful challenges	0/0	0/1		0/0	0/0	

	DUNN Alexander	1				3	4	5	6					8	9	10				12	13	14	15	16	17	18	19	20 2	:1
1	HALL Adam			2							7							11											
	GHISLAIN Kervin		1							3							6												
	MALCOUZANE Steve				2							4	5						7										

	DUNN Alexander		1							6				8	9	10	11					13		Т	П			1	7					21
1 2	HALL Adam				2	3	4	5				7							12					ŀ	14	15	16	Т		18	19	20		П
-	GHISLAIN Kervin	1							3				5							7	8				П		1	11					13	$\neg$
	MALCOUZANE Steve			2							4							6				T	ui	10	T				12					

# NOTES

Match points will only be recorded as such, and not also as game points.

#### LEGEND





Round of 32

# Results

# MIDDLETON R/SMITH R (AUS) - ADCOCK C/LANE B (ENG) 10-21, 18-21

Court: 1 Match Number: MD603

Name	CGA Code Seed	Match	Game 1	Game 2	Game 3
MIDDLETON Robin SMITH Ross	AUS	0	10	18	
ADCOCK Chris LANE Ben	ENG	2	21	21	
	Duration* (minutes)	34	13	20	
	Longest rally (seconds)	36	21	36	
	Longest rally (strokes)	38	24	38	
	Average rally (seconds)	6	6	6	
	Average rally (strokes)	6	6	6	
	Shuttles used	17	7	10	

Umpire: TAN AI TENG Kristil(MAS)

Service Judge:ZUO Justin(NZL)

		DDLETON ROSS		А	DCOCK Chr LANE Ben	is
	Game 1	Game 2	Game 3	Game 1	Game 2	Game 3
Total points played	31	39		31	39	
Total points won	10	18		21	21	
Most consecutive points	1	2		3	4	
Match Points					1	
Game Points				2		
Points scored without service	8	11		8	11	
Points scored with service	2	7		13	10	
Biggest lead		5		11	3	
Biggest come back to win the game					5	
Service faults					2	
Penalties. Yellow / Red / Black Card (Score)						
Successful / Unsuccessful challenges	0/0	2/0		0/0	0/0	

	MIDDLETON Robin				1										3	4							6					8	9			
1	SMITH Ross							T			2								5						7						1	0
'	ADCOCK Chris	1	2	3				T				8	9	10						13	14	15				17	18					2
	LANE Ben					4	5	6	6	7							11	12	2					16						19	20	

	MIDDLETON Robin		1	2					6	7					1	0 11					14			16							18	
2	SMITH Ross					<b></b>	5					8 !	9		Т			12	13			15				17	7					
2	ADCOCK Chris	1						4					-	6 7	7					9			12	2			15	16	17	18 19		
	LANE Ben				2	3					5						8				10 1	1			13	14					2	0 21

# NOTES

Match points will only be recorded as such, and not also as game points.

#### LEGEND





Round of 32

# Results

CHAN PS/GOH SH (MAS) - BONKOWSKY N/MOHAMMED N (TTO) 21-4, 21-6

Court: 1				Match N	umber: MD604
Name	CGA Code Seed	Match	Game 1	Game 2	Game 3
CHAN Peng Soon GOH Soon Huat	MAS	2	21	21	
BONKOWSKY Nicholas MOHAMMED Naim	ТТО	0	4	6	
	Duration* (minutes)	14	6	8	
	Longest rally (seconds)	17	12	17	
	Longest rally (strokes)	22	11	22	
	Average rally (seconds)	5	4	7	
	Average rally (strokes)	5	4	7	
	Shuttles used	3	2	1	

Umpire: SOOKDEO Shaun(TTO)

Service Judge:de ALWIS EDIRISINGHE Lakpriya(SRI)

		IAN Peng So OH Soon Hu			COWSKY Nic HAMMED N	
	Game 1	Game 2	Game 3	Game 1	Game 2	Game 3
Total points played	25	27		25	27	
Total points won	21	21		4	6	
Most consecutive points	7	8		1	2	
Match Points		2				
Game Points	2					
Points scored without service	4	5		4	5	
Points scored with service	17	16			1	
Biggest lead	17	15				
Biggest come back to win the game						
Service faults	1	1			1	
Penalties. Yellow / Red / Black Card (Score)						
Successful / Unsuccessful challenges	0/0	0/0		0/0	0/0	

_																
		CHAN Peng Soon	11							16	17	18	19	20		
	1	GOH Soon Huat			12	13	14	15						П		21
	'	BONKOWSKY Nicholas							3							
		MOHAMMED Naim		2										П	4	

	CHAN Peng Soon	1	2	3	4	5	6				9	10	11							15	16					21
2	GOH Soon Huat				Π			7	8						12	13	14					17	18	19	20	
2	BONKOWSKY Nicholas									1								3	4					П	6	įΠ
	MOHAMMED Naim				П									2								5		П		$\Box$

# NOTES

Match points will only be recorded as such, and not also as game points.

#### LEGEND





WED 11 APR 2018

# Badminton Men's Doubles



Round of 32

# **Results**

# LUBAH A/PAUL CJ (MRI) - CLARK D/ADEOYE T (FLK) Walkover

Court: 0				Match N	umber: MD605
Name	CGA Code Seed	Match	Game 1	Game 2	Game 3
LUBAH Aatish PAUL Christopher Jean	MRI				
CLARK Douglas ADEOYE Tobi	FLK				
	Duration* (minutes)				
	Longest rally (seconds)				
	Longest rally (strokes)				
	Average rally (seconds)				
	Average rally (strokes)				
	Shuttles used	•			

Umpire: Service Judge:

	_	UBAH Aatis. Christophe			LARK Dougla	
	Game 1	Game 2	Game 3	Game 1	Game 2	Game 3
Total points played						
Total points won						
Most consecutive points						
Match Points						
Game Points						
Points scored without service						
Points scored with service						
Biggest lead						
Biggest come back to win the game						
Service faults						
Penalties. Yellow / Red / Black Card (Score)						
Successful / Unsuccessful challenges						

NOTES

Match points will only be recorded as such, and not also as game points.

LEGEND





Round of 32

# **Results**

# COKE D/McNEE A (JAM) - LINDEMAN T/YANG B (CAN) 19-21, 10-21

Court: 1 Match Number: MD606

- Cuiti					<b>u</b>
Name	CGA Code Seed	Match	Game 1	Game 2	Game 3
COKE Dennis McNEE Anthony	JAM	0	19	10	
LINDEMAN Ty YANG Brian	CAN	2	21	21	
	Duration* (minutes)	27	15	12	
	Longest rally (seconds)	38	38	28	
	Longest rally (strokes)	44	44	30	
	Average rally (seconds)	9	9	9	
	Average rally (strokes)	7	7	7	
	Shuttles used	5	3	2	

Umpire: VAN-DER-MERWE Andre(RSA)

Service Judge:BHATT Jiten(AUS)

		COKE Denni	_		INDEMAN 1 YANG Brian	
	Game 1	Game 2	Game 3	Game 1	Game 2	Game 3
Total points played	40	31		40	31	
Total points won	19	10		21	21	
Most consecutive points	4	1		4	3	
Match Points					1	
Game Points				1		
Points scored without service	9	8		10	8	
Points scored with service	10	2		11	13	
Biggest lead	6			2	11	
Biggest come back to win the game				6		
Service faults				1		
Penalties. Yellow / Red / Black Card (Score)						
Successful / Unsuccessful challenges	0/0	0/0		0/0	0/0	

	COKE Dennis	1	2					Γ	4							8	9	10	11	12					14		П						18				П	Т	Т	Т	
1	McNEE Anthony					3					5	6	7									13					15	16	17							19				П	П
'	LINDEMAN Ty						3	4						6	7								9	10						12	13	14	ļ				17	18	192	20	21
	YANG Brian			1	2					5											8					11								15	16						
	-	_	-	_	_		_	_	-		-																						-	_						_	_

	COKE Dennis				1									3					5	6								9				
1 2	McNEE Anthony								2								4								7	8				10		
-	LINDEMAN Ty					4	5	6							11	12					14	15	16	17					19			
	YANG Brian	1	2	3						7	8	9	10					13									18				20	21

## NOTES

Match points will only be recorded as such, and not also as game points.

#### LEGEND





Round of 32

# **Results**

# FONG L/MOLIA B (FIJ) - CHRISNANTA D B/HEE Y K T (SGP) 8-21, 11-21

Court: 2 Match Number: MD607

Name	CGA Code Seed	Match	Game 1	Game 2	Game 3
FONG Liam MOLIA Burty	FIJ	0	8	11	
CHRISNANTA Danny Bawa HEE Yong Kai Terry	SGP	2	21	21	
	Duration* (minutes)	23	9	13	
	Longest rally (seconds)	48	28	48	
	Longest rally (strokes)	47	27	47	
	Average rally (seconds)	12	11	14	
	Average rally (strokes)	9	7	11	
	Shuttles used	5	2	3	

Umpire: GUBB Trish(NZL)

Service Judge: VAN-DER-MERWE Andre(RSA)

		FONG Liam MOLIA Burty			NANTA Danr E Yong Kai 1	
	Game 1	Game 2	Game 3	Game 1	Game 2	Game 3
Total points played	29	32		29	32	
Total points won	8	11		21	21	
Most consecutive points		2		3	8	
Match Points					2	
Game Points				1		
Points scored without service	8	7		8	7	
Points scored with service		4		13	14	
Biggest lead		2		13	10	
Biggest come back to win the game					2	
Service faults						
Penalties. Yellow / Red / Black Card (Score)						
Successful / Unsuccessful challenges	0/0	0/0		0/0	0/0	

	FONG Liam				2										-	4							6						8							
1	MOLIA Burty		1				T			3					Т				5	Т					7					П						
'	CHRISNANTA Danny Bawa			2			T				6	7	8	3 9	)					1	12	13				15	16	17	7							
	HEE Yong Kai Terry	1			T	;	3	4	5				T		T		10	11		T	T			14						1	8 1	19 2	20	21		
					_													•	•		_							•	•		_		_	_		
	FONG Liam	Г	Π	T	Τ	1	Т	3	4	5	Τ	Т	Т	Т	Т			Γ	Т	Т	Т	1				8		Г	Т	Τ	1	10	Т	Т	$\neg$	П
2	FONG Liam MOLIA Burty	1	2		ł		1	3	4	5	F		I	Ŧ	+				F	Ŧ	-	6	7			8			9	F	1	10	4	1	11	
2		1	2	1	2	: ;		3	4	5				-	1				F		1	6	7	13	14	8			9	1		10			11	21

NOTES

Match points will only be recorded as such, and not also as game points.

LEGEND



TUE 10 APR 2018





Round of 32

# **Results**

# ALI M/BHATTI MIS (PAK) - CHAU M/SERASINGHE S (AUS) 12-21, 17-21

Court: 2 Match Number: MD608

Name	CGA Code Seed	Match	Game 1	Game 2	Game 3
ALI Murad BHATTI Muhammad Irfan Saeed	PAK	0	12	17	
CHAU Matthew SERASINGHE Sawan	AUS	2	21	21	
	Duration* (minutes)	32	12	19	
	Longest rally (seconds)	19	16	19	
	Longest rally (strokes)	20	16	20	
	Average rally (seconds)	6	6	7	
	Average rally (strokes)	5	5	6	
	Shuttles used	10	2	8	

Umpire: KGABOETSILE Emmanuel(BOT)

Service Judge:BRAMLEY Richard(NZL)

	BHATTI M	ALI Murad luhammad Ir	fan Saeed	_	HAU Matthe ASINGHE S	
	Game 1	Game 2	Game 3	Game 1	Game 2	Game 3
Total points played	33	38		33	38	
Total points won	12	17		21	21	
Most consecutive points	2	3		5	4	
Match Points					1	
Game Points				2		
Points scored without service	7	11		7	11	
Points scored with service	5	6		14	10	
Biggest lead		2		10	4	
Biggest come back to win the game					2	
Service faults				1		
Penalties. Yellow / Red / Black Card (Score)						
Successful / Unsuccessful challenges	0/0	0/0		0/0	0/0	

	ALI Murad	П				Т	Т	Т	П		2	3	4					П			8	П	Τ	Т							Π.	10	11		П						
1	BHATTI Muhammad Irfan Saeed		1				Т	Т								5	6	7				Т		Т			9		T			П	П	1	12						
'	CHAU Matthew	1						Т						8	9							1:	2 1	3 1	14	15			T			П	$\exists$	20							
	SERASINGHE Sawan			2	3	4	. 5	6	3	7								Г	10	11				T				16	17	18 1	19	T	T	1		21					
	ALI Murad	1				3	4	Т	Т	Т	Т	П				6	7	П			Γ	Т	1	0					П		T.	15	Т			17		Г	Т	Т	Т
	BHATTI Muhammad Irfan Saeed			2		Т	Т	Т		Т		5	$\neg$					П	B	9		Т	Т	Т	$\neg$	11	12	13	1/1			т	$\neg$	16	$\neg$			Т	Т	Т	Т
1 2	DITAT IT Muhammad man Saced	1 1		4	1		- 1	- 1		- 1		vι	- 1			ı	l	1	10	-		- 1				1 1	12	113	ודיי			- 1		ıq	- 1						
1 2	CHAU Matthew	H		_	2	:		t		+	+	-	6	7	8			H	۲		1(	0 1	1			- 1 1	12	13	_	13 1	14	+	+		16		H	T	T	Ť	T

## NOTES

Match points will only be recorded as such, and not also as game points.

#### LEGEND





Round of 32

### Results

# DIAS S/GOONETHILLEKA B (SRI) - MULENGA K/MULENGA C (ZAM) 21-6, 21-9

Court: 2 Match Number: MD609 CGA Name Seed Match Game 1 Game 2 Game 3 Code SRI 2 21 21 **DIAS Sachin GOONETHILLEKA Buwaneka** ZAM 0 9 6 MULENGA Kalombo MULENGA Chongo Duration\* (minutes) 9 21 11 25 Longest rally (seconds) 25 17 Longest rally (strokes) 22 15 22 7 7 Average rally (seconds) 8 Average rally (strokes) 5 5 6 Shuttles used 12 6 6

Umpire: SEMUGABI Harriet(UGA) Service Judge: ZUO Justin(NZL)

		DIAS Sachir THILLEKA B	-		LENGA Kalo LENGA Cho	
	Game 1	Game 2	Game 3	Game 1	Game 2	Game 3
Total points played	27	30		27	30	
Total points won	21	21		6	9	
Most consecutive points	6	4			1	
Match Points		1				
Game Points	2					
Points scored without service	7	7		6	7	
Points scored with service	14	14			2	
Biggest lead	15	12			2	
Biggest come back to win the game		2				
Service faults	1				1	
Penalties. Yellow / Red / Black Card (Score)						
Successful / Unsuccessful challenges	0/0	0/0		0/0	0/0	

	DIAS Sachin	1	2	3	4	5	6	7								13	14	115	5			17					21
1	GOONETHILLEKA Buwaneka									8	9	10	11	12						16				18	19	20	
'	MULENGA Kalombo								1										3				5				
	MULENGA Chongo														2						4					6	

	DIAS Sachin			1	2	3	4	ΙT									10	11	12							17					202	21
2	GOONETHILLEKA Buwaneka						Г	Т			5	6	7	8	9						13	14	15	16	ò			18	19			
-	MULENGA Kalombo	1	2					Т								5									7					9		
	MULENGA Chongo						Т	3	i IZ	4										6							8					

### NOTES

Match points will only be recorded as such, and not also as game points.

#### LEGEND





Round of 32

# **Results**

# EKIRING E/KASIRYE B (UGA) - BIGNELL M/HUTCHINGS A (JEY) 21-23, 19-21

Court: 3 Match Number: MD610

Name	CGA Code Seed	Match	Game 1	Game 2	Game 3
EKIRING Edwin KASIRYE Brian	UGA	0	21	19	
BIGNELL Matthew HUTCHINGS Alexander	JEY	2	23	21	
	Duration* (minutes)	31	14	16	
	Longest rally (seconds)	29	24	29	
	Longest rally (strokes)	25	19	25	
	Average rally (seconds)	9	9	10	
	Average rally (strokes)	6	6	6	
	Shuttles used	10	4	6	

Umpire: YUH-CHERNG Ting(SGP)

Service Judge:BRAMLEY Richard(NZL)

		KIRING Edw ASIRYE Bria			SNELL Matth HINGS Alex	. •
	Game 1	Game 2	Game 3	Game 1	Game 2	Game 3
Total points played	44	40		44	40	
Total points won	21	19		23	21	
Most consecutive points	3	2		3	3	
Match Points					1	
Game Points				3		
Points scored without service	12	11		13	11	
Points scored with service	9	8		10	10	
Biggest lead	3	2		3	3	
Biggest come back to win the game				3	2	
Service faults						
Penalties. Yellow / Red / Black Card (Score)						
Successful / Unsuccessful challenges	0/0	0/0		0/0	0/0	

	EKIRING Edwin						2				4	5	6			8	3								13 1	4			Τ	17	7							20	0	
1	KASIRYE Brian	1							3	Г					7					9	1(	11	12				1	5 1	6				18	19	9					21
'	BIGNELL Matthew							5						7			9	1	0 1	1						1	3	I	Ţ		15	16	3						21	П
	HUTCHINGS Alexander		1	2	3	4				6						8								12					1	4				L	17	118	192	20		
	EKIRING Edwin																																							
1	KASIRYE Brian																																							

BIGNELL Matthew HUTCHINGS Alexander

	EKIRING Edwin				- 1	3	Т	T	Т		5	Γ							9		Τ	T	Τ	13	3 14	П	T	Т	T.	16 1	7			П	П	Т	П
1 2	KASIRYE Brian		1	2					4	F				6	7	8			П	1	01	1 1:		Т			1	15	Т	П	Т		18	19	П	П	П
-	BIGNELL Matthew				2					6	П						9	10	П				1:	2				T.	15	П	Т			П	18	19 2	0 21
	HUTCHINGS Alexander	1					3 4	4 5	5			7	8							11			Т	Т		13	14		Т	П	16	3 17	1	$\Box$	П		

### NOTES

Match points will only be recorded as such, and not also as game points.



Round of 32



# **Results**

# AYITTEY/BAAH (GHA) - CAMPBELL M/MACHUGH P (SCO) 9-21, 12-21

Court: 2 Match Number: MD611

CGA Code Seed	Match	Game 1	Game 2	Game 3
GHA	0	9	12	
sco	2	21	21	
Duration* (minutes)	25	11	13	
Longest rally (seconds)	51	51	35	
Longest rally (strokes)	55	55	43	
Average rally (seconds)	9	9	10	
Average rally (strokes)	8	8	8	
Shuttles used	5	2	3	
	Code GHA  GHA  SCO  Duration* (minutes)  Longest rally (seconds)  Longest rally (strokes)  Average rally (seconds)  Average rally (strokes)	Code         Seed         Match           GHA         0           SCO         2           Duration* (minutes)         25           Longest rally (seconds)         51           Longest rally (strokes)         55           Average rally (seconds)         9           Average rally (strokes)         8	Code         Seed         Match         Game 1           GHA         0         9           SCO         2         21           Duration* (minutes)         25         11           Longest rally (seconds)         51         51           Longest rally (strokes)         55         55           Average rally (seconds)         9         9           Average rally (strokes)         8         8	Code         Seed         Match         Game 1         Game 2           GHA         0         9         12           SCO         2         21         21           Duration* (minutes)         25         11         13           Longest rally (seconds)         51         51         35           Longest rally (strokes)         55         55         43           Average rally (seconds)         9         9         10           Average rally (strokes)         8         8         8

Umpire: BHATT Jiten(AUS)

### Service Judge: VAN-DER-MERWE Andre(RSA)

		ITTEY Abrah H Michael O			MPBELL Ma CHUGH Pat	
	Game 1	Game 2	Game 3	Game 1	Game 2	Game 3
Total points played	30	33		30	33	
Total points won	9	12		21	21	
Most consecutive points	1	4		3	4	
Match Points					1	
Game Points				1		
Points scored without service	8	6		8	6	
Points scored with service	1	6		13	15	
Biggest lead		1		12	9	
Biggest come back to win the game					1	
Service faults		1				
Penalties. Yellow / Red / Black Card (Score)						
Successful / Unsuccessful challenges	0/0	0/0		0/0	0/0	

	AYITTEY Abraham							1	2								4						7							9				
1	BAAH Michael Opoku			1										3					5	6					8									
'	CAMPBELL Martin				3	4	1 5	5		T					10	11	ı				13	14				16	17	18	19	)				
	MACHUGH Patrick	1	2			T		T		6	7	8	9		T			12	2					15							20	21		
			-	_	_	-						-	_		_	_	_	_	_	<u> </u>	_	_	-			_	_	_	_	_				
	AYITTEY Abraham	Ť	T	T	T	T	<u> </u>	† T	_	_ _			T	<u> </u>	<u> </u>	6		_	_			<u> </u>			8	_			10	11	1 12		Т	Т
2	AYITTEY Abraham BAAH Michael Opoku	Ė	l	-		1	1 2	2 ;	3	4	5			l		6			7						8		9		10	11	1 12	2	7	1
2		-	F		F	1	1 2	2 ;	3	4	5	5	6	7	8	6			7	11	12	13	14	15	Ť		9	17		) 1 ′	1 12	2	1	+

# NOTES

Match points will only be recorded as such, and not also as game points.

#### LEGEND



# **Badminton Men's Doubles**



Round of 16

# **Results**

GOH VS/TAN WK (MAS) - SAM/DONKOR (GHA) 21-5, 21-5

Court: 1	Match Number:	MD612
----------	---------------	-------

Ourt. 1				Waterin	uniber. MD01
Name	CGA Code Seed	Match	Game 1	Game 2	Game 3
GOH V Shem TAN Wee Kiong	MAS (1)	2	21	21	
SAM Daniel DONKOR Emmanuel	GHA	0	5	5	
	Duration* (minutes)	18	9	9	
	Longest rally (seconds)	31	31	31	
	Longest rally (strokes)	31	31	29	
	Average rally (seconds)	9	9	10	
	Average rally (strokes)	6	6	7	
	Shuttles used	4	1	3	

Umpire: KGABOETSILE Emmanuel(BOT)

### Service Judge:TURNER David(AUS)

		GOH V Shen AN Wee Kio		DON	SAM Daniel NKOR Emma	
	Game 1	Game 2	Game 3	Game 1	Game 2	Game 3
Total points played	26	26		26	26	
Total points won	21	21		5	5	
Most consecutive points	8	9		1		
Match Points		1				
Game Points	1					
Points scored without service	4	5		4	5	
Points scored with service	17	16		1		
Biggest lead	16	16		1	1	
Biggest come back to win the game	1	1				
Service faults		1				
Penalties. Yellow / Red / Black Card (Score)						
Successful / Unsuccessful challenges	0/0	0/0		1/0	0/0	

	GOH V Shem		1	1 2	2	3	4	5													15							
4	TAN Wee Kiong			T	П						6	7	8	9	10	11	12	13	14				16	17	18	19	20	21
'	SAM Daniel	1		T																4								
	DONKOR Emmanuel								2	3												5						
	•						-	_	_												_							
	GOH V Shem	Ť	T	Ť	7			_							11	12	13	14				16	17	18				_
2	GOH V Shem TAN Wee Kiong	ŀ	1	 	2	3	4	5	6	7	8	9	10		11	12	13	14		15	_	16	17	18		19	20	21
2			1	1 2	2	3	4	5	6	7	8	9	10	2	11	12	13	14		15	_	16	17	18		19	20	21

# NOTES

Match points will only be recorded as such, and not also as game points.



THU 12 APR 2018

# Badminton Men's Doubles Round of 16



# Results

THORPE D/FANUS C (BAR) - **DUNN A/HALL A (SCO)** 7-21, 9-21

Court: 2 Match Number: MD613

Oourt. Z				Matchill	uniber. MD01
Name	CGA Code Seed	Match	Game 1	Game 2	Game 3
THORPE Dakeil FANUS Cory	BAR	0	7	9	
DUNN Alexander HALL Adam	sco	2	21	21	
	Duration* (minutes)	21	10	10	
	Longest rally (seconds)	23	19	23	
	Longest rally (strokes)	22	18	22	
	Average rally (seconds)	8	8	9	
	Average rally (strokes)	6	6	6	
	Shuttles used	9	6	3	

Umpire: MUKHERJEE Bikash(NZL)

Service Judge:BARVE Sudip(IND)

		HORPE Dak FANUS Cory		\	JNN Alexand HALL Adam	
	Game 1	Game 2	Game 3	Game 1	Game 2	Game 3
Total points played	28	30		28	30	
Total points won	7	9		21	21	
Most consecutive points	1	2		6	6	
Match Points					1	
Game Points				1		
Points scored without service	6	5		6	5	
Points scored with service	1	4		15	16	
Biggest lead		1		14	13	
Biggest come back to win the game					1	
Service faults						
Penalties. Yellow / Red / Black Card (Score)						
Successful / Unsuccessful challenges	0/0	0/0		0/0	0/0	

	THORPE Dakeil FANUS Cory		_								2				_					4		_			7					
1	DUNN Alexander		1	2	3	4	5	6	7	8					3	12	13	14	15			5	6	17					_	
	HALL Adam	1										9	10	11							16					18	19	20	21	
	THOPPE Dakail	_	_	_	_		_	_	_	12		_	_	_	_	_	_	_		- E	6						_	_		
	THORPE Dakeil FANUS Cory	1								2							3	4		5	6						7	8	9	
2	-	1	1	2	3	4	5	6	7	2				11				4	14	5				17			1	8		20 2

# NOTES

Match points will only be recorded as such, and not also as game points.

#### LEGEND





Round of 16

### Results

### ELLIS M/LANGRIDGE C (ENG) - LINDEMAN T/YANG B (CAN) 21-11, 21-9

Court: 1 Match Number: MD614

Name	CGA Code Seed	Match	Game 1	Game 2	Game 3
ELLIS Marcus LANGRIDGE Chris	ENG (3)	2	21	21	
LINDEMAN Ty YANG Brian	CAN	0	11	9	
	Duration* (minutes)	27	13	13	
	Longest rally (seconds)	21	21	20	
	Longest rally (strokes)	24	24	21	
	Average rally (seconds)	8	8	8	
	Average rally (strokes)	7	7	7	
	Shuttles used	10	4	6	

Umpire: SOOKDEO Shaun(TTO) Service Judge: TAYLOR Susan(AUS)

	_	LLIS Marcu NGRIDGE C	-		INDEMAN T YANG Brian	
	Game 1	Game 2	Game 3	Game 1	Game 2	Game 3
Total points played	32	30		32	30	
Total points won	21	21		11	9	
Most consecutive points	3	3		2	2	
Match Points		1				
Game Points	2					
Points scored without service	8	6		8	6	
Points scored with service	13	15		3	3	
Biggest lead	12	12				
Biggest come back to win the game						
Service faults	2	1				
Penalties. Yellow / Red / Black Card (Score)						
Successful / Unsuccessful challenges	0/0	0/0		0/0	0/0	

	ELLIS Marcus						4	1 5	5 6	6 7	7	Т		9	10	)					14	15	16					Т				20	Т
4	LANGRIDGE Chris	1	2	2 3	:					Т		8					11	12	13						17	18	19	)	T				21
'	LINDEMAN Ty				Т						3					5								7				Т	T			1	1
	YANG Brian				1	2	1		T	一		1	4				1			6								18	(	9	10	$\neg$	$\neg$
	17 (140 Bilai)	- 1				~	٠ ا	- 1		- 1			17	1			1		1 1	~		- 1				ı		1 ~	1	~	. ~	- 1	
	7 THO BILLIN				٠.		1				_		17	_			_	_				_	_	_			_	Ţ		<u> </u>	. –		
	ELLIS Marcus	 T	T	<u> </u>	Τ.	1 <u>-</u>	5	 5	<u>+</u> T	<u>+</u>	+	<u> </u>	T	_	9	10	11					_	_		16	17	, ,	T	T	<u>т</u>	. <u>-</u>	<u> </u>	
	-	1	2	2 3	4	-	5	5	+		6	7	8		9	10	11		12		14	15		_ 	16	17			Ī	192		21	
2	ELLIS Marcus	1	2	2 3	3 4		5	5 2	2 3	3 4	. –	7	L		9	10	11	6	12		14	15			16	17	9		Ī			21	

NOTES

Match points will only be recorded as such, and not also as game points.

LEGEND



Round of 16



### Results

### CHRISNANTA D B/HEE Y K T (SGP) - CHAU M/SERASINGHE S (AUS) 23-21, 16-21, 21-14

Court: 1 Match Number: MD615

			Water N	uniber. MD613
CGA Code Seed	Match	Game 1	Game 2	Game 3
SGP	2	23	16	21
AUS	1	21	21	14
Duration* (minutes)	56	20	17	18
Longest rally (seconds)	25	22	22	25
Longest rally (strokes)	24	23	24	24
Average rally (seconds)	7	7	7	8
Average rally (strokes)	6	6	6	6
Shuttles used	22	10	6	6
	Code SGP  AUS  Duration* (minutes) Longest rally (seconds) Longest rally (strokes) Average rally (strokes) Average rally (strokes)	Code         Seed         Match           SGP         2           AUS         1           Duration* (minutes)         56           Longest rally (seconds)         25           Longest rally (strokes)         24           Average rally (seconds)         7           Average rally (strokes)         6	Code         Seed         Match         Game 1           SGP         2         23           AUS         1         21           Duration* (minutes)         56         20           Longest rally (seconds)         25         22           Longest rally (strokes)         24         23           Average rally (seconds)         7         7           Average rally (strokes)         6         6	CGA Code         Seed         Match         Game 1         Game 2           SGP         2         23         16           AUS         1         21         21           Duration* (minutes)         56         20         17           Longest rally (seconds)         25         22         22           Longest rally (strokes)         24         23         24           Average rally (seconds)         7         7         7           Average rally (strokes)         6         6         6

Umpire: GUBB Trish(NZL)

Service Judge: VAN-DER-MERWE Andre (RSA)

		NANTA Danr E Yong Kai 1		_	HAU Matthe	
	Game 1	Game 2	Game 3	Game 1	Game 2	Game 3
Total points played	44	37	35	44	37	35
Total points won	23	16	21	21	21	14
Most consecutive points	3	2	6	3	3	2
Match Points			2			
Game Points	2			2	1	
Points scored without service	14	10	11	13	11	10
Points scored with service	9	6	10	8	10	4
Biggest lead	3	1	7	2	5	3
Biggest come back to win the game	2		3		1	
Service faults			1		2	
Penalties. Yellow / Red / Black Card (Score)						
Successful / Unsuccessful challenges	0/0	0/0	0/0	0/0	0/0	0/0

	CHRISNANTA Danny Bawa			2				4	5	6	7					9			1	11 1	2				14	15	16						18	П				
1	HEE Yong Kai Terry	1				3								8			1	10	T				13				T		17	T	Т	T		П	1	9 20	21	П
'	CHAU Matthew				2							5	6			8	3				10	11						14	I	$\Box$		T		19	20	I		
	SERASINGHE Sawan		1				4								7				9					12 13	3				7	15	16 1	7 18	8	П				21
	CHRISNANTA Danny Bawa	22	2 23	3																																		
	HEE Yong Kai Terry																																					

1 CHRISNANTA Danny Bawa
HEE Yong Kai Terry
CHAU Matthew
SERASINGHE Sawan

	CHRISNANTA Danny Bawa		1					3	4	5								9							11	12	2						14	T			П
2	HEE Yong Kai Terry					2								6	7	8					Π		10	)					13					1	5 16	3	П
-	CHAU Matthew	1					4										8				Π			13						16	17	18		Т		20	21
	SERASINGHE Sawan			2	3						5	6	7						9	10	11	12	Ž				14	15					1	19			П

	CHRISNANTA Danny Bawa							3					5				7	8										16			18	192	20		
2	HEE Yong Kai Terry				1	2					4				6					9	10	11	12	13	14	15	П		17	7				$\neg$	21
3	CHAU Matthew	1	2	3					5	6				8					10										12					14	
	SERASINGHE Sawan						4					7				9											11			13					

### NOTES

Match points will only be recorded as such, and not also as game points.

### LEGEND



# Badminton Men's Doubles Round of 16

4



### Results

### DIAS S/GOONETHILLEKA B (SRI) - BIGNELL M/HUTCHINGS A (JEY) 21-13, 21-13

Court: 3 Match Number: MD616 CGA Name Game 2 Seed Match Game 1 Game 3 Code SRI 2 21 21 **DIAS Sachin GOONETHILLEKA Buwaneka** JEY 0 13 13 **BIGNELL Matthew HUTCHINGS** Alexander Duration\* (minutes) 10 10 22 Longest rally (seconds) 164 164 21 Longest rally (strokes) 25 20 25 7 Average rally (seconds) 9 11 Average rally (strokes) 5 5 5

9

5

Umpire: SAIRALLY Yassan(MRI)

Service Judge: UPADHYE Vrushali(IND)

Shuttles used

		DIAS Sachir THILLEKA B	-		GNELL Matth CHINGS Alex	
	Game 1	Game 2	Game 3	Game 1	Game 2	Game 3
Total points played	34	34		34	34	
Total points won	21	21		13	13	
Most consecutive points	4	4		1	2	
Match Points		2				
Game Points	1					
Points scored without service	10	9		9	9	
Points scored with service	11	12		4	4	
Biggest lead	8	8		2	2	
Biggest come back to win the game	2	2				
Service faults						
Penalties. Yellow / Red / Black Card (Score)						
Successful / Unsuccessful challenges	0/0	0/0		0/0	0/0	

	DIAS Sachin			1	1 2	2	3	4	5			Ļ	L	7		Ļ		9		L		11	12	13					15	16	17		Ļ	Ţ	Į	
1	GOONETHILLEKA Buwaneka											6				8				10							14	ш	لب				1	81	9 20	02'
l '	BIGNELL Matthew									3	4				6				8						10	11		ıl	.			13	3			
	HUTCHINGS Alexander	1	2	2									5				7				9							12	T				T	T	T	T
		_	_	_		_	_		_	_	_	_	_	_	_	_	_	-	•	•	_	_	_	_	_	-	_	$\overline{}$	_	_		_			_	
	DIAS Sachin	L	Ĺ	1	ı	İ									7			Ĺ			10	11	12	13					16				İ	İ	Ī	2
2	DIAS Sachin GOONETHILLEKA Buwaneka	L		1	1	1	2	3	4	5	6		H		7		8	9			10	11	12	13	_	14	15		16		17	18	8 1	9 2	<u></u>	2
2				1	1 3	- 1	2	3	4	5	6				7	7	8	9			10	11	12	13	_	14	15			12	17	18	8 1	92	0	2

### NOTES

Match points will only be recorded as such, and not also as game points.

### LEGEND



THU 12 APR 2018

### **Badminton Men's Doubles**



Round of 16

### Results



### CAMPBELL M/MACHUGH P (SCO) - HO-SHUE J/YAKURA N (CAN) 11-21, 17-21

Court: 2 Match Number: MD617

Name	CGA Code Seed	Match	Game 1	Game 2	Game 3
CAMPBELL Martin MACHUGH Patrick	SCO	0	11	17	
HO-SHUE Jason YAKURA Nyl	CAN (4)	2	21	21	
	Duration* (minutes)	35	16	18	
	Longest rally (seconds)	47	47	25	
	Longest rally (strokes)	53	53	33	
	Average rally (seconds)	10	10	10	
	Average rally (strokes)	9	9	9	
	Shuttles used	14	6	8	

Umpire: MUKHERJEE Bikash(NZL)

Service Judge:BARVE Sudip(IND)

		MPBELL Ma			D-SHUE Jas YAKURA Ny	
	Game 1	Game 2	Game 3	Game 1	Game 2	Game 3
Total points played	32	38		32	38	
Total points won	11	17		21	21	
Most consecutive points	1	4		4	4	
Match Points					1	
Game Points				1		
Points scored without service	8	8		8	8	
Points scored with service	3	9		13	13	
Biggest lead	1	4		10	4	
Biggest come back to win the game				1	4	
Service faults						
Penalties. Yellow / Red / Black Card (Score)		Y(12-17)				
Successful / Unsuccessful challenges	0/0	0/0		0/0	0/0	

		CAMPBELL Martin		1	2										4					6	7						9	10						
١,	ı	MACHUGH Patrick									3							5							8						11			٦
'		HO-SHUE Jason	1									7	8	9					12							16						19	202	1
		YAKURA Nyi				2	3	4	5	6						10	11					13	14	15					17	18				٦

	CAMPBELL Martin		1	2	3	4	5					7						9								12	13	14	15	16								1
2	MACHUGH Patrick									6				8						10														17	1			
	HO-SHUE Jason	1									4				6	7	8				10	11	12	13	14										19	20	21	
	YAKURA Nyi							2	3				5						9												15	16	17 1	8		П	П	1

**NOTES** 

Match points will only be recorded as such, and not also as game points.

Includes breaks during and between games MD Men's Doubles Yellow Card

Yellow Card added.



THU 12 APR 2018

# Badminton Men's Doubles Round of 16



### Results

### ADCOCK C/LANE B (ENG) - CHAN PS/GOH SH (MAS) 21-12, 13-21, 17-21

Court: 1 Match Number: MD618

Name	CGA Code Seed	Match	Game 1	Game 2	Game 3
ADCOCK Chris LANE Ben	ENG	1	21	13	17
CHAN Peng Soon GOH Soon Huat	MAS	2	12	21	21
	Duration* (minutes)	55	13	16	23
	Longest rally (seconds)	93	40	32	93
	Longest rally (strokes)	105	40	34	105
	Average rally (seconds)	9	9	9	10
	Average rally (strokes)	8	8	8	9
	Shuttles used	28	5	10	13

Umpire: HOARE Kelly(AUS)

Service Judge: BRAMLEY Richard(NZL)

	А	DCOCK Chr LANE Ben	is		AN Peng So OH Soon Hu	
	Game 1	Game 2	Game 3	Game 1	Game 2	Game 3
Total points played	33	34	38	33	34	38
Total points won	21	13	17	12	21	21
Most consecutive points	2	2	2	1	3	2
Match Points						1
Game Points	2				3	
Points scored without service	11	9	14	11	9	14
Points scored with service	10	4	3	1	11	7
Biggest lead	9		3		9	4
Biggest come back to win the game						3
Service faults						
Penalties. Yellow / Red / Black Card (Score)						
Successful / Unsuccessful challenges	0/0	0/1	0/0	0/0	0/0	0/0

ADCOCK Chris	1	2	2					6	7		Т	9	10			12	13	14			1	6 1	17			1	192	0		
LANE Ben				3	4	5				8				1	1					15					18			T	21	
CHAN Peng Soon							2				4				6						8					11				
GOH Soon Huat			1						3	3				5					7				9	10				12	2	
-	•									•	•			-	•			•											•	
ADCOCK Chris				1						3	4					6								10			Т	12	13	
2 LANE Ben								2			T		5		Т		Г	7	8	9		T				1	11	T		
CHAN Peng Soon					4	5	6				Т	9			Т		13	3	П						18	19	$\top$	Т		21
GOH Soon Huat	1	2	2 3					,	7 8	3				101	1 12	2					14 1	5 1	61	7			2	0		
•	•													•																
ADCOCK Chris					4				6					9						11					13		Т	15	5	
LANE Ben	1	2	2 3		П		5	T	T	T	T	7	8	T	Т	T	T	10			1	2				1	14	T		16
CHAN Peng Soon				1				3		T	T			7	T				11			1	13 14	4 15			1	7		
GOH Soon Huat		+		T		2			- 2	1 5	6	t	H	_	Q	9	10	1		- 1	12	+				16	$\pm$	$\top$	18	

### NOTES

Match points will only be recorded as such, and not also as game points.

### LEGEND



THU 12 APR 2018





### Results

### LUBAH A/PAUL CJ (MRI) - RANKIREDDY S/SHETTY CC (IND) 8-21, 12-21

Court: 2 Match Number: MD619

Court. 2					Water N	uniber. MD618
Name	CGA Code	Seed	Match	Game 1	Game 2	Game 3
LUBAH Aatish PAUL Christopher Jean	MRI		0	8	12	
RANKIREDDY Satwik SHETTY Chirag Chandrashekhar	IND	(2)	2	21	21	
	Duration* (m	inutes)	25	11	13	
	Longest rally (se	econds)	40	26	40	
	Longest rally (s	trokes)	42	26	42	
	Average rally (se	econds)	8	8	9	
	Average rally (s	trokes)	7	7	7	
	Shuttle	es used	7	5	2	

Umpire: WONG David(MAS)

Service Judge:TAN AI TENG Kristil(MAS)

		_UBAH Aatis _ Christopher			KIREDDY Sa hirag Chand	
	Game 1	Game 2	Game 3	Game 1	Game 2	Game 3
Total points played	29	33		29	33	
Total points won	8	12		21	21	
Most consecutive points	1	1		4	6	
Match Points					1	
Game Points				1		
Points scored without service	6	11		7	11	
Points scored with service	2	1		14	10	
Biggest lead	1	2		13	9	
Biggest come back to win the game				1	2	
Service faults						
Penalties. Yellow / Red / Black Card (Score)						
Successful / Unsuccessful challenges	0/0	0/0		0/0	0/0	

	LUBAH Aatish	1								3									5	6						8						
1	PAUL Christopher Jean							2					4									7				П	П		П	7		
'	RANKIREDDY Satwik	Г							6			$\neg$		9	10	11	12	13					15	16	17	Т	Т	П	T	٦		
	SHETTY Chirag Chandrashekhar		1	2	3	4	5				7	8									14					7	18	192	202	1		
																														_		
	LUBAH Aatish	1	2				4				6				8										10						12	
2	PAUL Christopher Jean				3				5				7										9			П	П	11	Т	Т	Т	

	LUDAH Adiisii	1.1	4	1			4			1	О	ll		ll	Ø		- 1								10		1		. 1	- 12	14		
2	PAUL Christopher Jean				3				5			П	7										9				11	1		Т	Т	Т	٦
l	RANKIREDDY Satwik			1				3				5				7	8	9	10	11	12	13				15 16	i				7	20 2	21
	SHETTY Chirag Chandrashekhar					2				4				6										14			Г	17	18	19	П		

### NOTES

Match points will only be recorded as such, and not also as game points.

### LEGEND



# Badminton Men's Doubles Quarterfinals



### Results

**GOH VS/TAN WK (MAS)** - DUNN A/HALL A (SCO) **21-9, 21-17** 

Court: 2 Match Number: MD620

Name	CGA Code Seed	Match	Game 1	Game 2	Game 3
GOH V Shem TAN Wee Kiong	MAS (1)	2	21	21	
DUNN Alexander HALL Adam	sco	0	9	17	
	Duration* (minutes)	28	11	15	
	Longest rally (seconds)	29	23	29	
	Longest rally (strokes)	33	24	33	
	Average rally (seconds)	8	9	8	
	Average rally (strokes)	6	7	6	
	Shuttles used	15	6	9	

Umpire: YUH-CHERNG Ting(SGP)

Service Judge:ZUO Justin(NZL)

		GOH V Shen AN Wee Kio		DI	JNN Alexand HALL Adam	
	Game 1	Game 2	Game 3	Game 1	Game 2	Game 3
Total points played	30	38		30	38	
Total points won	21	21		9	17	
Most consecutive points	4	6		1	3	
Match Points		1				
Game Points	2					
Points scored without service	7	8		7	8	
Points scored with service	14	13		2	9	
Biggest lead	12	10				
Biggest come back to win the game						
Service faults						
Penalties. Yellow / Red / Black Card (Score)						
Successful / Unsuccessful challenges	0/0	0/0		0/0	0/0	

	GOH V Shem					4	5	6	7									13						16	17	18 19	9		21
1	TAN Wee Kiong	1	2	3				П		Г		8	9	10	1	1 12	2			14	15			П	П		Т	20	$\Box$
1	DUNN Alexander									2	3								5						П		8	,	T
	HALL Adam				1			Π									4					6	7		П		Т	(	9

	GOH V Shem										8									1	4				1	6						19			
-	TAN Wee Kiong	1	2	3	4	5	6	7					9	10	11	12	13					15					17	18						20	21
1	DUNN Alexander											3									7	7				11	1						16 1	7	
	HALL Adam								1	2		П						4	5	6			8	9	10				12	1314	4 15	5			

### NOTES

Match points will only be recorded as such, and not also as game points.

### LEGEND



# Badminton Men's Doubles Quarterfinals



### Results

### ELLIS M/LANGRIDGE C (ENG) - CHRISNANTA D B/HEE Y K T (SGP) 21-18, 21-17

Court: 1				Match N	umber: MD621
Name	CGA Code Seed	Match	Game 1	Game 2	Game 3
ELLIS Marcus LANGRIDGE Chris	ENG (3)	2	21	21	
CHRISNANTA Danny Bawa HEE Yong Kai Terry	SGP	0	18	17	
	Duration* (minutes)	51	23	25	
	Longest rally (seconds)	45	45	37	
	Longest rally (strokes)	46	46	34	
	Average rally (seconds)	11	12	10	
	Average rally (strokes)	8	9	8	
	Shuttles used	17	9	8	

Umpire: BRAMLEY Richard(NZL)

### Service Judge: VAN-DER-MERWE Andre(RSA)

	_	LLIS Marcu NGRIDGE C			NANTA Danr E Yong Kai T	
	Game 1	Game 2	Game 3	Game 1	Game 2	Game 3
Total points played	39	38		39	38	
Total points won	21	21		18	17	
Most consecutive points	6	3		2	2	
Match Points		1				
Game Points	1					
Points scored without service	11	10		10	10	
Points scored with service	10	11		8	7	
Biggest lead	3	4		4	3	
Biggest come back to win the game	4	3				
Service faults						
Penalties. Yellow / Red / Black Card (Score)						
Successful / Unsuccessful challenges	1/0	0/0		0/0	0/1	

	ELLIS Marcus					2					4			6									14					1	8 19			
1	LANGRIDGE Chris	1					3					5			T	7	3 9	10	11	12 13					1	5 16	17	T			20	21
'	CHRISNANTA Danny Bawa		1	2	3			5	6	7			9								11 1	2 13					·	16				٦
	HEE Yong Kai Terry					4					8	3			10									14 1	5					171	18	٦
																	•			•												_

	ELLIS Marcus				2				Т			6	i 🗀	Т						1	1			П		1	6				1	8		
1 2	LANGRIDGE Chris	1		П		П	3	4 5	5					Т		7	8	9	10			1	2 13	3 14	115			17				1	9 20	21
-	CHRISNANTA Danny Bawa					3							7	8	9						1	1					13	3				17		
	HEE Yong Kai Terry		1	2		T			4	1 5	าได้									10						12			14	151	16			

### NOTES

Match points will only be recorded as such, and not also as game points.

### LEGEND





# Badminton Men's Doubles Quarterfinals



### Results

### DIAS S/GOONETHILLEKA B (SRI) - HO-SHUE J/YAKURA N (CAN) 19-21, 22-20, 21-17

Court: 2 Match Number: MD622

Name	CGA Code Seed	Match	Game 1	Game 2	Game 3
DIAS Sachin GOONETHILLEKA Buwaneka	SRI	2	19	22	21
HO-SHUE Jason YAKURA Nyl	CAN (4)	1	21	20	17
	Duration* (minutes)	51	16	18	15
	Longest rally (seconds)	37	30	37	21
	Longest rally (strokes)	44	32	44	26
	Average rally (seconds)	8	9	8	8
	Average rally (strokes)	7	8	7	7
	Shuttles used	27	9	10	8

Umpire: HOARE Kelly(AUS)

Service Judge:MARTIN Kelvin(BAR)

		DIAS Sachir ΓHILLEKA B	=	1	O-SHUE Jas YAKURA Ny	
	Game 1	Game 2	Game 3	Game 1	Game 2	Game 3
Total points played	40	42	38	40	42	38
Total points won	19	22	21	21	20	17
Most consecutive points	4	2	3	3	2	2
Match Points			3			
Game Points		2		1		
Points scored without service	11	15	12	12	14	12
Points scored with service	8	7	9	9	6	5
Biggest lead	1	2	5	5	3	1
Biggest come back to win the game		3	1	1		
Service faults						
Penalties. Yellow / Red / Black Card (Score)						
Successful / Unsuccessful challenges	0/0	0/0	0/0	0/0	0/0	0/0

	DIAS Sachin			2					4	5							8							11						1:	3		Т	1!	5 16	3 17	18	19	
1	GOONETHILLEKA Buwaneka	1				3							6	7						9	10							1	2			14	4	I	Т				
	HO-SHUE Jason		1				3	4							7	8						11	12						1	7			19	Э	Т				
	YAKURA Nyi				2						5	6						9	10						13	14	15 °	16			18	3						2	0 21

	DIAS Sachin	1			3			7	5					8			10	11		П	П		13	14			П		16	17	Г		21 2	22
1 2	GOONETHILLEKA Buwaneka		2	!			4				6	7			9						12						15				18	19 20		
-	HO-SHUE Jason			2			4	1					7			9						13 14	1					17 18	3			20		
	YAKURA Nyl		1			3			5	6				8				1	011	12					15	16				19	•			٦

	DIAS Sachin		1	2				4	5	6	7	Т	Т	Т	Т	9	10						121	3	Т		Τ		1	6 17				2	20	Т		
۰	GOONETHILLEKA Buwaneka					3				П		Т		8	3	Τ			11						1	4 1	5					18	19			Т	21	
١	HO-SHUE Jason	1					3								6					8	9	10						12 1	3					15		T	П	
	YAKURA Nyl				2							4	5	٠I	Т			7						1	1		T				14				10	6 17	7	

### NOTES

Match points will only be recorded as such, and not also as game points.

### LEGEND



### **Badminton Men's Doubles** Quarterfinals



### Results

### CHAN PS/GOH SH (MAS) - RANKIREDDY S/SHETTY CC (IND) 14-21, 21-15, 9-21

Court: 2 Match Number: MD623

Ourt. 2				Water	uniber. MD020
Name	CGA Code Seed	Match	Game 1	Game 2	Game 3
CHAN Peng Soon GOH Soon Huat	MAS	1	14	21	9
RANKIREDDY Satwik SHETTY Chirag Chandrashekhar	IND (2)	2	21	15	21
	Duration* (minutes)	53	15	19	17
	Longest rally (seconds)	39	25	27	39
	Longest rally (strokes)	41	22	29	41
	Average rally (seconds)	10	9	11	11
	Average rally (strokes)	8	7	9	8
	Shuttles used	15	4	5	6

Umpire: ROBERTSON Kamasha(TTO)

Service Judge: MUKHERJEE Bikash (NZL)

		IAN Peng So OH Soon Hu			KIREDDY Sa hirag Chand	
	Game 1	Game 2	Game 3	Game 1	Game 2	Game 3
Total points played	35	36	30	35	36	30
Total points won	14	21	9	21	15	21
Most consecutive points	3	5	1	4	2	4
Match Points						1
Game Points		1		3		
Points scored without service	8	11	7	9	10	8
Points scored with service	6	10	2	12	5	13
Biggest lead		7		9	1	12
Biggest come back to win the game		1				
Service faults						
Penalties. Yellow / Red / Black Card (Score)						
Successful / Unsuccessful challenges	0/0	0/0	0/0	0/0	0/0	0/0

	CHAN Peng Soon		Т		Τ		1								4		Т	6	1	Τ		Τ				9	10	11	12		П				
1	GOH Soon Huat				Т					2	3						5				7	8	3										13	14	
1	RANKIREDDY Satwik				$\top$			6	7			$\neg$		T	1	11	$\top$		1:	3 1	4	T		T	T				П	18	19	20		T	
	SHETTY Chirag Chandrashekhar	1	2	2 3	3 4	4 5			一			8	9	10			1	2		T		T	1:	5 16	3 17	7			П			T		1	21
	CHAN Peng Soon	$\neg$	Т	2	2		Т	4	$\neg$		П		6	7	Т	Т	Т	Т	Т	Т	1:	2	Т	Т	Τ	14	15	16	17	18	19	Т		Т	П
	CHAN Peng Soon GOH Soon Huat	1	F	2	2	3		4		5	_		6	7		1	3 9	9 1	0 1	1	1:	2		1:	3	14	15	16	17	18	19			<b>-</b>	20
2		1	1	2	2	3	3	4		5	5		6	7		8	3 9	9 1	0 1	1		2		1;	3 12		15	16	17	18	19			- 2	20
2	GOH Soon Huat RANKIREDDY Satwik	1	1	2		Ť	3	4	1	5	5		6		7		3 9	9 1	0 1	—		ļ	0.1				15	16	17	18			1/1		
2	GOH Soon Huat	1	1	2	2	Ť	3	4	4	5	5		6		7	8	3 9	9 1	0 1	—		ļ	01				15	16	17	18		13	14		20
2	GOH Soon Huat RANKIREDDY Satwik	1	1	1		Ť	3	4	4	5					7		3 9	9 1		9		ļ	01					16	17	18			14		20

1		CHAN FELIG SOOL	í					ı	1		1		J	4	ı					U	/			1				Э			1 1	
	2	GOH Soon Huat									2					5							8							П	П	П
'	3	RANKIREDDY Satwik				3	4	5	6	7					9							13							18	19	20	21
		SHETTY Chirag Chandrashekhar	1	2								8					10	11	12					14	15	16	17					

### NOTES

Match points will only be recorded as such, and not also as game points.



**Men's Doubles** 



**Semifinals** 

**Badminton** 

### Results

### GOH VS/TAN WK (MAS) - ELLIS M/LANGRIDGE C (ENG) 21-15, 16-21, 15-21

Court: 1 Match Number: MD624

			maton	Idiliber. MD02-
CGA Code Seed	Match	Game 1	Game 2	Game 3
MAS (1)	1	21	16	15
ENG (3)	2	15	21	21
Duration* (minutes	69	19	23	24
Longest rally (seconds	42	32	42	25
Longest rally (strokes	42	34	42	27
Average rally (seconds	8	8	9	8
Average rally (strokes	6	5	7	6
Shuttles used	32	8	11	13
	Code MAS (1)  ENG (3)  Duration* (minutes Longest rally (seconds Longest rally (strokes Average rally (strokes Average rally (strokes Average rally (strokes Average rally (strokes Masses Average rally (strokes Masses Average rally (strokes Masses Average rally (strokes Masse	Code Seed Match  MAS (1) 1  ENG (3) 2  Duration* (minutes) 69  Longest rally (seconds) 42  Longest rally (strokes) 42  Average rally (seconds) 8  Average rally (strokes) 6	Code         Seed         Match         Game 1           MAS         (1)         1         21           ENG         (3)         2         15           Duration* (minutes)         69         19           Longest rally (seconds)         42         32           Longest rally (strokes)         42         34           Average rally (seconds)         8         8           Average rally (strokes)         6         5	CGA Code         Seed         Match         Game 1         Game 2           MAS         (1)         1         21         16           ENG         (3)         2         15         21           Duration* (minutes)         69         19         23           Longest rally (seconds)         42         32         42           Longest rally (strokes)         42         34         42           Average rally (seconds)         8         8         9           Average rally (strokes)         6         5         7

Umpire: SAIRALLY Yassan(MRI) Service Judge:ISMAIL Nazib(BAN)

		GOH V Shen AN Wee Kior		_	LLIS Marcu NGRIDGE C	-
	Game 1	Game 2	Game 3	Game 1	Game 2	Game 3
Total points played	36	37	36	36	37	36
Total points won	21	16	15	15	21	21
Most consecutive points	4	2	2	1	4	2
Match Points						2
Game Points	2				1	
Points scored without service	10	10	11	10	11	11
Points scored with service	11	6	4	5	10	10
Biggest lead	6	3	2	2	5	7
Biggest come back to win the game	2				3	2
Service faults			1	1		
Penalties. Yellow / Red / Black Card (Score)						
Successful / Unsuccessful challenges	0/0	0/0	0/1	0/0	0/0	0/0

	GOH V Shem			1	2 3	4	5	1	Т				7	8						12						15			П	П	1	181	192	20		
4	TAN Wee Kiong					T	Т		T	6						9	10	11				13	14			$\neg$			16	17	T	T	T	Т	2	21
,	ELLIS Marcus						Т	3	4	ļ I					7						9						12	13	П	П				1	15	٦
	LANGRIDGE Chris	1	2				Т		Τ		5	6							8					10	11				П	П	14			Т		٦
	•					•	•				•		•							•		•														_
	GOH V Shem		1	2			Т		5	6	7					9								11	12				14	15	Т	Т	П	Т	Т	Т
2	TAN Wee Kiong					3	4		T					8				10									13		П	П	1	16	П	Т	Т	
2	ELLIS Marcus			- 2	2 3		Т		Τ			5	6				8									14			П	П	16			Т		
	LANGRIDGE Chris	1					Т	4	T						7				9	10	11	12	13					15	П	П		-	17 1	181	92	20 21
	GOH V Shem		1	2 :	3	Т	Т		Т	5	Г							7					9	П			11		П	П	Т	Т	Т	$\Box$ 1	15	٦
3	TAN Wee Kiong					4			Τ					6							8				10				П	12	131	14	П	Т	Т	٦
3	ELLIS Marcus				2	: [	Т		Τ		6	7	8						12	13				15		$\neg$		17	18	П	T	T	T	T	2	21
	LANGRIDGE Chris	1					3	4	5	5					9	10	11					14				16			П	П	T	7	192	20	T	7

### NOTES

Match points will only be recorded as such, and not also as game points.



SAT 14 APR 2018

### **Badminton Men's Doubles Semifinals**

6

7



### Results

### DIAS S/GOONETHILLEKA B (SRI) - RANKIREDDY S/SHETTY CC (IND) 18-21, 10-21

Court: 2 Match Number: MD625 CGA Game 2 Name Seed Match Game 1 Game 3 Code SRI 0 18 10 DIAS Sachin GOONETHILLEKA Buwaneka IND (2) 2 21 21 **RANKIREDDY Satwik** SHETTY Chirag Chandrashekhar Duration\* (minutes) 31 16 14 Longest rally (seconds) 26 26 26 Longest rally (strokes) 26 25 26 Average rally (seconds) 8 8 8

5

14

5

7

Shuttles used Umpire: HOARE Kelly(AUS) Service Judge:PILVEN Greg(AUS)

Average rally (strokes)

	GOONE	DIAS Sachir THILLEKA B	-		KIREDDY Sa hirag Chand	
	Game 1	Game 2	Game 3	Game 1	Game 2	Game 3
Total points played	39	31		39	31	
Total points won	18	10		21	21	
Most consecutive points	3	2		2	6	
Match Points					1	
Game Points				1		
Points scored without service	9	6		10	6	
Points scored with service	9	4		11	15	
Biggest lead	3	1		3	11	
Biggest come back to win the game				3	1	
Service faults	1					
Penalties. Yellow / Red / Black Card (Score)						
Successful / Unsuccessful challenges	0/0	0/0		0/0	0/0	

18				П	Г	16	15				П		12	П	Т	Γ		10	1	9	8	7 8	7		П	Т	Т	П		_	П	5	1 5	74	3		П	П	Т																				Т	Т	Γ						T	Т	Τ	Γ					П	Т	Τ	Γ	Г	Γ	Г											П	П	П		П	П	T	T	Γ	Г		Т	[3	3	3	2	4	Ţ	5	Τ		Г		Г		Т		Τ		Т		Π	Г	Т	7	I
			17			T			14	13	П		П		1	1		T	T			T			T	T	T	6			T		Т	Τ				2	2	1				1	-													Ī	Г	r	1	1	1	1	1	1	T	T	1	2	2	2	2	2	2	:	T	T	Γ	Г															٦	Ī	Ī	T	T	T			Ī	Ī		T			T		T		T				T	6	·T		1		T		T		T
19 20 2			П	115	14					4	12	11	П			Π	9					T					Т		5	4	3			Τ					T						Т														Т	Γ						٦	T	Τ	Τ							T	T	Γ		Г															٦	T	T		T	Τ			1			T			Τ		1	3	4	4		5	Τ		Т		T		٦		T		T
8	17 18	16					3	13					П	10	1									8	7	6 :	6									2	1					Ī			Г													Ī	Γ	Γ							T	Τ	Τ							T	1	•	1	1	1	1	1	1	1	1	1	1	1	1	1	1	1	1	ı	ı	ı	Π	T	1	2	2	2			T			Τ		T		Γ				Τ		1	6	;	7	7	8	3		T
<u> </u>			ш	_	_	_	1		ш	_	_	_	_	. 9	_	_				_	_	_	_		-			_	_	_	_	_		_	_	-	-1	_	_	_					_													_1		_	L		_	_	_	_	_	+	_	_	_			-	_	_	+	_	Г.	L.		·	·	•	•	÷	÷	÷	÷	÷	•	•	•	•		-	-	'	_	Ľ	-	-	- 1	_		_	_	_	_		_		_		L	_	_	_	Т,	Ŭ	_	<u>.</u>	_		_		_

	DIAS Sacrim	1								- 1 4	4		- 1											/				1 1			. !		
2	GOONETHILLEKA Buwaneka						2	2 3	3	Τ		T	T		5	6										8	9	10				П	
~	RANKIREDDY Satwik		1	2	3	4		Τ		Τ	Э	3 7	7	8											16								
	SHETTY Chirag Chandrashekhar							Τ	5	; T							9	10	11	12	13	14	15					П	17	18	19	202	21

### NOTES

Match points will only be recorded as such, and not also as game points.



SAT 14 APR 2018

# Badminton Men's Doubles Bronze Medal Match



### Results

### GOH VS/TAN WK (MAS) - DIAS S/GOONETHILLEKA B (SRI) 21-8, 21-13

Court: 1 Match Number: MD626

			Water N	uniber. MD020
CGA Code Seed	Match	Game 1	Game 2	Game 3
MAS (1)	2	21	21	
SRI	0	8	13	
Duration* (minutes)	25	10	13	
Longest rally (seconds)	26	26	24	
Longest rally (strokes)	28	28	26	
Average rally (seconds)	9	9	10	
Average rally (strokes)	6	6	7	
Shuttles used	17	8	9	
	Code MAS (1)  SRI  Duration* (minutes)  Longest rally (seconds)  Longest rally (strokes)  Average rally (strokes)	Code         Seed         Match           MAS         (1)         2           SRI         0           Duration* (minutes)         25           Longest rally (seconds)         26           Longest rally (strokes)         28           Average rally (seconds)         9           Average rally (strokes)         6	Code         Seed         Match         Game 1           MAS         (1)         2         21           SRI         0         8           Duration* (minutes)         25         10           Longest rally (seconds)         26         26           Longest rally (strokes)         28         28           Average rally (seconds)         9         9           Average rally (strokes)         6         6	CGA Code         Seed         Match         Game 1         Game 2           MAS         (1)         2         21         21           SRI         0         8         13           Duration* (minutes)         25         10         13           Longest rally (seconds)         26         26         24           Longest rally (strokes)         28         28         26           Average rally (seconds)         9         9         10           Average rally (strokes)         6         6         7

Umpire: UPADHYE Vrushali(IND)

Service Judge:BHATT Jiten(AUS)

		GOH V Shen AN Wee Kio			DIAS Sachir THILLEKA B	-
	Game 1	Game 2	Game 3	Game 1	Game 2	Game 3
Total points played	29	34		29	34	
Total points won	21	21		8	13	
Most consecutive points	6	3		1	2	
Match Points		1				
Game Points	1					
Points scored without service	6	9		6	9	
Points scored with service	15	12		2	4	
Biggest lead	13	8			3	
Biggest come back to win the game		3				
Service faults						
Penalties. Yellow / Red / Black Card (Score)						
Successful / Unsuccessful challenges	0/0	0/0		0/0	0/0	

	GOH V Shem		Ι	2	3					Π		Γ		Γ		11	12							16	17					
1	TAN Wee Kiong	1					4	5	6	7	8	9	10							13	14	15		П			18	19	20	21
'	DIAS Sachin		1											3	4								7	П						
	GOONETHILLEKA Buwaneka		П			2	Г	П										5	6							8				П

	GOH V Shem		1			Т	Т	Т				6	7						11	121	3	Τ		Т	Т	10	6				Т	20	21
1 2	TAN Wee Kiong						2 ;	3	4	5					8	9	10					T	1	4 1	5		Т	17	181	19	Т	Т	П
-	DIAS Sachin	1									5							7							1	0					213		
	GOONETHILLEKA Buwaneka			2	3 .	4 T	Т							6							- 8	3 !	9		T		111	1			Т	Т	П

### NOTES

Match points will only be recorded as such, and not also as game points.

### LEGEND



# Badminton Men's Doubles Gold Medal Match



### Results

### ELLIS M/LANGRIDGE C (ENG) - RANKIREDDY S/SHETTY CC (IND) 21-13, 21-16

Court: 1 Match Number: MD627

Name	CGA Code S	eed	Match	Game 1	Game 2	Game 3
ELLIS Marcus LANGRIDGE Chris	ENG	(3)	2	21	21	
RANKIREDDY Satwik SHETTY Chirag Chandrashekhar	IND (	(2)	0	13	16	
	Duration* (min	utes)	41	16	23	
	Longest rally (seco	nds)	28	16	28	
	Longest rally (stro	kes)	38	17	38	
	Average rally (seco	nds)	8	7	9	
	Average rally (stro	kes)	7	6	8	
	Shuttles	used	12	5	7	

Umpire: BHATT Jiten(AUS)

### Service Judge:BRAMLEY Richard(NZL)

	_	ELLIS Marcu NGRIDGE C	-		KIREDDY S Chirag Chand	
	Game 1	Game 2	Game 3	Game 1	Game 2	Game 3
Total points played	34	37		34	37	
Total points won	21	21		13	16	
Most consecutive points	3	2			3	
Match Points		1				
Game Points	2					
Points scored without service	13	11		13	11	
Points scored with service	8	10			5	
Biggest lead	8	6			1	
Biggest come back to win the game		1				
Service faults	1	2		1	1	
Penalties. Yellow / Red / Black Card (Score)						
Successful / Unsuccessful challenges	0/0	0/0		0/1	0/0	

	ELLIS Marcus			2	3					6				8		Т	П	1	11	12				14			1	61	7 1	B 19	)		2	:1
1	LANGRIDGE Chris	1					4	5				7				9	10					13				15						20		٦
l '	RANKIREDDY Satwik					2					4				6						8				10						12			٦
	SHETTY Chirag Chandrashekhar		1						3				5					7					9				11						13	

	ELLIS Marcus		1				3	4	5						9	10	11						1	13 1	4			16						19	9 20	21
2	LANGRIDGE Chris				2						6	7	8									12				15	5				17	18		Т	Т	П
2	RANKIREDDY Satwik			2						4								6	7	8	9				1	1			13	14						П
	SHETTY Chirag Chandrashekhar	1				3			T					5								-	10		1		12	)					151	6		П

### NOTES

Match points will only be recorded as such, and not also as game points.

### LEGEND








### Draw

#### As of 15 APR 2018



LONGINES

SUN 15 APR 2018

## Badminton Men's Doubles



### **Event Results Summary**

Rank	Name	CGA Code	BWF ID
1	ELLIS Marcus	ENG	71349
	LANGRIDGE Chris		51624
2	RANKIREDDY Satwik	IND	72435
	SHETTY Chirag Chandrashekhar		70500
3	GOH V Shem	MAS	54805
	TAN Wee Kiong		52071
4	DIAS Sachin	SRI	83966
	GOONETHILLEKA Buwaneka		68845
5	HO-SHUE Jason	CAN	93791
	YAKURA Nyl		25322
5	CHAN Peng Soon	MAS	53142
	GOH Soon Huat		92593
5	DUNN Alexander	sco	67922
	HALL Adam		85159
5	CHRISNANTA Danny Bawa	SGP	66920
	HEE Yong Kai Terry		99181
9	CHAU Matthew	AUS	78695
	SERASINGHE Sawan		75157
9	FANUS Cory	BAR	76241
	THORPE Dakeil		61939
9	LINDEMAN Ty	CAN	63683
	YANG Brian		63122
9	ADCOCK Chris	ENG	70333
	LANE Ben		76278
9	DONKOR Emmanuel	GHA	91881
	SAM Daniel		82852
9	BIGNELL Matthew	JEY	99863
	HUTCHINGS Alexander		73581
9	LUBAH Aatish	MRI	66071
	PAUL Christopher Jean		42001
9	CAMPBELL Martin	sco	42181
	MACHUGH Patrick		75235
17	MIDDLETON Robin	AUS	51623
	SMITH Ross		15597
17	FONG Liam	FIJ	82767
	MOLIA Burty		11587
17	AYITTEY Abraham	GHA	80134
	BAAH Michael Opoku		64194
17	COKE Dennis	JAM	83055
	McNEE Anthony		89942
17	ALI Murad	PAK	78069
	BHATTI Muhammad Irfan Saeed		95500
17	COETZER Cameron	RSA	63623
	VIJAYANATH Prakash		81606



SUN 15 APR 2018

## Badminton Men's Doubles



### **Event Results Summary**

Rank	Name	CGA Code	BWF ID
17	GHISLAIN Kervin	SEY	62026
	MALCOUZANE Steve		13083
17	BONKOWSKY Nicholas	ТТО	26459
	MOHAMMED Naim		50606
17	EKIRING Edwin	UGA	52645
	KASIRYE Brian		73671
17	MULENGA Chongo	ZAM	65857
	MULENGA Kalombo		55024
W/O	ADEOYE Tobi	FLK	68843
	CLARK Douglas		6621

LEGEND

W/O Walkover







### **Tournament Statistics**

### As of 15 APR 2018

Statistics	Round of 32	Round of 16	Quarterfinals	Semifinals	Finals	Total / Average
Number of matches	16	8	4	2	2	32
Number of games	21	18	10	5	4	58
Total points scored	729	593	366	179	134	2001
Total duration time (hours)	4:34	4:09	2:54	1:36	1:02	14:15
Average match duration (minutes)	28	32	45	50	33	27
Total shuttles used	94	103	74	46	29	346
Average shuttles used per match	9.4	12.9	18.5	23.0	14.5	10.8
Instant Review System (IRS)	7	2	2	1	1	13
Penalties (Yellow Card)	0	1	0	0	0	1
Penalties (Red Card)	0	0	0	0	0	0
Penalties (Black Card)	0	0	0	0	0	0
Longest match (minutes)	MD601 (52)	MD615 (56)	MD623 (53)	MD624 (69)	MD627 (41)	
Shortest match (minutes)	MD604 (14)	MD612 (18)	MD620 (28)	MD625 (31)	MD626 (25)	
Longest rally (seconds)	51	164	45	42	28	
Longest rally (strokes)	55	105	46	42	38	

NOTES
This output is updated only after the end of a round. Only valid and completed matches are counted.

LEGEND MD M

Men's Doubles







### **Entry List by Event**

As of 2 APR 2018

22 M	Name MAPASA Setyana	CGA Code	BWF ID	Date of Birth
S	MAPASA Setyana			
20. [	SOMERVILLE Gronya	AUS	77441 58488	15 AUG 1995 10 MAY 1995
	PONNAPPA Ashwini REDDY N. Sikki	IND	49765 17515	18 SEP 1989 18 AUG 1993
	SMITH Lauren WALKER Sarah	ENG	80918 34240	26 SEP 1991 22 NOV 1989
	BIRCH Chloe PUGH Jessica	ENG	50715 77018	16 SEP 1995 17 MAR 1997
	MACPHERSON Julie D'DONNELL Eleanor	SCO	91715 79334	17 NOV 1997 1 SEP 1998
	CHOO Leanne /EERAN Renuga	AUS	33833 15717	5 JUN 1991 20 JUN 1986
	BANGI Shamim NAKIYEMBA Aisha	UGA	83532 66881	6 JUL 1993 14 MAY 1993
	SIAMUPANGILA Everlyn SIAMUPANGILA Ogar	ZAM	55777 51665	26 FEB 1997 1 SEP 1988
	HONDERICH Rachel FSAI Kristen	CAN	95664 72164	21 APR 1996 11 JUL 1995
	AH WAN Juliette CAMILLE Allisen	SEY	10597 35438	29 APR 1981 26 JUN 1992
	CHOW Mei Kuan HOO Vivian	MAS	12411 54149	23 DEC 1994 19 MAR 1990
	CLAGUE Kimberley MARRITT Cristen	IOM	77258 62400	7 SEP 1988 27 MAY 1989
	GIBSON Karyn WHITESIDE Andra	FIJ	96372 13993	30 JUL 1984 6 DEC 1989
	AMASAH Stella Koteikai MIGBODZI Eyram	GHA	69869 99823	3 JUL 1995 17 APR 1999
	DEAN Alissa WHITESIDE Danielle	FIJ	13538 13992	21 SEP 1986 13 FEB 1989
	ATIPAKA Grace MENSAH Gifty	GHA	87188 69146	31 DEC 1999 7 OCT 1998
	BASHIR Palwasha SHAHZAD Mahoor	PAK	75632 51218	20 OCT 1987 17 OCT 1996
	MARCH Cheryl MORRIS Zoe	FLK	83393 62363	31 AUG 1978 6 SEP 1998
	JOHNSON Elena e TISSIER Chloe	GGY	15794 85171	2 NOV 1985 9 JUL 1998







### **Entry List by Event**

As of 2 APR 2018

World Ranking as of 29 Mar 2018 Name	CGA Code	BWF ID	Date of Birth
BAILEY Alana	JAM	76027	20 SEP 1999
WYNTER Katherine		77611	9 FEB 1996
DIXON Elise	JEY	61431	9 SEP 1997
TEMPLE REDSHAW Emily		90863	1 JUN 1993
CHEAH Soniia	MAS	18143	19 JUN 1993
LAI Shevon Jemie		56352	8 AUG 1993
ALLET Aurelie Marie Elisa	MRI	84390	1 JUL 1997
CHAN-LAM Nicki		73055	4 NOV 1991
CHAMBERS Sinead	NIR	47135	1 FEB 1992
DARRAGH Rachael		80889	24 SEP 1997
BUTLER-EMMETT Michelle de VILLIERS Elsie	RSA	51535 64861	4 MAR 1983 11 MAR 1993
ONG Ren-Ne	SGP	58917	2 JUN 1997
WONG Jia Ying Crystal		58275	2 AUG 1999
HENDAHEWA Thilini Pramodika	SRI	79705	18 SEP 1996
SIRIMANNAGE Kavidi		81158	27 SEP 1995
AMBALANGODAGE Hasini	SRI	99312	20 APR 2000
BERUWELAGE Madushika Dilrukshi		75683	10 AUG 1996

Total of entries: 28





Round of 32

### Results

### **DEAN A/WHITESIDE D (FIJ)** - BAILEY A/WYNTER K (JAM) **21-18**, **18-21**, **21-17**

Court: 3 Match Number: WD701

			maton i	uniber. WD70
CGA Code Seed	Match	Game 1	Game 2	Game 3
FIJ	2	21	18	21
JAM	1	18	21	17
Duration* (minutes)	36	11	11	11
Longest rally (seconds)	142	142	19	27
Longest rally (strokes)	19	15	18	19
Average rally (seconds)	9	10	8	9
Average rally (strokes)	5	4	6	5
Shuttles used	5	2	2	1
	Code FIJ  JAM  Duration* (minutes)  Longest rally (seconds)  Longest rally (strokes)  Average rally (seconds)  Average rally (strokes)	Code   Seed   Match	Code         Seed         Match         Game 1           FIJ         2         21           JAM         1         18           Duration* (minutes)         36         11           Longest rally (seconds)         142         142           Longest rally (strokes)         19         15           Average rally (seconds)         9         10           Average rally (strokes)         5         4	CGA Code         Seed         Match         Game 1         Game 2           FIJ         2         21         18           JAM         1         18         21           Duration* (minutes)         36         11         11           Longest rally (seconds)         142         142         19           Longest rally (strokes)         19         15         18           Average rally (seconds)         9         10         8           Average rally (strokes)         5         4         6

Umpire: BRAMLEY Richard(NZL)

Service Judge:YUH-CHERNG Ting(SGP)

		DEAN Alissa TESIDE Dar	-	_	BAILEY Alan NTER Kathe	-
	Game 1	Game 2	Game 3	Game 1	Game 2	Game 3
Total points played	39	39	38	39	39	38
Total points won	21	18	21	18	21	17
Most consecutive points	3	5	3	3	4	5
Match Points			3			
Game Points	1				1	
Points scored without service	10	8	11	10	9	10
Points scored with service	11	10	10	8	12	7
Biggest lead	5		5	2	8	3
Biggest come back to win the game	2		3			
Service faults						
Penalties. Yellow / Red / Black Card (Score)						
Successful / Unsuccessful challenges	0/0	0/0	0/0	0/0	0/0	0/0

	DEAN Alissa WHITESIDE Danielle	F		1	2	3	4		5	5 6	7	8	H	9			1	01	ı		12	13	14		15 <sup>^</sup>	16		-	Ŧ	17		18	1	9	20
1	BAILEY Alana WYNTER Katherine	Ţ	2				1	3 4	1			Ĺ	5		6	7	8	1	9	10				11	1		121	21	4 1:		16		17	18	
			14		<u></u>		_				_				_	_			19	110	_	$\perp$			_		14	91	71		$\Box$	_			$\Box$
	DEAN Alissa				1								5								8	9	10	11	12	13				15	16	17			
2	WHITESIDE Danielle						2	3 4	1									6	7									1	4	Т				18	
	BAILEY Alana	1	2	3					5	6	7	8				T		T		14									17	7					20
	WYNTER Katherine			1		4		_	$\top$	$\top$	1	_		a	10	11	121	2	1		t	T				٠,	15 1	c	+	1			181	9	
						4								9	10	• •		٩									10	0						-	
							_											۳_														_			
	DEAN Alissa	  1	2	 			4	5	<u> </u>		<u> </u>	<u> </u>	 	•	<u></u>	7		ч Т			11	12				 		51	6	_ _		'		T	21
3	DEAN Alissa WHITESIDE Danielle	1	2		3		4	5	6	3									10		11	12		13			1		6	17	18		20	I	21
3	DEAN Alissa	1	2		3		4	5	6	<b>3</b> 4	5	6	7						10	11	11	12		13		13	1		6	17	18		20	617	

### NOTES

Match points will only be recorded as such, and not also as game points.

### LEGEND





Round of 32

### Results

### DIXON E/TEMPLE REDSHAW E (JEY) - CHAMBERS S/DARRAGH R (NIR) 9-21, 10-21

Court: 3 Match Number: WD702

Name CGA Soud Match Come 1 Come 2 Come 2

Name	CGA Code Seed	Match	Game 1	Game 2	Game 3
DIXON Elise TEMPLE REDSHAW Emily	JEY	0	9	10	
CHAMBERS Sinead DARRAGH Rachael	NIR	2	21	21	
	Duration* (minutes)	26	13	11	
	Longest rally (seconds)	22	18	22	
	Longest rally (strokes)	21	15	21	
	Average rally (seconds)	8	8	9	
	Average rally (strokes)	5	5	6	
	Shuttles used	4	3	1	

Umpire: WONG David(MAS)

Service Judge:TAYLOR Susan(AUS)

		DIXON Elise E REDSHA\			AMBERS Sir RRAGH Rac	
	Game 1	Game 2	Game 3	Game 1	Game 2	Game 3
Total points played	30	31		30	31	
Total points won	9	10		21	21	
Most consecutive points	1	1		6	4	
Match Points					2	
Game Points				1		
Points scored without service	8	8		8	8	
Points scored with service	1	2		13	13	
Biggest lead				12	11	
Biggest come back to win the game						
Service faults						
Penalties. Yellow / Red / Black Card (Score)						
Successful / Unsuccessful challenges	0/0	0/0		0/0	0/0	

	DIVON EI	_	_	_	_			_ 1			_	Τ=	т —		_		Τ=				_					_			Τ_	_	_	_	1
	DIXON Elise				$\perp$	2	<u>:</u>	3				5					/												9				
1	TEMPLE REDSHAW Emily			1						4					6										8								
	CHAMBERS Sinead	1	2				1		4				6	7				9	10	11	12	13	14	15						19	20	21	
	DARRAGH Rachael			1	-		$\neg$	$\neg$			-					_										40	47	40				$\overline{}$	1
	DANNAGII Nacilaei				3	•					5		1			8										16	(17	10	1				1
	DARRAOTI Racitaet			_	15	•	_				5					8				_						16	17	10	1		_	Ш	]
	DIXON Elise	<u> </u>	<u> </u>	L T	T	• <u> </u>	_ T	$\Box$			5			3	4	8			L Г	6	 					116	8	10	1_ 			10	] 
2		F		F		• 	_ 	1	2		5			3	4	8		5		6				7		16	_	10	9			10	F
2	DIXON Elise	1	2	3	I	i 5	 	1	2		5			3	Ė		11				13	14	15	1		16	_	18	9				2

### NOTES

Match points will only be recorded as such, and not also as game points.

### LEGEND





Round of 32

### Results

CHEAH S/LAI SJ (MAS) - ATIPAKA/MENSAH (GHA) 21-8, 21-4

Court: 1 Match Number: WD703

Name	CGA Code Seed	Match	Game 1	Game 2	Game 3
CHEAH Soniia LAI Shevon Jemie	MAS	2	21	21	
ATIPAKA Grace MENSAH Gifty	GHA	0	8	4	
	Duration* (minutes)	19	9	8	
	Longest rally (seconds)	34	34	28	
	Longest rally (strokes)	29	29	24	
	Average rally (seconds)	9	9	10	
	Average rally (strokes)	7	7	7	
	Shuttles used	5	2	3	

Umpire: ROBERTSON Kamasha(TTO)

Service Judge:HOARE Kelly(AUS)

	_	HEAH Sonii I Shevon Je		1	TIPAKA Grad MENSAH Gif	-
	Game 1	Game 2	Game 3	Game 1	Game 2	Game 3
Total points played	29	25		29	25	
Total points won	21	21		8	4	
Most consecutive points	6	6		1		
Match Points		1				
Game Points	2					
Points scored without service	7	4		7	4	
Points scored with service	14	17		1		
Biggest lead	13	17		1		
Biggest come back to win the game	1					
Service faults	1	1				
Penalties. Yellow / Red / Black Card (Score)						
Successful / Unsuccessful challenges	0/0	0/0		0/0	0/0	

2
, , , , , , , , , , , , , , , , , , ,
7
6 8
Ι

	CHEAH Soniia							6									Т	14							П	
,	LAI Shevon Jemie	1	2	3	4	5				7	8	9	10	11/	12	13	T			15	16	17	18	19	20	21
4	ATIPAKA Grace						1										3									ī
	MENSAH Giftv								2								T		4							٦

**NOTES** 

Match points will only be recorded as such, and not also as game points.





Round of 32

### Results

### AH WAN J/CAMILLE A (SEY) - MACPHERSON J/O'DONNELL E (SCO) 10-21, 10-21

5

Court: 2 Match Number: WD704 CGA Game 2 Name Seed Match Game 1 Game 3 Code SEY 0 10 10 AH WAN Juliette CAMILLE Allisen sco 2 21 21 **MACPHERSON** Julie O'DONNELL Eleanor Duration\* (minutes) 24 12 11 Longest rally (seconds) 24 24 23 Longest rally (strokes) 23 22 23 Average rally (seconds) 11 9 10 Average rally (strokes) 6 7 5

Shuttles used

**Umpire:** BRAMLEY Richard(NZL)

### Service Judge: KGABOETSILE Emmanuel (BOT)

2

3

		H WAN Julie AMILLE Allis			PHERSON ONNELL Ele	
	Game 1	Game 2	Game 3	Game 1	Game 2	Game 3
Total points played	31	31		31	31	
Total points won	10	10		21	21	
Most consecutive points	2	2		3	9	
Match Points					1	
Game Points				2		
Points scored without service	7	7		7	7	
Points scored with service	3	3		14	14	
Biggest lead		1		11	11	
Biggest come back to win the game					1	
Service faults				2	1	
Penalties. Yellow / Red / Black Card (Score)						
Successful / Unsuccessful challenges	0/0	0/0		0/0	0/0	

	AH WAN Juliette						Π		2							4		Π							Π		8	9				
1	CAMILLE Allisen			1								3								5	6	7									10	٦
'	MACPHERSON Julie				3	4	5	6					9	10	11								15	16	17	18	3					21
	O'DONNELL Eleanor	1	2							7	8						12	13	14							П			19	20		٦
						_	_		•					_								_			•							_
	AH WAN Juliette			1	2	3													5	6					8				10			$\neg$
1	CAMILLE Allisen							4														7					9					٦
2	MACPHERSON Julie						3														14					17	1			19	20	21
	O'DONNELL Eleanor	1	2						4	5	6	7	8	9	10	11	12	13	3				15	16	5			18				П

### NOTES

Match points will only be recorded as such, and not also as game points.

### LEGEND





Round of 32

### **Results**

### AMBALANGODAGE H/BERUWELAGE MD (SRI) - CLAGUE K/MARRITT C (IOM) 21-13, 21-19

Court: 1				Match N	umber: WD705
Name	CGA Code Seed	Match	Game 1	Game 2	Game 3
AMBALANGODAGE Hasini BERUWELAGE Madushika Dilrukshi	SRI	2	21	21	
CLAGUE Kimberley MARRITT Cristen	IOM	0	13	19	
	Duration* (minutes)	28	11	16	
	Longest rally (seconds)	59	48	59	
	Longest rally (strokes)	62	50	62	
	Average rally (seconds)	11	10	12	
	Average rally (strokes)	8	7	10	
	Shuttles used	6	3	3	

Umpire: WONG David(MAS)

Service Judge:SPEIGHT Gail(AUS)

		LANGODAGE AGE Madushil			AGUE Kimbe ARRITT Cris	
	Game 1	Game 2	Game 3	Game 1	Game 2	Game 3
Total points played	34	40		34	40	
Total points won	21	21		13	19	
Most consecutive points	5	2		2	2	
Match Points		1				
Game Points	1					
Points scored without service	10	12		9	12	
Points scored with service	11	9		4	7	
Biggest lead	8	3		1	2	
Biggest come back to win the game	1	2				
Service faults						
Penalties. Yellow / Red / Black Card (Score)						
Successful / Unsuccessful challenges	0/0	0/0		0/0	0/1	

Г		AMBALANGODAGE Hasini	1	Τ	1			Г	Τ	Τ		5	6		Г	Г	Т	Τ	Τ	9			Γ	Т	11				13	14	15	j	Г	Т	Т	Т	Т	Т	٦
	1	BERUWELAGE Madushika Dilrukshi					2	3	4	ī	T						7	8				10					12				Г		16	17	7 12	B 1:	9 21	02	1
	•	CLAGUE Kimberley		1	1	2			Τ	Т				4	5	6					8					11						13	š		Т	Т		T	7
		MARRITT Cristen	Г	Т					Т	3	3								7				9	10				12						П	Т	Т	$\top$	Т	٦

		AMBALANGODAGE Hasini			2	3							5	6				9					121	3				-	15 °	161	7			1	9			
	2	BERUWELAGE Madushika Dilrukshi	1							4					П	7 8	3			10	11					14		T					18				20 2	21
	_	CLAGUE Kimberley		1							5	6			П		8					10					13	14					1	17				
-		MARRITT Cristen					2	3	4						7				9					11	1 12			T			15	16			18	19		

### NOTES

Match points will only be recorded as such, and not also as game points.

### LEGEND



WED 11 APR 2018

## Badminton Women's Doubles



### Round of 32

### **Results**

### BANGI S/NAKIYEMBA A (UGA) - ALLET AME/CHAN-LAM N (MRI) Walkover

Court: 0				Match N	umber: WD706
Name	CGA Code Seed	Match	Game 1	Game 2	Game 3
BANGI Shamim NAKIYEMBA Aisha	UGA				
ALLET Aurelie Marie Elisa CHAN-LAM Nicki	MRI				
	Duration* (minutes)				
	Longest rally (seconds)				
	Longest rally (strokes)				
	Average rally (seconds)				
	Average rally (strokes)				
	Shuttles used				

Umpire: Service Judge:

	_	ANGI Shami KIYEMBA Ai			Aurelie Mar IAN-LAM Ni	
	Game 1	Game 2	Game 3	Game 1	Game 2	Game 3
Total points played						
Total points won						
Most consecutive points						
Match Points						
Game Points						
Points scored without service						
Points scored with service						
Biggest lead						
Biggest come back to win the game						
Service faults						
Penalties. Yellow / Red / Black Card (Score)						
Successful / Unsuccessful challenges						

NOTES

Match points will only be recorded as such, and not also as game points.

LEGEND



WED 11 APR 2018

## Badminton Women's Doubles



Round of 32

### **Results**

### VEERAN R/CHOO L (AUS) - ONG R N/WONG J Y C (SGP) 20-22, 21-16, 18-21

Court: 1	Match Number: WD	707

			inacon n	uniber. WD/
CGA Code Seed	Match	Game 1	Game 2	Game 3
AUS	1	20	21	18
SGP	2	22	16	21
Duration* (minutes)	68	22	19	24
Longest rally (seconds)	81	45	34	81
Longest rally (strokes)	80	36	35	80
Average rally (seconds)	14	14	13	15
Average rally (strokes)	10	10	10	12
Shuttles used	15	7	4	4
	Code AUS  SGP  Duration* (minutes) Longest rally (seconds) Longest rally (strokes) Average rally (strokes) Average rally (strokes)	Code         Seed         Match           AUS         1           SGP         2           Duration* (minutes)         68           Longest rally (seconds)         81           Longest rally (strokes)         80           Average rally (seconds)         14           Average rally (strokes)         10	Code         Seed         Match         Game 1           AUS         1         20           SGP         2         22           Duration* (minutes)         68         22           Longest rally (seconds)         81         45           Longest rally (strokes)         80         36           Average rally (seconds)         14         14           Average rally (strokes)         10         10	CGA Code         Seed         Match         Game 1         Game 2           AUS         1         20         21           SGP         2         22         16           Duration* (minutes)         68         22         19           Longest rally (seconds)         81         45         34           Longest rally (strokes)         80         36         35           Average rally (seconds)         14         14         13           Average rally (strokes)         10         10         10

Umpire: GUBB Trish(NZL)

### Service Judge: ROBERTSON Kamasha (TTO)

		ERAN Renu CHOO Leann	•		ONG Ren-No G Jia Ying C	-
	Game 1	Game 2	Game 3	Game 1	Game 2	Game 3
Total points played	42	37	39	42	37	39
Total points won	20	21	18	22	16	21
Most consecutive points	3	4	4	3	2	2
Match Points						2
Game Points	2	1		1		
Points scored without service	10	9	11	11	8	12
Points scored with service	10	12	7	11	8	9
Biggest lead	4	5	1	4	4	4
Biggest come back to win the game		4		4		1
Service faults						
Penalties. Yellow / Red / Black Card (Score)						
Successful / Unsuccessful challenges	0/1	0/0	0/1	0/0	0/0	0/1

	VEERAN Renuga			1	2	3	Τ					5					П	Т	Т	1	10 1	111	2	Τ	Τ		Τ		16	6			18	19	П	П	Т		Т		Т
1	CHOO Leanne			Г			П		4							6	7	8 !	9	T		T		1	31	41	5				17				П	T	1	20	T		T
'	ONG Ren-Ne	П		Г			3	4					7	8	9		T	T	1			T	1	1	Т		T		T	14					16	17	18	$\neg$	T		T
	WONG Jia Ying Crystal	1	2							5	6								1	10							1	2 13	3			15			П				192	20 2	21 2
																																			_						
	VEERAN Renuga	Г		П	Г		3	4							6	7		Т	Т	П		9 1	0	Т	Т		Т		14	115	16				П	П					
2	CHOO Leanne		1	2	Π						5								П	8		Т		1	11	21	3						17	18	19	20	21				
~	ONG Ren-Ne				2	3						6	7	8						1	12						1	4 15	5						П						
	WONG Jia Ying Crystal	1							4	5							9 ′	101	11	T			1	3			T					16			П						
																			Ė																						
	VEERAN Renuga	Г		П	1	2	П							5				7	8	9	10 1	11	Т	Т	Т	1	3		Г	15					П		1	18			
3	CHOO Leanne									3	4					6	T		1	T		T		1:	2		T	14	1					16	17		T	П	╗		
ا ا	ONG Ren-Ne	1	2	3				Т				7	8				10		T	T		$\neg$		Т	1	3	Т		15						П	19	20		$\neg$		

NOTES

Match points will only be recorded as such, and not also as game points.

LEGEND

\* Includes breaks during and between games **WD** Women's Doubles



WONG Jia Ying Crystal



### **Results**

### MORRIS Z/MARCH C (FLK) - BUTLER-EMMETT M/de VILLIERS E (RSA) 3-21, 5-21

Court: 3				Match N	umber: WD708
Name	CGA Code Seed	Match	Game 1	Game 2	Game 3
MORRIS Zoe MARCH Cheryl	FLK	0	3	5	
BUTLER-EMMETT Michelle de VILLIERS Elsie	RSA	2	21	21	
	Duration* (minutes)	16	7	8	
	Longest rally (seconds)	19	13	19	
	Longest rally (strokes)	15	9	15	
	Average rally (seconds)	7	7	8	
	Average rally (strokes)	3	3	4	
	Shuttles used	3	1	2	

Umpire: de ALWIS EDIRISINGHE Lakpriya(SRI)

### Service Judge:MUKHERJEE Bikash(NZL)

		MORRIS Zoo MARCH Cher	=		R-EMMETT I VILLIERS E	
	Game 1	Game 2	Game 3	Game 1	Game 2	Game 3
Total points played	24	26		24	26	
Total points won	3	5		21	21	
Most consecutive points				9	10	
Match Points					1	
Game Points				1		
Points scored without service	3	5		3	5	
Points scored with service				18	16	
Biggest lead				18	16	
Biggest come back to win the game						
Service faults	1	1		1		
Penalties. Yellow / Red / Black Card (Score)						
Successful / Unsuccessful challenges	0/0	0/0		0/0	0/0	

	MORRIS Zoe				1										3										
1	MARCH Cheryl												2												
,	BUTLER-EMMETT Michelle	1	2	3										11											
	de VILLIERS Elsie					4	5	6	7	8	9	10				12	13	14	15	16	17	18	19	20 2	21
				_												_									

	MORRIS Zoe		1				Π			Π										3				П	5	
2	MARCH Cheryl									Π					2			П				4		П		П
-	BUTLER-EMMETT Michelle	1														13	14	15	16				18	19		
	de VILLIERS Elsie			2	3	4	5	6	7	8	9	10	11	12							17				1	20 21

### NOTES

Match points will only be recorded as such, and not also as game points.

### LEGEND



WED 11 APR 2018

## Badminton Women's Doubles



Round of 32

### **Results**

### BASHIR P/SHAHZAD M (PAK) - **HENDAHEWA TP/SIRIMANNAGE K (SRI)** 6-21, 15-21

Court: 3				Match N	umber: WD709
Name	CGA Code Seed	Match	Game 1	Game 2	Game 3
BASHIR Palwasha SHAHZAD Mahoor	PAK	0	6	15	
HENDAHEWA Thilini Pramodika SIRIMANNAGE Kavidi	SRI	2	21	21	
	Duration* (minutes)	22	9	12	
	Longest rally (seconds)	38	22	38	
	Longest rally (strokes)	35	20	35	
	Average rally (seconds)	9	8	10	
	Average rally (strokes)	6	6	7	
	Shuttles used	7	4	3	

Umpire: MUKHERJEE Bikash(NZL)

Service Judge:SEMUGABI Harriet(UGA)

		SHIR Palwa AHZAD Mah			WA Thilini I	
	Game 1	Game 2	Game 3	Game 1	Game 2	Game 3
Total points played	27	36		27	36	
Total points won	6	15		21	21	
Most consecutive points	1	2		10	3	
Match Points					2	
Game Points				1		
Points scored without service	5	10		5	10	
Points scored with service	1	5		16	11	
Biggest lead		1		15	8	
Biggest come back to win the game					1	
Service faults						
Penalties. Yellow / Red / Black Card (Score)						
Successful / Unsuccessful challenges	0/0	0/0		0/0	0/0	

	I	_	_	_	_	_	_		_	_	_	_	_	_	_	_				_			_			_		_
	BASHIR Palwasha																		3					5				
1	SHAHZAD Mahoor						Г			П			1	2			Г			Г	П	4	П	T	ヿ	6	П	
'	HENDAHEWA Thilini Pramodika														12	13	14	115	5				18		П		20	21
	SIRIMANNAGE Kavidi	1	2	3	4	5	6	7	8	9	10	11								16	17	П		$\Box$	19		П	

	BASHIR Palwasha			1	2	3				5					7	8			П					10					П	1	213	14		Т	٦
2	SHAHZAD Mahoor							4					6	П						9					Т				11				7	15	٦
2	HENDAHEWA Thilini Pramodika						3				5	6					8	9	10						15	16	17	18					20		
	SIRIMANNAGE Kavidi	1	2						4					7							11	121	3 1	4						19				2	21

### NOTES

Match points will only be recorded as such, and not also as game points.

### LEGEND





Round of 32

### **Results**

### HONDERICH R/TSAI K (CAN) - GIBSON K/WHITESIDE A (FIJ) 21-4, 21-7

Court: 1 Match Number: WD710

Name	CGA Code Seed	Match	Game 1	Game 2	Game 3
HONDERICH Rachel TSAI Kristen	CAN	2	21	21	
GIBSON Karyn WHITESIDE Andra	FIJ	0	4	7	
	Duration* (minutes)	24	11	11	
	Longest rally (seconds)	39	39	31	
	Longest rally (strokes)	36	36	29	
	Average rally (seconds)	10	10	11	
	Average rally (strokes)	8	8	9	
	Shuttles used	4	2	2	

Umpire: SPEIGHT Gail(AUS) Service Judge: WONG David(MAS)

	1	IDERICH Ra TSAI Krister			GIBSON Kary HITESIDE Ar	
	Game 1	Game 2	Game 3	Game 1	Game 2	Game 3
Total points played	25	28		25	28	
Total points won	21	21		4	7	
Most consecutive points	7	6			1	
Match Points		2				
Game Points	1					
Points scored without service	5	6		4	6	
Points scored with service	16	15			1	
Biggest lead	17	14				
Biggest come back to win the game						
Service faults		1			1	
Penalties. Yellow / Red / Black Card (Score)						
Successful / Unsuccessful challenges	0/0	0/0		0/1	0/0	

	HONDERICH Rachel	1	2								8	9	10	11	12	13	14	15						19	20	21
1	TSAI Kristen				3	4	5	6	7											16	17	18				
'	GIBSON Karyn									2													4			
	WHITESIDE Andra			1															3							

	HONDERICH Rachel				3	4	5						8	9	10	11								19 20		٦
2	TSAI Kristen	1	2							6	7						1	213	14	151	61	7 18			7	21
-	GIBSON Karyn							2	3							- 1	5								7	
	WHITESIDE Andra			1								4											6			╗

### NOTES

Match points will only be recorded as such, and not also as game points.

### LEGEND





Round of 32

### **Results**

CHOW MK/HOO V (MAS) - SIAMUPANGILA E/SIAMUPANGILA O (ZAM) 21-3, 21-6

Court: 2 Match Number: WD711

					u
Name	CGA Code Seed	Match	Game 1	Game 2	Game 3
CHOW Mei Kuan HOO Vivian	MAS	2	21	21	
SIAMUPANGILA Everlyn SIAMUPANGILA Ogar	ZAM	0	3	6	
	Duration* (minutes)	22	9	12	
	Longest rally (seconds)	41	30	41	
	Longest rally (strokes)	42	29	42	
	Average rally (seconds)	12	11	14	
	Average rally (strokes)	10	9	11	
	Shuttles used	5	1	4	

Umpire: SEMUGABI Harriet(UGA)

### Service Judge:MUKHERJEE Bikash(NZL)

		HOW Mei Ku HOO Vivian			JPANGILA E IUPANGILA	
	Game 1	Game 2	Game 3	Game 1	Game 2	Game 3
Total points played	24	27		24	27	
Total points won	21	21		3	6	
Most consecutive points	16	11		1		
Match Points		2				
Game Points	1					
Points scored without service	2	6		2	6	
Points scored with service	19	15		1		
Biggest lead	18	15				
Biggest come back to win the game						
Service faults						
Penalties. Yellow / Red / Black Card (Score)						
Successful / Unsuccessful challenges	0/0	0/0		0/0	0/0	

		CHOW Mei Kuan					4																			
	1	HOO Vivian	1	2	3					5	6	7	8	9	10	11	12	13	14	15	16	17	18	19	20	21
	•	SIAMUPANGILA Everlyn				1																				╗
L		SIAMUPANGILA Ogar						2	3																	

	CHOW Mei Kuan					4	5				7	8	9	10	11	12	13	14	15	16	17	18			2	0	
2	HOO Vivian	1	2	3	:			Т	6	Г														19			21
2	SIAMUPANGILA Everlyn				Т			2															4			6	
	SIAMUPANGILA Ogar				1					3															5		

### NOTES

Match points will only be recorded as such, and not also as game points.

### LEGEND





Round of 32

### **Results**

### JOHNSON E/Ie TISSIER C (GGY) - AMASAH/MIGBODZI (GHA) 21-10, 21-14

Court: 2 Match Number: WD712

Court. 2				IVIALUII IN	ulliber. WD/
Name	CGA Code Seed	Match	Game 1	Game 2	Game 3
JOHNSON Elena le TISSIER Chloe	GGY	2	21	21	
AMASAH Stella Koteikai MIGBODZI Eyram	GHA	0	10	14	
	Duration* (minutes)	25	9	14	
	Longest rally (seconds)	46	28	46	
	Longest rally (strokes)	40	24	40	
	Average rally (seconds)	11	10	12	
	Average rally (strokes)	7	6	9	
	Shuttles used	4	1	3	

Umpire: de ALWIS EDIRISINGHE Lakpriya(SRI)

Service Judge:SOOKDEO Shaun(TTO)

		HNSON Ele			SAH Stella K GBODZI Eyr	
	Game 1	Game 2	Game 3	Game 1	Game 2	Game 3
Total points played	31	35		31	35	
Total points won	21	21		10	14	
Most consecutive points	4	3		1	3	
Match Points		1				
Game Points	3					
Points scored without service	9	11		9	11	
Points scored with service	12	10		1	3	
Biggest lead	12	7		1		
Biggest come back to win the game	1					
Service faults		1		1	1	
Penalties. Yellow / Red / Black Card (Score)						
Successful / Unsuccessful challenges	0/0	0/0		0/0	0/0	

	JOHNSON Elena le TISSIER Chloe		1	2	3	1	5		6	7	8		a		10	11		12		1/		15	16	17		18	19		20		$\Box$	21
1	AMASAH Stella Koteikai		Ė	_		-	3	2					3	4				12	13	1:-	6					10	13	8			$\dashv$	-
	MIGBODZI Eyram	1										3					5								7					9	10	

	JOHNSON Elena	1				П	Т	5	6	П			8						1	10	11 1	2						17		1	9	П	
2	le TISSIER Chloe			2	3	4					7							9		П			13	14	15	16			18	T		20	021
_	AMASAH Stella Koteikai						2					4							9								11			13			
	MIGBODZI Eyram		1							3				5	6	7	8			T		10	)					12			14	1	

### NOTES

Match points will only be recorded as such, and not also as game points.

### LEGEND





Round of 16

### Results

### MAPASA S/SOMERVILLE G (AUS) - DEAN A/WHITESIDE D (FIJ) 21-3, 21-6

Court: 1 Match Number: WD713 CGA Game 2 Name Seed Match Game 1 Game 3 Code AUS 2 21 21 **MAPASA Setyana** (1) SOMERVILLE Gronya FIJ 0 3 6 **DEAN Alissa** WHITESIDE Danielle Duration\* (minutes) 18 8 9 Longest rally (seconds) 19 18 19 Longest rally (strokes) 20 18 20 7 Average rally (seconds) 8 9

6

4

Average rally (strokes)

Shuttles used

Umpire: ROBERTSON Kamasha(TTO)

### Service Judge: KGABOETSILE Emmanuel (BOT)

7

2

5

2

		APASA Setya ERVILLE G			DEAN Alissa TESIDE Dar	-
	Game 1	Game 2	Game 3	Game 1	Game 2	Game 3
Total points played	24	27		24	27	
Total points won	21	21		3	6	
Most consecutive points	11	4				
Match Points		1				
Game Points	1					
Points scored without service	3	6		3	6	
Points scored with service	18	15				
Biggest lead	18	15		1		
Biggest come back to win the game	1					
Service faults						
Penalties. Yellow / Red / Black Card (Score)						
Successful / Unsuccessful challenges	0/0	0/0		0/0	0/0	

	MAPASA Setyana SOMERVILLE Gronva		1	2		3	4	5	6	7	8	9	10	11	12	13	14		15	16	17	18	192	0 21
1	DEAN Alissa	1				Ť	Ė	Ť	Ť		Ť	Ť			_			3						П
	WHITESIDE Danielle				2																			

	MAPASA Setyana						5	6	7	8	9					12			Т				18	19		Т	٦
1 2	SOMERVILLE Gronya	1	2	3	4								10	11			•	131	4	15	16 17	1				20 2	21
-	DEAN Alissa					1									3							5				Т	٦
	WHITESIDE Danielle											2					4		T						6	$\neg$	٦

### **NOTES**

Match points will only be recorded as such, and not also as game points.



THU 12 APR 2018

### Badminton Women's Doubles



### Round of 16

### Results

### CHAMBERS S/DARRAGH R (NIR) - CHEAH S/LAI SJ (MAS) 19-21, 7-21

Court: 2 Match Number: WD714 CGA Game 2 Name Seed Match Game 1 Game 3 Code NIR 0 19 7 **CHAMBERS Sinead** DARRAGH Rachael MAS 2 21 21 **CHEAH Soniia** LAI Shevon Jemie Duration\* (minutes) 30 16 12 Longest rally (seconds) 34 34 22 Longest rally (strokes) 28 28 17 Average rally (seconds) 9 10 9 Average rally (strokes) 6 6 6 Shuttles used 13 8 5

Umpire: MARTIN Kelvin(BAR) Service Judge: PILVEN Greg(AUS)

		AMBERS Sir RRAGH Rac		_	HEAH Soni Shevon Je		
	Game 1	Game 2	Game 3	Game 1	Game 2	Game 3	
Total points played	40	28		40	28		
Total points won							
Most consecutive points	3	1		5	5		
Match Points					1		
Game Points				3			
Points scored without service	11	6		12	6		
Points scored with service	8	1		9	15		
Biggest lead	4			3	14		
Biggest come back to win the game				4			
Service faults							
Penalties. Yellow / Red / Black Card (Score)							
Successful / Unsuccessful challenges	0/0	0/0		0/0	0/0		

	CHAMBERS Sinead					3						- [	8								1	01	1 12	2				1	4 1	5			T	17	Т		П	$\neg$
1	DARRAGH Rachael		1	2				4	5	6	7			П					ć	9					13							16	П			18	19	٦
'	CHEAH Soniia				2							4		П						1	1					13 1	41	5					18				ı Т:	21
	LAI Shevon Jemie	1					3								6	7 8	3 9	) 1	0					12						16	17			1	19 20	)	П	٦
				•														_	_			_			_													_
	CHAMPEDO Cirrard						-		-		$\sim$ T	$\neg$	$\neg$	$\neg$			$\neg$	$\neg$	$\neg$			$\neg$	-	-		<del>-</del>		$\neg$										

	CHAMBERS Sinead										2									5						7		
2	DARRAGH Rachael			1									3	4									6					
2	CHEAH Soniia	1	2									9									16	17					20	21
	LAI Shevon Jemie				3	4	5	6	7	8					10	11	12	13	14 1	5				18	19			

### NOTES

Match points will only be recorded as such, and not also as game points.

### LEGEND



### **Women's Doubles**



Round of 16

**Badminton** 

### **Results**

### SMITH L/WALKER S (ENG) - MACPHERSON J/O'DONNELL E (SCO) 21-13, 21-10

Court: 3 Match Number: WD715

Name	CGA Code Seed	Match	Game 1	Game 2	Game 3
SMITH Lauren WALKER Sarah	ENG (3)	2	21	21	
MACPHERSON Julie O'DONNELL Eleanor	SCO	0	13	10	
	Duration* (minutes)	31	16	14	
	Longest rally (seconds)	50	29	50	
	Longest rally (strokes)	55	27	55	
	Average rally (seconds)	11	12	11	
	Average rally (strokes)	8	9	8	
	Shuttles used	9	5	4	

Umpire: ISMAIL Nazib(BAN) Service Judge:ZUO Justin(NZL)

	_	MITH Laure			CPHERSON ONNELL Ele	
	Game 1	Game 2	Game 3	Game 1	Game 2	Game 3
Total points played	34	31		34	31	
Total points won	21	21		13	10	
Most consecutive points	3	5		2	1	
Match Points		1				
Game Points	1					
Points scored without service	9	8		9	8	
Points scored with service	12	13		4	2	
Biggest lead	8	11		1	1	
Biggest come back to win the game	1	1				
Service faults						
Penalties. Yellow / Red / Black Card (Score)						
Successful / Unsuccessful challenges	0/0	0/0		0/0	0/0	

	SMITH Lauren WALKER Sarah	4	4	2		1	5	6			7	8	9	10		11	12			13	14				15	16	17		18	19		20	21
1	MACPHERSON Julie		1	2		-	J		4	5						-	12	7	8						13	10	_	12		H	_	20	-1
	O'DONNELL Eleanor	1			3										6							9	10	11						П	13	$\Box$	

	SMITH Lauren				2 :	3 4	4						9	10	11	12	13	14							18				20	21
2	WALKER Sarah		1	П		Т		5	6	7	8	П									15	16	17				19		П	П
-	MACPHERSON Julie			2								5												8				10	П	П
	O'DONNELL Eleanor	1				T	3												6	7						9				

### NOTES

Match points will only be recorded as such, and not also as game points.



THU 12 APR 2018

### **Badminton Women's Doubles**



### **Results**

### BUTLER-EMMETT M/de VILLIERS E (RSA) - HENDAHEWA TP/SIRIMANNAGE K (SRI) 9-21, 9-21

Court: 1				Match N	umber: WD716
Name	CGA Code Seed	Match	Game 1	Game 2	Game 3
BUTLER-EMMETT Michelle de VILLIERS Elsie	RSA	0	9	9	
HENDAHEWA Thilini Pramodika SIRIMANNAGE Kavidi	SRI	2	21	21	
	Duration* (minutes)	22	12	10	
	Longest rally (seconds)	26	26	22	
	Longest rally (strokes)	26	26	22	
	Average rally (seconds)	8	9	7	
	Average rally (strokes)	7	8	6	
	Shuttles used	9	6	3	

Umpire: TAYLOR Susan(AUS) Service Judge:SOOKDEO Shaun(TTO)

		R-EMMETT VILLIERS E			WA Thilini I MANNAGE K	
	Game 1	Game 2	Game 3	Game 1	Game 2	Game 3
Total points played	30	30		30	30	
Total points won	9	9		21	21	
Most consecutive points	2	2		5	7	
Match Points						
Game Points				1		
Points scored without service	8	7		8	7	
Points scored with service	1	2		13	14	
Biggest lead	1	2		12	12	
Biggest come back to win the game				1	2	
Service faults		3			1	
Penalties. Yellow / Red / Black Card (Score)						
Successful / Unsuccessful challenges	0/0	0/0		0/0	0/0	

	BUTLER-EMMETT Michelle	1									4	1				6								8				Ι			
1	de VILLIERS Elsie				2	3							5							7						9					
l '	HENDAHEWA Thilini Pramodika		1	2			Т	Т				7					10	11	12						16						
	SIRIMANNAGE Kavidi	Г					3	3 4	4 !	5 6	1			8	9			Г			13	14	15			П	1	7 1	18 1	192	02
	•		_	_	_		_							•	•		_		•							•					
	BUTLER-EMMETT Michelle	1	2	Г	_		T	Ť	4	4	Ť	Ť	T	6												9	T	Ť	Ť	Ť	Ť
	BUTLER-EMMETT Michelle de VILLIERS Elsie	1	2			3	F	+	4	4	5	5	F	6	F		7	8								9		Ŧ	1	+	+
2		1	2	1	2	3	I		4	4 5	5	5		6	8	9	7	8								9	1	71	181	192	02

### NOTES

Match points will only be recorded as such, and not also as game points.



THU 12 APR 2018

### Badminton Women's Doubles



Round of 16

#### **Results**

#### HONDERICH R/TSAI K (CAN) - CHOW MK/HOO V (MAS) 17-21, 16-21

Court: 2 Match Number: WD717

Odurt. Z				Matchill	uniber. WD7
Name	CGA Code Seed	Match	Game 1	Game 2	Game 3
HONDERICH Rachel TSAI Kristen	CAN	0	17	16	
CHOW Mei Kuan HOO Vivian	MAS	2	21	21	
	Duration* (minutes)	55	23	29	
	Longest rally (seconds)	101	60	101	
	Longest rally (strokes)	99	64	99	
	Average rally (seconds)	17	14	21	
	Average rally (strokes)	17	14	20	
	Shuttles used	15	8	7	

Umpire: de ALWIS EDIRISINGHE Lakpriya(SRI)

Service Judge:MARTIN Kelvin(BAR)

		NDERICH Ra TSAI Krister			IOW Mei Ku HOO Vivian	
	Game 1	Game 2	Game 3	Game 1	Game 2	Game 3
Total points played	38	37		38	37	
Total points won	17	16		21	21	
Most consecutive points	3	4		3	5	
Match Points					1	
Game Points				3		
Points scored without service	10	7		11	7	
Points scored with service	7	9		10	14	
Biggest lead		2		7	5	
Biggest come back to win the game					2	
Service faults						
Penalties. Yellow / Red / Black Card (Score)						
Successful / Unsuccessful challenges	0/0	0/0		0/0	0/0	

	HONDERICH Rachel			2	2				1									7											1	12	13	14					1	61	7
1	TSAI Kristen		1			- ;	3						5	6								8	9	1	0 1	1									1:	5			
1	CHOW Mei Kuan			2		T	1	4	T		T	Т		Т	9	10	11							T	T	1	15	16 1	7							2	0	T	
	HOO Vivian	1		Т	- ;	3			5	6	7	8							12	13	14	4			Т		T			T			18	19	)				2
														•	•	•	•	•	•	_	•	•							_					•	_				_
	HONDERICH Rachel	1	2	Т	1	Т	T	Т	Т	5	6	ī	Т	Τ	Т		Г			8	9	10	)	Τ	T	T	Т		Т	Т			16		ı		Τ	Т	٦
2	HONDERICH Rachel TSAI Kristen	1	2				-;	3 4	ı	5	6	i [		F				7		8	9	10	)	1	11	2 1	13	14 1	5				16		F	Ŧ	Ŧ	Ŧ	
2		1	2	1 2	2 ;	3 4	_	3 4	ı	5	6	6	7	8	9	10	11	/		8	9	10	1;	_	1 1	21	13	14 1	5					17	7 18	8 1	9 2	202	!1

#### NOTES

Match points will only be recorded as such, and not also as game points.

#### LEGEND



THU 12 APR 2018

# Badminton Women's Doubles



Round of 16

#### **Results**

JOHNSON E/Ie TISSIER C (GGY) - BIRCH C/PUGH J (ENG) 5-21, 9-21

Court: 1				Match N	lumber: WD718
Name	CGA Code Seed	Match	Game 1	Game 2	Game 3
JOHNSON Elena le TISSIER Chloe	GGY	0	5	9	
BIRCH Chloe PUGH Jessica	ENG (4)	2	21	21	
	Duration* (minutes)	21	8	12	
	Longest rally (seconds)	36	21	36	
	Longest rally (strokes)	32	21	32	
	Average rally (seconds)	9	9	10	
	Average rally (strokes)	6	6	7	
	Shuttles used	4	1	3	

Umpire: BHATT Jiten(AUS) Service Judge: SEMUGABI Harriet(UGA)

		HNSON Ele TISSIER Ch			BIRCH Chlo PUGH Jessic	-
	Game 1	Game 2	Game 3	Game 1	Game 2	Game 3
Total points played	26	30		26	30	
Total points won	5	9		21	21	
Most consecutive points	1	4		7	8	
Match Points					1	
Game Points				1		
Points scored without service	4	4		4	4	
Points scored with service	1	5		17	17	
Biggest lead		3		16	12	
Biggest come back to win the game					3	
Service faults		1		1		
Penalties. Yellow / Red / Black Card (Score)						
Successful / Unsuccessful challenges	0/0	0/0		0/0	0/0	

	INSON Elena ISSIER Chloe	-				1		H	2	2 3	3	-	H	4		$\vdash$		+	+	1	5						+	$\exists$	_	L	7			
	CH Chloe SH Jessica		1	2	3		4	5			6	Ι,	7 8		9	1	0 1	1 1	21	3		14	15	16	1	7 18	8 -	19	20	) 2	21			
			•	-	_	1		1			١,٠	'   '	٠,٠							- 1	- 1	• •			1.		٦.	. ~		- 1	1			
ЈОН	INSON Elena		_	-  -		_	<u> </u>	<u> </u>	T3	3 4	1 5			_	<u>+</u>	<u> </u>	<u>+</u>	_ _	<u> </u>	_ 	 				ı • 	T	_	9	_	T	 T	$\neg$	П	-
			1	2					3	3 4				_	F	8		+		+							_		 		<u> </u>	7	4	-

#### NOTES

Match points will only be recorded as such, and not also as game points.

#### LEGEND



## Badminton Women's Doubles



Round of 16

#### **Results**

## AMBALANGODAGE H/BERUWELAGE MD (SRI) - ALLET AME/CHAN-LAM N (MRI) 21-6, 21-9

Court: 3 Match Number: WD719 CGA Name Seed Match Game 1 Game 2 Game 3 Code SRI 2 21 21 AMBALANGODAGE Hasini BERUWELAGE Madushika Dilrukshi MRI 0 9 6 ALLET Aurelie Marie Elisa CHAN-LAM Nicki Duration\* (minutes) 19 8 10 Longest rally (seconds) 119 119 48 Longest rally (strokes) 33 12 33 Average rally (seconds) 12 10 11 Average rally (strokes) 5 5 6 Shuttles used 4 1 3

Umpire: ISMAIL Nazib(BAN) Service Judge: ZUO Justin(NZL)

		LANGODAGE AGE Madushi			Aurelie Mar HAN-LAM Ni	
	Game 1	Game 2	Game 3	Game 1	Game 2	Game 3
Total points played	27	30		27	30	
Total points won	21	21		6	9	
Most consecutive points	5	6		1	2	
Match Points		1				
Game Points	1					
Points scored without service	5	6		5	6	
Points scored with service	16	15		1	3	
Biggest lead	15	12			2	
Biggest come back to win the game		2				
Service faults						
Penalties. Yellow / Red / Black Card (Score)						
Successful / Unsuccessful challenges	0/0	0/0		0/0	0/0	

1 BERUWELAGE Madushika Dilrukshi		AMBALANGODAGE Hasini	1						П		7	8							12	13	14	15	16	17					
	1	BERUWELAGE Madushika Dilrukshi			2	3	4	5	6					9	10	11										18	19	20	21
CHAN-LAM Nicki	'	ALLET Aurelie Marie Elisa								2							4	5											
		CHAN-LAM Nicki		1									3												6				

	AMBALANGODAGE Hasini	1						Τ		Т	6	7	' [8	3 9	1	0 1	112					14	15		Т	1	17	18 1	92	0 21
2	BERUWELAGE Madushika Dilrukshi					2	3	4	1 5	5			Т		Т	Т			13					7	16	П	T		Т	
2	ALLET Aurelie Marie Elisa						Ī	Т		4	1		T							6	7					9				
	CHAN-LAM Nicki		1	2	3			Т		Т			Т	T	Т			5						8						$\top$

#### NOTES

Match points will only be recorded as such, and not also as game points.

#### LEGEND



### **Badminton Women's Doubles**



Round of 16

#### **Results**

#### ONG R N/WONG J Y C (SGP) - REDDY NS/PONNAPPA A (IND) 18-21, 13-21

Court: 2				Match N	umber: WD720
Name	CGA Code Seed	Match	Game 1	Game 2	Game 3
ONG Ren-Ne WONG Jia Ying Crystal	SGP	0	18	13	
REDDY N. Sikki PONNAPPA Ashwini	IND (2)	2	21	21	
	Duration* (minutes)	37	17	18	
	Longest rally (seconds)	36	33	36	
	Longest rally (strokes)	35	35	35	
	Average rally (seconds)	12	12	13	
	Average rally (strokes)	9	9	10	
	Shuttles used	10	6	4	

Umpire: TAN AI TENG Kristil(MAS)

#### Service Judge:WONG David(MAS)

		ONG Ren-Ne IG Jia Ying C			EDDY N. Sik INAPPA Ash	
	Game 1	Game 2	Game 3	Game 1	Game 2	Game 3
Total points played	39	34		39	34	
Total points won	18	13		21	21	
Most consecutive points	3	2		2	4	
Match Points					1	
Game Points				2		
Points scored without service	11	9		11	9	
Points scored with service	7	4		10	12	
Biggest lead	2	2		4	8	
Biggest come back to win the game				2	2	
Service faults						
Penalties. Yellow / Red / Black Card (Score)						
Successful / Unsuccessful challenges	0/0	0/0		0/0	0/0	

	ONG Ren-Ne		1							- [	3	4							8									13						15	16								1	8	٦
1	WONG Jia Ying Crystal						2							5	6	7					9	1	0 1	1	12					14	ŀ	Τ	T				Τ		T	17					٦
'	REDDY N. Sikki	1						5	6	6							8	9				Т		Т		11	12				14	4 1	5				Τ		1		19	20	0		٦
	PONNAPPA Ashwini			2	3	4		Т					7							10	)	Τ		Т					13			Τ	T			16	3 1	7 1	18					2	1
				_			_	•													•										_		_									_			_
	ONG Ren-Ne	П			2	3	4		Τ	Т	П		6					П	П		8	Т		Т			Т	11			Г	Τ	Т			Г	Т	Т							
1	WONG Jia Ying Crystal	1					Т	Т	T	1	5							П	7		П	Т	(	9 /	10		T					Τ	T		12	13	3	T							
4	REDDY N. Sikki	1					T	3	. 4	4				6	7	8	9	10				1:	2	T		T	T		15	16	1	7 1	8	19			T	T	╗						
1	INEDD I IV. OIKKI																																												

NOTES

Match points will only be recorded as such, and not also as game points.



### **Badminton Women's Doubles** Quarterfinals



#### **Results**

#### MAPASA S/SOMERVILLE G (AUS) - CHEAH S/LAI SJ (MAS) 21-15, 21-16

Court: 1 Match Number: WD721

Court. 1				IVIALCII IV	uniber. WD72
Name	CGA Code Seed	Match	Game 1	Game 2	Game 3
MAPASA Setyana SOMERVILLE Gronya	AUS (1)	2	21	21	
CHEAH Soniia LAI Shevon Jemie	MAS	0	15	16	
	Duration* (minutes)	36	15	20	
	Longest rally (seconds)	34	32	34	
	Longest rally (strokes)	41	36	41	
	Average rally (seconds)	8	7	9	
	Average rally (strokes)	8	8	9	
	Shuttles used	10	5	5	

Umpire: BARVE Sudip(IND) Service Judge: MUKHERJEE Bikash (NZL)

		APASA Setya ERVILLE G		_	CHEAH Sonii I Shevon Jer	
	Game 1	Game 2	Game 3	Game 1	Game 2	Game 3
Total points played	36	37		36	37	
Total points won	21	21		15	16	
Most consecutive points	5	3		4	3	
Match Points		1				
Game Points	6					
Points scored without service	7	8		6	8	
Points scored with service	14	13		9	8	
Biggest lead	10	7		2	1	
Biggest come back to win the game	2	1				
Service faults						
Penalties. Yellow / Red / Black Card (Score)						
Successful / Unsuccessful challenges	0/0	0/0		0/0	0/0	

	MAPASA Setyana SOMERVILLE Gronya			1	2	3		4	5	6		7	H	8	9		10	11	12	13.1	14					15	16	17	18	19	20						21
1	CHEAH Soniia LAI Shevon Jemie	1	2	Ė	_	Ĭ	3	L		F	1	Ĺ	5	L		6			-			7	8	9	10		1	1				11	12	13	14		
	LAI Onevon Jenne	יו	~	l	1		1	1		1	4	٠ ا	-		1	10			- 1	- 1		- 1					- 1			- 1			14		ודיו	10	
	MAPASA Setyana	<u>                                     </u>	1	2		 T	 	T	4	5		Т	<u> </u>	 T	 	U	9	10	11	_ T	_ 	 				_ 	_ _		16	17	18		14	10		10	
2		L.	1	2		3		F	4	5		6	7	8		0	9	10	11	+	_  -	12	13	14	15	_	+		16	17			14		1-1		20

**NOTES** 

Match points will only be recorded as such, and not also as game points.

WD Women's Doubles Includes breaks during and between games





# Badminton Women's Doubles Quarterfinals



#### Results

## SMITH L/WALKER S (ENG) - HENDAHEWA TP/SIRIMANNAGE K (SRI) 21-12, 21-16

Court: 2 Match Number: WD722 CGA Game 2 Name Seed Match Game 1 Game 3 Code ENG 2 21 21 **SMITH Lauren** (3) **WALKER Sarah** SRI 0 12 16 HENDAHEWA Thilini Pramodika SIRIMANNAGE Kavidi Duration\* (minutes) 33 14 17 Longest rally (seconds) 38 38 26 Longest rally (strokes) 40 40 25 Average rally (seconds) 11 11 11 Average rally (strokes) 9 9 9 Shuttles used 7 3 4

Umpire: BHATT Jiten(AUS) Service Judge: HOARE Kelly(AUS)

	_	MITH Laure			EWA Thilini I MANNAGE I	
	Game 1	Game 2	Game 3	Game 1	Game 2	Game 3
Total points played	33	37		33	37	
Total points won	21	21		12	16	
Most consecutive points	4	3		3	1	
Match Points		1				
Game Points	1					
Points scored without service	8	13		7	13	
Points scored with service	13	8		5	3	
Biggest lead	9	5			2	
Biggest come back to win the game		2				
Service faults	1					
Penalties. Yellow / Red / Black Card (Score)						
Successful / Unsuccessful challenges	0/0	0/0		0/0	0/0	

12 17 18 19 20
14440
7 8 9 10

	SWITH Lauren				<b>4</b>	- 1						1	/	1 1				9			1	1 1	4				- [1	4		1			18 18	1	1 1		
2	WALKER Sarah		1					3	4	5	6					8			1	0		T		1:	3				15	16	17				20	21	
	HENDAHEWA Thilini Pramodika			2								5					8			1	0				1	21						15					
	SIRIMANNAGE Kavidi	1				3	4							6	7				9			Т	1	1	Τ			14	1					16	П	$\Box$	

#### NOTES

Match points will only be recorded as such, and not also as game points.

#### LEGEND



# Badminton Women's Doubles Quarterfinals



#### **Results**

#### CHOW MK/HOO V (MAS) - BIRCH C/PUGH J (ENG) 21-11, 21-6

Court: 2 Match Number: WD723 CGA Game 2 Name Seed Match Game 1 Game 3 Code MAS 2 21 21 **CHOW Mei Kuan HOO Vivian** ENG 0 11 6 (4) BIRCH Chloe **PUGH Jessica** Duration\* (minutes) 37 19 17 Longest rally (seconds) 58 51 58 Longest rally (strokes) 56 52 56

14

12

15

Umpire: TURNER David(AUS)

#### Service Judge:SPEIGHT Gail(AUS)

15

13

6

13

12

9

		HOW Mei Ku HOO Vivian			BIRCH Chloe PUGH Jessic	-
	Game 1	Game 2	Game 3	Game 1	Game 2	Game 3
Total points played	32	27		32	27	
Total points won	21	21		11	6	
Most consecutive points	5	8		1		
Match Points		1				
Game Points	2					
Points scored without service	8	6		7	6	
Points scored with service	13	15		4		
Biggest lead	10	15		1		
Biggest come back to win the game	1					
Service faults						
Penalties. Yellow / Red / Black Card (Score)						
Successful / Unsuccessful challenges	0/0	0/0		0/0	0/0	

1	CHOW Mei Kuan			2									8	9				Ι	I							16	17	7 1	8	I		Ι	Ι	21
1	HOO Vivian	1					3	4	5	6	7				1		10	0 1	1 1	12	13	14	15								1	92	0	
'	BIRCH Chloe		1									4						Т		T				7	8		Г		Т			Т	1	1
	PUGH Jessica				2	3									5	6		Γ		T									9	) 10	0	T		

Average rally (seconds)

Average rally (strokes)

Shuttles used

	CHOW Mei Kuan			2	3	4	5	6	7	8	9	10				12			Т				18	П		Т	٦
١,	HOO Vivian	1												11			П	13 1	4	151	16 17			·	192	20 2	1
-	BIRCH Chloe												2				4		T					6		T	٦
	PUGH Jessica		1												3							5		T			٦

#### NOTES

Match points will only be recorded as such, and not also as game points.

#### LEGEND



# Badminton Women's Doubles Quarterfinals



#### **Results**

## AMBALANGODAGE H/BERUWELAGE MD (SRI) - **REDDY NS/PONNAPPA A (IND)**11-21, 13-21

Court: 2 Match Number: WD724

Name CGA Sood Match Game 1 Game 2 Game 3

Name	CGA Code	Seed	Match	Game 1	Game 2	Game 3
AMBALANGODAGE Hasini BERUWELAGE Madushika Dilrukshi	SRI		0	11	13	
REDDY N. Sikki PONNAPPA Ashwini	IND	(2)	2	21	21	
	Duration* (n	ninutes)	27	12	14	
	Longest rally (se	econds)	40	40	39	
	Longest rally (	strokes)	37	37	33	
	Average rally (se	econds)	10	10	11	
	Average rally (	strokes)	7	7	7	
	Shuttl	es used	10	4	6	

Umpire: TAYLOR Susan(AUS)

Service Judge: ROBERTSON Kamasha (TTO)

		LANGODAGE .AGE Madushi			EDDY N. Sik INAPPA Ash	
	Game 1	Game 2	Game 3	Game 1	Game 2	Game 3
Total points played	32	34		32	34	
Total points won	11	13		21	21	
Most consecutive points	2	1		5	3	
Match Points					1	
Game Points				1		
Points scored without service	9	11		9	11	
Points scored with service	2	2		12	10	
Biggest lead				10	8	
Biggest come back to win the game						
Service faults						
Penalties. Yellow / Red / Black Card (Score)						
Successful / Unsuccessful challenges	0/0	0/0		0/0	0/0	

	AMBALANGODAGE Hasini	Γ	Π	1					3						5									7					9	10	1	1		Т	7
1	BERUWELAGE Madushika Dilrukshi						2						4							T		6					8			П		Т		T	7
'	REDDY N. Sikki	1	2				Π.	4						8						T			15					18	4	П		Т		T	7
l .	PONNAPPA Ashwini			1	3	2		$\neg$		5	6	7				a	10	111	1 12	2 4	2 4	4			16	17			т	т	Т	1	9	02	<b>ā</b>
	I OIIIAI I AASIIWIIII	1			١,	, I	- 1	- 1		J	١.		1	1	1	9	10	7 '	1 14	4 '	911	*			10				1		1		92	4	•
	I ONIAL I A ASIIWIII	_	_		1.			_	_	J		'		_		9	10	' '	1 14	4 1	911	*		_	10	'''		<u> </u>	_		_	١.	92	<u> </u>	<u>"</u>
	AMBALANGODAGE Hasini	 	 	1	T	, T	<u> </u>	_ Т		J		4	<u> </u>	Г	<u> </u>	6		, · 	<u>п</u>	<b></b>		• 	 	 			11		L T	<u>├</u>	T	_	3	<u>ч</u> Т	<u>.</u> T
		F	<u> </u>	1	 	, 		2	3	3		4	F	5	F			7		_		•  -	F	9	10		11		12		F	_		<u> </u>	<u>.</u> _
2	AMBALANGODAGE Hasini	1	2	1			1	2	3	5	6	4	F	5	8		10	7	10	1		1	-	9			11		12	_	31	1		<u> </u>	<u>.</u>

NOTES

Match points will only be recorded as such, and not also as game points.

LEGEND



#### Carrara Sports Hall 2

SAT 14 APR 2018

## Badminton Women's Doubles



#### Semifinals

#### **Results**

## MAPASA S/SOMERVILLE G (AUS) - **SMITH L/WALKER S (ENG)** 15-21, 15-21

Court: 1					Match N	umber: WD725
Name	CGA Code S	eed	Match	Game 1	Game 2	Game 3
MAPASA Setyana SOMERVILLE Gronya	AUS (	(1)	0	15	15	
SMITH Lauren WALKER Sarah	ENG (	(3)	2	21	21	
	Duration* (minu	utes)	45	21	23	
	Longest rally (seco	nds)	57	57	37	
	Longest rally (stro	kes)	56	56	38	
	Average rally (seco	nds)	11	11	11	
	Average rally (stro	kes)	10	10	10	
	Shuttles	used	13	8	5	

Umpire: GUBB Trish(NZL)

Service Judge:SEMUGABI Harriet(UGA)

			_		
Game 1	Game 2	Game 3	Game 1	Game 2	Game 3
36	36		36	36	
15	15		21	21	
2	4		4	5	
				1	
			1		
8	8		8	8	
7	7		13	13	
2	5		7	6	
			2	5	
0/0	0/0		0/0	1/0	
	SOM Game 1 36 15 2 8 7 2	SOMERVILLE Gr Game 1	36 36 15 15 2 4 8 8 7 7 2 5	SOMERVILLE Gronya         W           Game 1         Game 2         Game 3         Game 1           36         36         36           15         15         21           2         4         4           8         8         8           7         7         13           2         5         7           2         2	SOMERVILLE Gronya         WALKER Sara           Game 1         Game 2         Game 3         Game 1         Game 2           36         36         36         36         36           15         15         21         21         21           2         4         4         5           1         1         1         1           8         8         8         8           7         7         13         13           2         5         7         6           2         5         5

	MAPASA Setyana		1	2	3	3		Τ				5	5							7	1					10	11	12								Т	Т		
1	SOMERVILLE Gronya						4	П		Τ				6			П						8	9										1:	3 1	4 1	15		
l '	SMITH Lauren	1						3	3 4		5 6	1			8	9	10	11	1 1:	2			П		14											T	2	20 2	21
	WALKER Sarah					2	2			T		Т	7	T					Τ		1	3	T			T			15	16	17	18	19	)	Т	T	T		
		•	•	•	•									•	•	•	•	•														•	•	•					_
	MAPASA Setyana			2	3	3		Т	Т	Т	Т	Τ	Т	9	Τ		Γ		T	Т	1	111	12	13				П	П				Г	1:	5	Т	1	Т	
	MAPASA Setyana SOMERVILLE Gronya	1		2	3	3	Ŧ		1 5	. 6	3 7	8	3	9	F	10		F		-	1	1 ′	12 ′	13	-	4	14							1:	5	Ŧ	+	-	
2		1		2	3	3 2	2 3	+	1 5	(	3 7	8	3	9	5	10	)				1	1 1	12 ′		10	11	14							1:	Ì	8 1	192	202	21

NOTES

Match points will only be recorded as such, and not also as game points.

LEGEND



SAT 14 APR 2018

## **Badminton Women's Doubles**



#### **Semifinals**

#### **Results**

CHOW MK/HOO V (MAS) - REDDY NS/PONNAPPA A (IND) 17-21, 21-15, 21-4

Court: 2					Match N	umber: WD726
Name	CGA	Seed	Match	Game 1	Game 2	Game 3

Name	CGA Code Seed	Match	Game 1	Game 2	Game 3
CHOW Mei Kuan HOO Vivian	MAS	2	17	21	21
REDDY N. Sikki PONNAPPA Ashwini	IND (2)	1	21	15	4
	Duration* (minutes)	71	24	26	18
	Longest rally (seconds)	53	32	47	53
	Longest rally (strokes)	55	33	47	55
	Average rally (seconds)	13	13	13	14
	Average rally (strokes)	12	12	12	13
	Shuttles used	19	5	8	6

Umpire: de ALWIS EDIRISINGHE Lakpriya(SRI)

Service Judge:ZUO Justin(NZL)

		HOW Mei Ku HOO Vivian			EDDY N. Sil NNAPPA Ash	
	Game 1	Game 2	Game 3	Game 1	Game 2	Game 3
Total points played	38	36	25	38	36	25
Total points won	17	21	21	21	15	4
Most consecutive points	3	2	13	4	2	
Match Points			1			
Game Points		1		1		
Points scored without service	10	11	4	10	10	4
Points scored with service	7	10	17	11	5	
Biggest lead	6	6	17	4	1	
Biggest come back to win the game		1		6		
Service faults		1			2	
Penalties. Yellow / Red / Black Card (Score)						
Successful / Unsuccessful challenges	0/0	0/0	0/0	0/0	0/0	0/0

	CHOW Mei Kuan	Г			3	4				Π		Т	Τ	9	10		Т	Τ		Τ	Τ	12	213						15	1			$\exists$	Т	$\top$	17	<b>7</b> T	$\neg$
1	HOO Vivian	1	2						5	6	7	8	T					T	11	1						14				T	16		┪	T	$\top$	1	П	
'	REDDY N. Sikki						2	3								5	6	7	'		Т			10	11				-	14			П		$\Box$		20	21
	PONNAPPA Ashwini			1									4	1						8	9						12	13				15	16	17	181	9		

	CHOW Mei Kuan				4	ı					6							9					13	14				16	17	18			٦
1 2	HOO Vivian	1	2	3		Т	Т	5					7	8					1	101	111	12				1	5	П			19	202	1
-	REDDY N. Sikki					2	3					6							10						12	13				15	5		٦
	PONNAPPA Ashwini				1				4	5					7	8	9	T				11					14	1					٦

	CHOW Mei Kuan			2	3	4	5				7															
۰	HOO Vivian	1					П		6				8	9	10	11	12	13	14	15	16	17	18	19	20	21
3	REDDY N. Sikki							2				4													П	
	PONNAPPA Ashwini		1							3																

#### NOTES

Match points will only be recorded as such, and not also as game points.



#### Carrara Sports Hall 2

SAT 14 APR 2018

# Badminton Women's Doubles Bronze Medal Match



#### **Results**

## MAPASA S/SOMERVILLE G (AUS) - REDDY NS/PONNAPPA A (IND) 19-21, 19-21

Court: 1	Match Number: WD727

Name	CGA Code S	eed	Match	Game 1	Game 2	Game 3
MAPASA Setyana SOMERVILLE Gronya	AUS	(1)	0	19	19	
REDDY N. Sikki PONNAPPA Ashwini	IND	(2)	2	21	21	
	Duration* (min	utes)	48	23	24	
	Longest rally (second	onds)	45	45	42	
	Longest rally (stro	okes)	51	51	47	
	Average rally (seco	onds)	9	10	9	
	Average rally (stre	okes)	8	9	8	
	Shuttles	used	15	6	9	

Umpire: VAN-DER-MERWE Andre(RSA)

#### Service Judge:SOOKDEO Shaun(TTO)

		APASA Setya IERVILLE GI			EDDY N. Sil NAPPA Ash	
	Game 1	Game 2	Game 3	Game 1	Game 2	Game 3
Total points played	40	40		40	40	
Total points won	19	19		21	21	
Most consecutive points	1	4		3	2	
Match Points					1	
Game Points				3		
Points scored without service	12	13		12	13	
Points scored with service	7	6		9	8	
Biggest lead	2	5		4	2	
Biggest come back to win the game				2	5	
Service faults	2				2	
Penalties. Yellow / Red / Black Card (Score)						
Successful / Unsuccessful challenges	0/0	0/1		0/0	0/0	

	MAPASA Setyana	1							4	5	I						7	7 8	3	Ι					10				L		13	14								1	17		$\perp$		
1	SOMERVILLE Gronya			2		3									6		1						9					11	1 12	2	i l						15	5 10	6			1	18 1	19	
'	REDDY N. Sikki			T	T	2	2	3			T	T	T			7	T		T	T		T		11					T	14	П				T			Т	1	19	T	T	T	2	21
	PONNAPPA Ashwini		1				П	П			4	4 5	5	6			Т		8	3 9	) 1	10				12	13		Т	T			15	16	17	118	3		T		1	20			٦
					_											_	_	_										_			_			_			_	•							_
	MAPASA Setyana	1	2	3	3 4	4   5	5	1			Ť		T	7		Γ	T	-	)	Ť	T	_ _	1	11				Г	Т	13			Γ			16	5	T	Ť	1	18	19	Ŧ	Ť	_
2	MAPASA Setyana SOMERVILLE Gronya	1	2	3	3 4	4 5	5	_ 			6	3	1	7		8	I	9	)	Ŧ	Ţ	10	1	11				12	<u></u>	13	Н		14	15		16	S .	1	7	1	18	19	Ŧ	Ī	7
2		1	2	3	3 4	4 5	5	1	2	3	_	ŝ	1	7	5	8		9	7	7 8	, 3	10			10	11	12	12	2		14		14	15	5	16	17	11	7	1	18		192	20 2	

#### NOTES

Match points will only be recorded as such, and not also as game points.

#### LEGEND



#### Carrara Sports Hall 2

SUN 15 APR 2018

### Badminton Women's Doubles Gold Medal Match



#### **Results**

#### SMITH L/WALKER S (ENG) - CHOW MK/HOO V (MAS) 12-21, 12-21

Court: 1 Match Number: WD728

Name	CGA Code Seed	Match	Game 1	Game 2	Game 3
SMITH Lauren WALKER Sarah	ENG (3)	0	12	12	
CHOW Mei Kuan HOO Vivian	MAS	2	21	21	
	Duration* (minutes)	44	21	21	
	Longest rally (seconds)	53	53	40	
	Longest rally (strokes)	48	48	38	
	Average rally (seconds)	16	16	16	
	Average rally (strokes)	13	14	13	
	Shuttles used	11	7	4	

Umpire: BARVE Sudip(IND) Service Judge: TAYLOR Susan(AUS)

	_	SMITH Laure ALKER Sara			HOW Mei Ku HOO Vivian	
	Game 1	Game 2	Game 3	Game 1	Game 2	Game 3
Total points played	33	33		33	33	
Total points won	12	12		21	21	
Most consecutive points	2	2		5	4	
Match Points					1	
Game Points				3		
Points scored without service	7	8		8	8	
Points scored with service	5	4		13	13	
Biggest lead				10	11	
Biggest come back to win the game						
Service faults						
Penalties. Yellow / Red / Black Card (Score)						
Successful / Unsuccessful challenges	0/0	0/1		0/0	0/0	

	SMITH Lauren							Τ			4					Τ	6	3											8	9	10		Γ					
1	WALKER Sarah					1	2	3					5			Т										7	T								1	11	12	
l '	CHOW Mei Kuan							Τ		5				7	8	9	)	T							Т	1	161	17						Τ				21
	HOO Vivian	1	2	3	4			T		T		6				T		1	10	11	12	1:	3 1	41	5		T	T				18	19	92	20	T		П
	•		•	•	_	•		_					•	•	•							•	•										•					_
	SMITH Lauren	Г	1	Т	Т	Г	Т	Τ		Т			Г		Т	T3	3	Т	П			Γ	Τ		Т	1	7	Т			9			Τ	Т	1	П	$\neg$
2	SMITH Lauren WALKER Sarah	F	1	H			H	F	1	2			F	F	F	3	3	-	4		4	5	6	i I	Ŧ	1	7	1	8		9		10	0 1	11	12	4	-
			1	2	3	4	5	. 6		2						3		2 1	13	14		5	6	i			1	17	8		9	19	1(	0 1	11	12		

#### NOTES

Match points will only be recorded as such, and not also as game points.

#### LEGEND






## Badminton Women's Doubles



#### Draw

#### As of 15 APR 2018



BDMWDOUBLES-----75 29.0

Report Created SUN 15 APR 2018 13:54





SUN 15 APR 2018

# Badminton Women's Doubles



## **Event Results Summary**

Rank	Name	CGA Code	BWF ID
1	CHOW Mei Kuan	MAS	12411
	HOO Vivian		54149
2	SMITH Lauren	ENG	80918
	WALKER Sarah		34240
3	PONNAPPA Ashwini	IND	49765
	REDDY N. Sikki		17515
4	MAPASA Setyana	AUS	77441
	SOMERVILLE Gronya		58488
5	BIRCH Chloe	ENG	50715
	PUGH Jessica		77018
5	CHEAH Soniia	MAS	18143
	LAI Shevon Jemie		56352
5	HENDAHEWA Thilini Pramodika	SRI	79705
	SIRIMANNAGE Kavidi		81158
5	AMBALANGODAGE Hasini	SRI	99312
	BERUWELAGE Madushika Dilrukshi		75683
9	HONDERICH Rachel	CAN	95664
	TSAI Kristen		72164
9	DEAN Alissa	FIJ	13538
	WHITESIDE Danielle		13992
9	JOHNSON Elena	GGY	15794
	le TISSIER Chloe		85171
9	ALLET Aurelie Marie Elisa	MRI	84390
	CHAN-LAM Nicki		73055
9	CHAMBERS Sinead	NIR	47135
	DARRAGH Rachael		80889
9	BUTLER-EMMETT Michelle	RSA	51535
	de VILLIERS Elsie		64861
9	MACPHERSON Julie	SCO	91715
	O'DONNELL Eleanor		79334
9	ONG Ren-Ne	SGP	58917
	WONG Jia Ying Crystal		58275
17	CHOO Leanne	AUS	33833
	VEERAN Renuga		15717
17	GIBSON Karyn	FIJ	96372
	WHITESIDE Andra		13993
17	MARCH Cheryl	FLK	83393
	MORRIS Zoe		62363
17	ATIPAKA Grace	GHA	87188
	MENSAH Gifty		69146
17	AMASAH Stella Koteikai	GHA	69869
	MIGBODZI Eyram		99823
17	CLAGUE Kimberley	IOM	77258
	MARRITT Cristen		62400



SUN 15 APR 2018

# Badminton Women's Doubles



### **Event Results Summary**

Rank	Name	CGA Code	BWF ID
17	BAILEY Alana	JAM	76027
	WYNTER Katherine		77611
17	DIXON Elise	JEY	61431
	TEMPLE REDSHAW Emily		90863
17	BASHIR Palwasha	PAK	75632
	SHAHZAD Mahoor		51218
17	AH WAN Juliette	SEY	10597
	CAMILLE Allisen		35438
17	SIAMUPANGILA Everlyn	ZAM	55777
	SIAMUPANGILA Ogar		51665
W/O	BANGI Shamim	UGA	83532
	NAKIYEMBA Aisha		66881

LEGEND W/O Walko

W/O Walkover





### **Badminton Women's Doubles**



#### **Tournament Statistics**

#### As of 15 APR 2018

Statistics	Round of 32	Round of 16	Quarterfinals	Semifinals	Finals	Total / Average
Number of matches	16	8	4	2	2	32
Number of games	24	16	8	5	4	57
Total points scored	768	505	268	171	146	1858
Total duration time (hours)	4:51	3:42	2:08	1:52	1:29	14:02
Average match duration (minutes)	28	29	33	58	46	26
Total shuttles used	63	68	42	32	26	231
Average shuttles used per match	5.7	8.5	10.5	16.0	13.0	7.2
Instant Review System (IRS)	5	0	0	1	2	8
Penalties (Yellow Card)	0	0	0	0	0	0
Penalties (Red Card)	0	0	0	0	0	0
Penalties (Black Card)	0	0	0	0	0	0
Longest match (minutes)	WD707 (68)	WD717 (55)	WD723 (37)	WD726 (71)	WD727 (48)	
Shortest match (minutes)	WD708 (16)	WD713 (18)	WD724 (27)	WD725 (45)	WD728 (44)	
Longest rally (seconds)	142	119	58	57	53	
Longest rally (strokes)	80	99	56	56	51	

NOTES
This output is updated only after the end of a round. Only valid and completed matches are counted.

LEGEND WD W

Women's Doubles





# Badminton Mixed Doubles



## **Entry List by Event**

As of 2 APR 2018

		As of 2 APR 2018		
World Ranking as of 29 Mar 2018	Name	CGA Code	BWF ID	Date of Birth
8	GOH Soon Huat LAI Shevon Jemie	MAS	92593 56352	27 JUN 1990 8 AUG 1993
10	ADCOCK Chris ADCOCK Gabrielle	ENG	70333 62844	27 APR 1989 30 SEP 1990
22	ELLIS Marcus SMITH Lauren	ENG	71349 80918	14 SEP 1989 26 SEP 1991
24	CHOPRA Pranaav REDDY N. Sikki	IND	57839 17515	6 SEP 1992 18 AUG 1993
25	HEE Yong Kai Terry TAN Wei Han	SGP	99181 59237	6 JUL 1995 16 JUL 1993
29	LANE Ben PUGH Jessica	ENG	76278 77018	13 JUL 1997 17 MAR 1997
37	SERASINGHE Sawan MAPASA Setyana	AUS	75157 77441	21 FEB 1994 15 AUG 1995
56	CHAN Peng Soon GOH Liu Ying	MAS	53142 53159	27 APR 1988 30 MAY 1989
57	RANKIREDDY Satwik PONNAPPA Ashwini	IND	72435 49765	13 AUG 2000 18 SEP 1989
108	DUNN Alexander O'DONNELL Eleanor	SCO	67922 79334	13 SEP 1998 1 SEP 1998
163	CHAMBERS Ciaran CHAMBERS Sinead	NIR	93832 47135	4 FEB 1994 1 FEB 1992
171	PAUL Georges Julien ALLET Aurelie Marie Elisa	MRI	64839 84390	7 JAN 1996 1 JUL 1997
172	DONKOR Emmanuel AMASAH Stella Koteikai	GHA	91881 69869	13 JAN 1994 3 JUL 1995
198	CAMPBELL Martin MACPHERSON Julie	sco	42181 91715	26 JUL 1990 17 NOV 1997
219	MULENGA Chongo SIAMUPANGILA Everlyn	ZAM	65857 55777	19 AUG 1998 26 FEB 1997
256	YAKURA Nyl TSAI Kristen	CAN	25322 72164	14 FEB 1993 11 JUL 1995
307	RICKETTS Samuel WYNTER Katherine	JAM	81655 77611	25 APR 1996 9 FEB 1996
369	MOLIA Burty GIBSON Karyn	FIJ	11587 96372	25 JUN 1976 30 JUL 1984
419	DIAS Sachin HENDAHEWA Thilini Pramodika	SRI	83966 79705	18 JUL 1996 18 SEP 1996





# Badminton Mixed Doubles



## **Entry List by Event**

As of 2 APR 2018

		As of 2 APR 2018		
World Ranking as of 29 Mar 2018	Name	CGA Code	BWF ID	Date of Birth
465	FONG Liam WHITESIDE Andra	FIJ	82767 13993	23 DEC 1999 6 DEC 1989
510	McNEE Anthony BAILEY Alana	JAM	89942 76027	14 AUG 1993 20 SEP 1999
510	KASIRYE Brian NAKIYEMBA Aisha	UGA	73671 66881	3 SEP 2001 14 MAY 1993
672	GHISLAIN Kervin CAMILLE Allisen	SEY	62026 35438	20 MAR 1992 26 JUN 1992
672	EKIRING Edwin BANGI Shamim	UGA	52645 83532	22 DEC 1983 6 JUL 1993
797	BAAH Michael Opoku ATIPAKA Grace	GHA	64194 87188	22 JUL 1996 31 DEC 1999
1031	HARDY Stuart le TISSIER Chloe	GGY	94271 85171	15 JAN 1989 9 JUL 1998
1063	LI Benjamin LI Jessica	IOM	98700 58802	6 JUL 1993 23 MAR 1998
1109	ALI Murad SHAHZAD Mahoor	PAK	78069 51218	7 APR 1991 17 OCT 1996
1557	TREBERT Jordan JOHNSON Elena	GGY	65051 15794	1 FEB 1997 2 NOV 1985
	YANG Brian LI Michelle	CAN	63122 84523	25 NOV 2001 3 NOV 1991
	LINDEMAN Ty TAM Brittney	CAN	63683 97087	15 AUG 1997 23 AUG 1997
	CLARK Douglas MARCH Cheryl	FLK	6621 83393	19 JUN 1977 31 AUG 1978
	ADEOYE Tobi MORRIS Zoe	FLK	68843 62363	27 NOV 1996 6 SEP 1998
	SAM Daniel MIGBODZI Eyram	GHA	82852 99823	7 JAN 1994 17 APR 1999
	AYITTEY Abraham MENSAH Gifty	GHA	80134 69146	22 OCT 1999 7 OCT 1998
	HUTCHINGS Alexander DIXON Elise	JEY	73581 61431	20 MAY 1991 9 SEP 1997
	BIGNELL Matthew TEMPLE REDSHAW Emily	JEY	99863 90863	12 NOV 1993 1 JUN 1993
	MUNGA Victor JOSEPH Mercy	KEN	14501 98243	11 DEC 1979 21 MAR 1992





# Badminton Mixed Doubles



## **Entry List by Event**

As of 2 APR 2018

World Ranking as of 29 Mar 2018	Name	CGA Code	BWF ID	Date of Birth
	LUBAH Aatish CHAN-LAM Nicki	MRI	66071 73055	3 NOV 1995 4 NOV 1991
	LEYDON-DAVIS Oliver LEYDON-DAVIS Susannah	NZL	27624 31647	10 MAY 1990 5 FEB 1992
	BHATTI Muhammad Irfan Saeed BASHIR Palwasha	PAK	95500 75632	18 NOV 1992 20 OCT 1987
	COETZER Cameron BUTLER-EMMETT Michelle	RSA	63623 51535	11 JUL 1995 4 MAR 1983
	von BODENSTEIN Bongani de VILLIERS Elsie	RSA	90977 64861	26 FEB 1997 11 MAR 1993
	VIJAYANATH Prakash SCHOLTZ Johanita	RSA	81606 75193	7 NOV 1994 25 JAN 2000
	MALCOUZANE Steve AH WAN Juliette	SEY	13083 10597	21 JUN 1982 29 APR 1981
	CHRISNANTA Danny Bawa WONG Jia Ying Crystal	SGP	66920 58275	30 DEC 1988 2 AUG 1999
	WONG Guang Liang Jason ONG Ren-Ne	SGP	97402 58917	3 AUG 1997 2 JUN 1997
	GOONETHILLEKA Buwaneka SIRIMANNAGE Kavidi	SRI	68845 81158	8 MAY 1996 27 SEP 1995
	MULENGA Kalombo SIAMUPANGILA Ogar	ZAM	55024 51665	28 DEC 2001 1 SEP 1988

Total of entries: 49



#### Carrara Sports Hall 2

TUE 10 APR 2018

# Badminton Mixed Doubles Round of 64



#### **Results**

## CHAMBERS C/CHAMBERS S (NIR) - CLARK D/MARCH C (FLK) Walkover

Court: 2				Match N	umber: XD901
Name	CGA Code Seed	Match	Game 1	Game 2	Game 3
CHAMBERS Ciaran CHAMBERS Sinead	NIR				
CLARK Douglas MARCH Cheryl	FLK				
	Duration* (minutes)				
	Longest rally (seconds)				
	Longest rally (strokes)				
	Average rally (seconds)				
	Average rally (strokes)				
	Shuttles used				

Umpire: VAN-DER-MERWE Andre(RSA)

Service Judge:BRAMLEY Richard(NZL)

		AMBERS Cia			LARK Dougl	
	Game 1	Game 2	Game 3	Game 1	Game 2	Game 3
Total points played						
Total points won						
Most consecutive points						
Match Points						
Game Points						
Points scored without service						
Points scored with service						
Biggest lead						
Biggest come back to win the game						
Service faults						
Penalties. Yellow / Red / Black Card (Score)						
Successful / Unsuccessful challenges						

NOTES

Match points will only be recorded as such, and not also as game points.

LEGEND



# Badminton Mixed Doubles Round of 64



#### **Results**

#### DONKOR/AMASAH (GHA) - FONG L/WHITESIDE A (FIJ) 20-22, 21-6, 21-12

Court: 3 Match Number: XD902

				uniber. Abou
CGA Code Seed	Match	Game 1	Game 2	Game 3
GHA	2	20	21	21
FIJ	1	22	6	12
Duration* (minutes)	38	14	9	12
Longest rally (seconds)	30	30	29	25
Longest rally (strokes)	32	32	28	28
Average rally (seconds)	9	9	9	9
Average rally (strokes)	7	7	7	7
Shuttles used	7	3	2	2
	Code GHA  FIJ  Duration* (minutes) Longest rally (seconds) Longest rally (strokes) Average rally (strokes) Average rally (strokes)	Code   Seed   Match	Code         Seed         Match         Game 1           GHA         2         20           FIJ         1         22           Duration* (minutes)         38         14           Longest rally (seconds)         30         30           Longest rally (strokes)         32         32           Average rally (seconds)         9         9           Average rally (strokes)         7         7	CGA Code         Seed         Match         Game 1         Game 2           GHA         2         20         21           FIJ         1         22         6           Duration* (minutes)         38         14         9           Longest rally (seconds)         30         30         29           Longest rally (strokes)         32         32         28           Average rally (seconds)         9         9         9           Average rally (strokes)         7         7         7

Umpire: TURNER David(AUS)

Service Judge:ISMAIL Nazib(BAN)

		IKOR Emma AH Stella K			FONG Liam	
	Game 1	Game 2	Game 3	Game 1	Game 2	Game 3
Total points played	42	27	33	42	27	33
Total points won	20	21	21	22	6	12
Most consecutive points	3	6	4	3		2
Match Points			2			
Game Points	2	2		1		
Points scored without service	10	7	9	10	6	9
Points scored with service	10	14	12	12		3
Biggest lead	2	15	9	3		2
Biggest come back to win the game			2	2		
Service faults						
Penalties. Yellow / Red / Black Card (Score)						
Successful / Unsuccessful challenges	0/0	0/0	0/0	0/0	0/0	0/0

	DONKOR Emmanuel		1		Т	Τ	Т		Т		5	6				Т		В	9 /	10			Т	Т		1:	3	Г	Τ	Т	Т			18	19					П
1	AMASAH Stella Koteikai					2	, , ,	4								7					1	1 1	2	T				14	41	5 1	61	7					20			
'	FONG Liam			3	4	ī							7	8	9					1	1		Τ				1				Т					18				
	WHITESIDE Andra	1	2						5	6						1	0						1	2	131	4						1	61	7			1	192	0 21	22

		DONKOR Emmanuel	1	2	3	4	5	Г									13	14	15				17				2	21
١.	2	AMASAH Stella Koteikai							6	7	8	9	10	11	12						16		$\Box$	-	18 1	9 20		
'	_	FONG Liam						1												3			П	5				П
		WHITESIDE Andra														2						4					6	٦

	DONKOR Emmanuel						3	4	5								11	12		П		П	15	Т	Τ		Т		Г	19	20		
١,	AMASAH Stella Koteikai			1	2						6	7	8	9	10					13	14			Т		10	6 17	118	3				21
3	FONG Liam					3										5						7							11				
	WHITESIDE Andra	1	2							4									6				8	3 6	10	)						12	

#### NOTES

Match points will only be recorded as such, and not also as game points.

#### LEGEND





TUE 10 APR 2018





#### **Results**

## RANKIREDDY S/PONNAPPA A (IND) - HARDY S/Ie TISSIER C (GGY) 21-9, 21-5

Court: 1 Match Number: XD903

Court. 1				IVIALCII IV	uilibei. ADSUS
Name	CGA Code Seed	Match	Game 1	Game 2	Game 3
RANKIREDDY Satwik PONNAPPA Ashwini	IND	2	21	21	
HARDY Stuart le TISSIER Chloe	GGY	0	9	5	
	Duration* (minutes)	22	10	10	
	Longest rally (seconds)	25	25	25	
	Longest rally (strokes)	26	26	14	
	Average rally (seconds)	7	7	7	
	Average rally (strokes)	5	5	5	
	Shuttles used	5	2	3	

Umpire: SPEIGHT Gail(AUS) Service Judge: SAIRALLY Yassan(MRI)

		KIREDDY Sa INAPPA Ash			HARDY Stua TISSIER Ch	-
	Game 1	Game 2	Game 3	Game 1	Game 2	Game 3
Total points played	30	26		30	26	
Total points won	21	21		9	5	
Most consecutive points	6	9		1	1	
Match Points		1				
Game Points	3					
Points scored without service	7	3		7	3	
Points scored with service	14	18		2	2	
Biggest lead	13	16		1		
Biggest come back to win the game	1					
Service faults	1			1		
Penalties. Yellow / Red / Black Card (Score)						
Successful / Unsuccessful challenges	0/0	0/0		0/0	0/0	

	RANKIREDDY Satwik		1	2	3	4				6											14	15	16	17						2
1	PONNAPPA Ashwini							5					7	8	9	10	11	12	13	3						18	19	20		
' '	HARDY Stuart						2				4	5													7					
	le TISSIER Chloe	1							3											6									8	9

	RANKIREDDY Satwik													11	12										19	20	21
2	PONNAPPA Ashwini	1	2	3	4	5	6	7	8	9	10						13	14	15	16	17	18					
_	HARDY Stuart															3										П	٦
	le TISSIER Chloe											1	2										4	5			٦

#### NOTES

Match points will only be recorded as such, and not also as game points.

#### LEGEND





TUE 10 APR 2018





#### Results

#### COETZER C/BUTLER-EMMETT M (RSA) - LUBAH A/CHAN-LAM N (MRI) 18-21, 21-15, 21-10

Court: 3 Match Number: XD904 CGA Name Seed Match Game 1 Game 2 Game 3 Code RSA 2 18 21 21 **COETZER Cameron BUTLER-EMMETT Michelle** MRI 15 10 1 21 LUBAH Aatish CHAN-LAM Nicki Duration\* (minutes) 37 12 11 11 20 Longest rally (seconds) 24 24 22 Longest rally (strokes) 26 23 22 26 7 7 7 Average rally (seconds) 8 7 Average rally (strokes) 6 6 6 Shuttles used 7 2 3 2

Umpire: MARTIN Kelvin(BAR) Service Judge: SPEIGHT Gail(AUS)

		ETZER Came		_	UBAH Aatis HAN-LAM Ni	
	Game 1	Game 2	Game 3	Game 1	Game 2	Game 3
Total points played	39	36	31	39	36	31
Total points won	18	21	21	21	15	10
Most consecutive points	5	3	3	2	4	1
Match Points			2			
Game Points		6		1		
Points scored without service	12	10	9	13	9	9
Points scored with service	6	11	12	8	6	1
Biggest lead		10	11	6		
Biggest come back to win the game						
Service faults						
Penalties. Yellow / Red / Black Card (Score)						
Successful / Unsuccessful challenges	0/0	0/0	0/0	0/0	0/0	0/0

		COETZER Cameron		1					3	4			ΙI		6					8				1	0			12	. 1									
	1	BUTLER-EMMETT Michelle			1	2							5				7						9	Т		11	1		П	131	14 1	5 1	16	17	18			1
	'	LUBAH Aatish	1				3 4	5						8			-	10 1	1 12	2			1	5			17		$\Box$	T			$\Box$		1	192	0 21	
		CHAN-LAM Nicki		2	2						6	7				9					13	14			16	ô			18	$\Box$			$\Box$					
- [		COETZED Camoron	4	2 3	,						0						40	44				4 4				1	40	40	20		$\neg$		$\neg$					

	COETZER Cameron	1	2	3							8						10	11			1	4					18	19	20			$\Box$		
١,	BUTLER-EMMETT Michelle					4	5	6	7					9						13			15	16	17							П		21
1	LUBAH Aatish				1							3	4						7			9							1	1 1	2 13	3 14	15	
	CHAN-LAM Nicki								T	2					5	6				8	3					10				Т		$\Box$		$\neg$

	COETZER Cameron			Г	3	4	5			Т	7	8		Г				11	12	13				15	16					Т	21	1
,	BUTLER-EMMETT Michelle	1	2		Т		Т		6	Т					9	10						14					17	18	19	20		1
3	LUBAH Aatish			1	Т					3							6						8							7	10	1
	CHAN-LAM Nicki							2					4	5							7					9						1

#### NOTES

Match points will only be recorded as such, and not also as game points.

#### LEGEND



# Badminton Mixed Doubles Round of 64



#### **Results**

ALI M/SHAHZAD M (PAK) - CAMPBELL M/MACPHERSON J (SCO) 5-21, 6-21

Court: 2				Match N	umber: XD905
Name	CGA Code Seed	Match	Game 1	Game 2	Game 3
ALI Murad SHAHZAD Mahoor	PAK	0	5	6	
CAMPBELL Martin MACPHERSON Julie	sco	2	21	21	
	Duration* (minutes)	20	9	9	
	Longest rally (seconds)	29	29	26	
	Longest rally (strokes)	33	33	24	
	Average rally (seconds)	7	8	7	
	Average rally (strokes)	6	7	6	
	Shuttles used	5	2	3	

Umpire: ROBERTSON Kamasha(TTO)

Service Judge:HOARE Kelly(AUS)

	SH	ALI Murad AHZAD Mah	ioor		MPBELL Ma	
	Game 1	Game 2	Game 3	Game 1	Game 2	Game 3
Total points played	26	27		26	27	
Total points won	5	6		21	21	
Most consecutive points		1		5	7	
Match Points					1	
Game Points				1		
Points scored without service	5	4		6	4	
Points scored with service		2		15	17	
Biggest lead				16	15	
Biggest come back to win the game						
Service faults						
Penalties. Yellow / Red / Black Card (Score)						
Successful / Unsuccessful challenges	0/0	0/0		0/0	0/0	

	ALI Murad			1							3												5					
1	SHAHZAD Mahoor							2										4				П						
'	CAMPBELL Martin				3	4	5					8	9	10	11	12	2 13					T		18	19	20	21	
	MACPHERSON Julie	1	2						6	7									14	15	161	17						
			-			_	_	_			-	_	_	_	_	_	_									_		
	ALI Murad	T	T		1	2	_	 		_		_		_		 	<u> </u>	 	4							 		_
		F	-  -	F	1	2				3									4			1			5	6		_
2	ALI Murad				1	2	4	5	6	-										15	161	17	18	19		6		_

NOTES

Match points will only be recorded as such, and not also as game points.

LEGEND



TUE 10 APR 2018

# Badminton Mixed Doubles Round of 64



#### **Results**

## MUNGA V/JOSEPH M (KEN) - **DUNN A/O'DONNELL E (SCO)**Walkover

Court: 2				Match N	umber: XD906
Name	CGA Code Seed	Match	Game 1	Game 2	Game 3
MUNGA Victor JOSEPH Mercy	KEN				
DUNN Alexander O'DONNELL Eleanor	sco				
	Duration* (minutes)				
	Longest rally (seconds)				
	Longest rally (strokes)				
	Average rally (seconds)				
	Average rally (strokes)				
	Shuttles used				

Umpire: MUKHERJEE Bikash(NZL) Service Judge: SEMUGABI Harriet(UGA)

		MUNGA Victo OSEPH Mer			JNN Alexand ONNELL Ele	
	Game 1	Game 2	Game 3	Game 1	Game 2	Game 3
Total points played						
Total points won						
Most consecutive points						
Match Points						
Game Points						
Points scored without service						
Points scored with service						
Biggest lead						
Biggest come back to win the game						
Service faults						
Penalties. Yellow / Red / Black Card (Score)						
Successful / Unsuccessful challenges						

NOTES

Match points will only be recorded as such, and not also as game points.

LEGEND



#### Carrara Sports Hall 2

TUE 10 APR 2018

# Badminton Mixed Doubles Round of 64



#### **Results**

## PAUL GJ/ALLET AME (MRI) - BHATTI MIS/BASHIR P (PAK) 18-21, 21-17, 21-19

Court: 1 Match Number: XD907

Court: 1				Match N	umber: AD907
Name	CGA Code Seed	Match	Game 1	Game 2	Game 3
PAUL Georges Julien ALLET Aurelie Marie Elisa	MRI	2	18	21	21
BHATTI Muhammad Irfan Saeed BASHIR Palwasha	PAK	1	21	17	19
	Duration* (minutes)	40	11	11	15
	Longest rally (seconds)	28	12	11	28
	Longest rally (strokes)	32	15	11	32
	Average rally (seconds)	5	5	5	5
	Average rally (strokes)	4	4	4	5
	Shuttles used	10	3	4	3

Umpire: MUKHERJEE Bikash(NZL)

Service Judge:SEMUGABI Harriet(UGA)

		L Georges J Aurelie Mar			luhammad Ir SHIR Palwa	
	Game 1	Game 2	Game 3	Game 1	Game 2	Game 3
Total points played	39	38	40	39	38	40
Total points won	18	21	21	21	17	19
Most consecutive points	4	4	2	3	2	3
Match Points			1			
Game Points		2		1		
Points scored without service	10	11	12	10	10	12
Points scored with service	8	10	9	11	7	7
Biggest lead	7	5	2	3	3	5
Biggest come back to win the game		3	5	7		
Service faults	1				3	2
Penalties. Yellow / Red / Black Card (Score)						
Successful / Unsuccessful challenges	0/0	0/0	0/1	0/2	0/0	0/0

	PAUL Georges Julien				Г		Т	5	6	П				8	9	10	11	12								14	ļ				П	16	$\Box$			- 1	18		
1	ALLET Aurelie Marie Elisa	1	2	3	4							7											13	3						15	<b>5</b>				17				
l '	BHATTI Muhammad Irfan Saeed									3	4	·							6	7	8	9					12	13	14	4			16	17			1	92	0 21
	BASHIR Palwasha					1	2	: [					5											10	11						15	-				18			

	PAUL Georges Julien	Г			1	2	3	4	5				7		П		9	10	11	12	Т	Т		Т	П			T.	16	Т	Т	Т	19		П	2	ī
1 2	ALLET Aurelie Marie Elisa										6				8									13	14	15				1	17 18	В	Г		20		1
-	BHATTI Muhammad Irfan Saeed	1	2	3								5				7											11	12				14	ŀ		1	17	Ī
	BASHIR Palwasha									4				6								9	10						1	3				15 1	3		1

	PAUL Georges Julien	1		Г					3		T				5	6	7						11	П	П		1	13 14	4			П		ŀ	18		Т	20	21
۰	ALLET Aurelie Marie Elisa						2						4						8	9	10				12						15	16	17			1	19		
3	BHATTI Muhammad Irfan Saeed							5						9								11			-	13	14							17			19	9	П
	BASHIR Palwasha		1	2	3	4				6	7	8						10					1	12					15	16	ò				-	18			

#### NOTES

Match points will only be recorded as such, and not also as game points.

#### LEGEND



# Badminton Mixed Doubles Round of 64



#### **Results**

## SAM/MIGBODZI (GHA) - CHRISNANTA D B/WONG J Y C (SGP) 8-21, 13-21

Court: 2 Match Number: XD908

Name	CGA Code Seed	Match	Game 1	Game 2	Game 3
SAM Daniel MIGBODZI Eyram	GHA	0	8	13	
CHRISNANTA Danny Bawa WONG Jia Ying Crystal	SGP	2	21	21	
	Duration* (minutes)	21	9	12	
	Longest rally (seconds)	20	16	20	
	Longest rally (strokes)	21	17	21	
	Average rally (seconds)	8	8	8	
	Average rally (strokes)	6	6	6	
	Shuttles used	6	3	3	

Umpire: UPADHYE Vrushali(IND)

Service Judge:TURNER David(AUS)

	MI	SAM Daniel GBODZI Eyr			NANTA Danr G Jia Ying C	
	Game 1	Game 2	Game 3	Game 1	Game 2	Game 3
Total points played	29	34		29	34	
Total points won	8	13		21	21	
Most consecutive points	2	3		7	5	
Match Points					4	
Game Points				1		
Points scored without service	5	6		5	6	
Points scored with service	3	7		16	15	
Biggest lead		1		14	10	
Biggest come back to win the game					1	
Service faults						
Penalties. Yellow / Red / Black Card (Score)						
Successful / Unsuccessful challenges	0/0	0/0		0/0	0/0	

	SAM Daniel				Τ	Т						3		Τ	Τ	Т			Г	Π		Τ	Τ				5						
1	MIGBODZI Eyram							1	2					Г		1						4	·						6	7	8		П
'	CHRISNANTA Danny Bawa				Τ					6	7			Т	T	T						Τ	1	6	17	18	3					20	21
	WONG Jia Ying Crystal	1	2	3	4	ı	5						8	9	1	0	11	12	13	3 1	4 1	5	T					19					П

	SAM Daniel		1	2		П							Π	Т	7			Τ		Т	П						10					П		П	$\neg$
2	MIGBODZI Eyram			П					3	4	5	6								Т		8	9									11	12	13	$\neg$
-	CHRISNANTA Danny Bawa			П	2	3	4	5								8	9	10	0 1	1 12	2 1:	3						17	18	19	20				
	WONG Jia Ying Crystal	1											6	7			Т							14	4 15	16	6								21

#### NOTES

Match points will only be recorded as such, and not also as game points.

#### LEGEND



# Carrara Sports Hall 2 TUE 10 APR 2018





#### Results

## MOLIA B/GIBSON K (FIJ) - KASIRYE B/NAKIYEMBA A (UGA) 19-21, 21-19, 21-14

Court: 3 Match Number: XD909 CGA Game 2 Name Seed Match Game 1 Game 3 Code FIJ 2 19 21 21 **MOLIA Burty** GIBSON Karyn UGA 19 1 21 14 KASIRYE Brian

NAKIYEMBA Aisha Duration\* (minutes) 39 12 12 12 Longest rally (seconds) 18 16 16 18 Longest rally (strokes) 17 17 16 16 7 7 Average rally (seconds) 6 8 Average rally (strokes) 4 5 4 4 Shuttles used 6 2 2 2

Umpire: TAYLOR Susan(AUS)

#### Service Judge:WONG David(MAS)

		MOLIA Burty			ASIRYE Bria KIYEMBA Ai	
	Game 1	Game 2	Game 3	Game 1	Game 2	Game 3
Total points played	40	40	35	40	40	35
Total points won	19	21	21	21	19	14
Most consecutive points	3	3	4	3	2	2
Match Points			1			
Game Points		2		1		
Points scored without service	9	10	10	9	9	10
Points scored with service	10	11	11	12	10	4
Biggest lead	2	2	7	4	4	2
Biggest come back to win the game		4	2	2		
Service faults					1	
Penalties. Yellow / Red / Black Card (Score)						
Successful / Unsuccessful challenges	0/0	0/0	0/0	0/0	0/0	0/0

	MOLIA Burty				•	1 2	3	4					6	3 7	8				1	1					13	14	15	16	$\perp$	$\perp$	oxdot		18	8 19	$\Box$
1	GIBSON Karyn									5							9	10				12	2						$\perp$	17	7				
'	KASIRYE Brian						П		5							9				1	1 1:	2	Т					1	151	6					20 2
	NAKIYEMBA Aisha	1	2	3	4		Τ				6	7 8	3						10				1:	3 14					T		17	18	19		
	•					•	•							•	•					•	•	•													
	MOLIA Burty		1				Т		3	4	5 (	6	Т						101	1		Т	Т			13	14	151	16	Т	$\top$		Т	20	П
2	GIBSON Karyn				2	2	T						7	7 8	9								1:	2					T	T	17	18	19	T	1
2	KASIRYE Brian			2	3	T	T				1	7	7							1	1 1:	2 13	3						1	6 17	7	П	$\top$	T	19
	NAKIYEMBA Aisha	1				4	5	6								8	9	10					T	14	15				T			П	18	8	T
	•						-									_				-		-	•												
	MOLIA Burty	1			Т	Т	Т		4	Т	Т	16	3 T	Т	Т			9	10	Т	Т	12	2 1:	3 14					Т	Т	20	21			
	GIBSON Karyn		Т		2 3	3	T		П		5	T	$\top$	7	8	П				1	1		T			15	16	17 1	181	9	$\top$	П			
^	I/A OID) /E D :		14	2		$\top$	1			6	$\neg$	$\top$	18	3	1	T			1	1	Ť	1	T	1	13				$\top$	$\top$	$\top$	П			
3	KASIRYE Brian		1 1	121		- 1																													

#### NOTES

Match points will only be recorded as such, and not also as game points.

#### LEGEND









#### **Results**

#### LINDEMAN T/TAM B (CAN) - GHISLAIN K/CAMILLE A (SEY) 21-16, 21-10

Court: 1 Match Number: XD910

Court.				Water N	uniber. ADS 10
Name	CGA Code Seed	Match	Game 1	Game 2	Game 3
LINDEMAN Ty TAM Brittney	CAN	2	21	21	
GHISLAIN Kervin CAMILLE Allisen	SEY	0	16	10	
	Duration* (minutes)	21	11	9	
	Longest rally (seconds)	21	21	20	
	Longest rally (strokes)	26	26	26	
	Average rally (seconds)	8	9	8	
	Average rally (strokes)	6	7	5	
	Shuttles used	4	2	2	

Umpire: YUH-CHERNG Ting(SGP)

#### Service Judge:MARTIN Kelvin(BAR)

		INDEMAN 1			HISLAIN Ker AMILLE Allis	
	Game 1	Game 2	Game 3	Game 1	Game 2	Game 3
Total points played	37	31		37	31	
Total points won	21	21		16	10	
Most consecutive points	5	5		4	2	
Match Points		4				
Game Points	2					
Points scored without service	9	7		8	7	
Points scored with service	12	14		8	3	
Biggest lead	5	13		5		
Biggest come back to win the game	5					
Service faults		1				
Penalties. Yellow / Red / Black Card (Score)						
Successful / Unsuccessful challenges	0/0	0/0		0/0	0/0	

Γ		LINDEMAN Ty			1	2		Т		Τ			7	4 5	5			П						12							16	17					21
	1	TAM Brittney						3		Т			T			6	3 :	7	8	9	10	11				13	14	15							18 19	20	
	'	GHISLAIN Kervin					3								6	)									11								14	15			
L		CAMILLE Allisen	1	2				4	4 5	5 6	3	7 8	3										10						12	13							16

	LINDEMAN Ty	1	2	3	4						8	9	10	11	12	13	П		Т	1	5 1	3 1	7 18	3			20	Т	П	П	
1 2	TAM Brittney						5	6	7										14			Т			19	П			П	П	21
-	GHISLAIN Kervin					1											3	4						6			- 1	В	9	10	П
	CAMILLE Allisen									2							T	T	- 1	5		Т				7		T	T	П	П

#### NOTES

Match points will only be recorded as such, and not also as game points.



# Badminton Mixed Doubles Round of 64



#### **Results**

## ADEOYE T/MORRIS Z (FLK) - RICKETTS S/WYNTER K (JAM) 7-21, 5-21

Court: 3 Match Number: XD911

Court. 3				IVIALCII IV	uilibei. ADSTI
Name	CGA Code Seed	Match	Game 1	Game 2	Game 3
ADEOYE Tobi MORRIS Zoe	FLK	0	7	5	
RICKETTS Samuel WYNTER Katherine	JAM	2	21	21	
	Duration* (minutes)	16	7		
	Longest rally (seconds)	18	18	16	
	Longest rally (strokes)	18	18	11	
	Average rally (seconds)	6	6	6	
	Average rally (strokes)	3	3	3	
	Shuttles used	5	2	3	

Umpire: de ALWIS EDIRISINGHE Lakpriya(SRI)

Service Judge:SOOKDEO Shaun(TTO)

		ADEOYE Tob MORRIS Zoo			KETTS San	
	Game 1	Game 2	Game 3	Game 1	Game 2	Game 3
Total points played	28	26		28	26	
Total points won	7	5		21	21	
Most consecutive points	1			5	4	
Match Points					1	
Game Points				1		
Points scored without service	6	5		6	5	
Points scored with service	1			15	15	
Biggest lead	1			14	16	
Biggest come back to win the game				1		
Service faults	1			1		
Penalties. Yellow / Red / Black Card (Score)						
Successful / Unsuccessful challenges	0/0	0/0		0/0	0/0	

	ADEOYE Tobi	1						Ι							3									5	6				Ш	
1	MORRIS Zoe									2							4								, J		7			
'	RICKETTS Samuel		1	2	3	4	1 5	5 (	6							11									П	18				
	WYNTER Katherine		T			T	1	T		一	7	8	9	10				12	13	14	15	16	17		$\neg$			19	202	71
																														•••
			-	-	-	_			_	_	_		_			_	_	_			_						_	1	1==1	
	ADEOYE Tobi	T	<u> </u>	İ	<u> </u>	T	12	 2	_	' _							 	<u> </u>	4	T			_		_		 	1	1=-1-	
2	ADEOYE Tobi MORRIS Zoe	H		1	F		2	2	1	 -			3						4					5				-	11-	
2	-			1	4	5		2					3			12	13	14	Ė					-	19	20	21	}	11-	

#### NOTES

Match points will only be recorded as such, and not also as game points.

#### LEGEND





#### TUE 10 APR 2018





#### **Results**

## WONG G L J/ONG R N (SGP) - BIGNELL M/TEMPLE REDSHAW E (JEY) 21-13, 21-13

Court: 1				Match N	umber: XD912
Name	CGA Code Seed	Match	Game 1	Game 2	Game 3
WONG Guang Liang Jason ONG Ren-Ne	SGP	2	21	21	
BIGNELL Matthew TEMPLE REDSHAW Emily	JEY	0	13	13	
	Duration* (minutes)	23	11	11	
	Longest rally (seconds)	44	44	17	
	Longest rally (strokes)	13	13	12	
	Average rally (seconds)	7	8	6	
	Average rally (strokes)	3	4	3	
	Shuttles used	6	3	3	

Umpire: HOARE Kelly(AUS) Service Judge: TEMPLE Stephen(WAL)

		Guang Lian ONG Ren-No			GNELL Matth E REDSHA	
	Game 1	Game 2	Game 3	Game 1	Game 2	Game 3
Total points played	34	34		34	34	
Total points won	21	21		13	13	
Most consecutive points	4	2		1	2	
Match Points		1				
Game Points	2					
Points scored without service	11	9		11	9	
Points scored with service	10	12		2	4	
Biggest lead	8	8				
Biggest come back to win the game						
Service faults	1	2		2	2	
Penalties. Yellow / Red / Black Card (Score)						
Successful / Unsuccessful challenges	0/0	0/0		0/0	0/0	

	WONG Guang Liang Jason ONG Ren-Ne	4		2		3		4		5	6			7	8	9 1	0	4	1	•	12	13		14			15	16	17	18	19		20	2	1
1 1	BIGNELL Matthew	1	1	H		3	3			5	-	5	6	1		+	+	+	1	8		$\dashv$			10	11			Н	$\dashv$	_		20	13	1
	TEMPLE REDSHAW Emily				2				4								7	7					9									12			]
		_		_	_	_	_	_										_		_															_
	WONG Guang Liang Jason						4					7	8	9			1	1 1	2 1	13						16							19	20 2°	1
2	ONG Ren-Ne	1	2	3					5	6					1	10			T		•	14	15							17	18				1
				-	-	_					4			$\neg$		- (	2	$\neg$	$\neg$	$\neg$		$\neg$		$\overline{}$	$\overline{}$					$\neg$	$\neg$	40			٦
_	BIGNELL Matthew				1	2					4			- 1		١,٠	וי					- 1		8	9				1	' i		13			

#### NOTES

Match points will only be recorded as such, and not also as game points.

#### LEGEND



### **Badminton Mixed Doubles** Round of 64



#### **Results**

YANG B/LI M (CAN) - TREBERT J/JOHNSON E (GGY) 21-11, 21-10

Court: 2 Match Number: XD913

Court. 2				Water N	ullibel. ADS 13
Name	CGA Code Seed	Match	Game 1	Game 2	Game 3
YANG Brian LI Michelle	CAN	2	21	21	
TREBERT Jordan JOHNSON Elena	GGY	0	11	10	
	Duration* (minutes)	24	11	12	
	Longest rally (seconds)	29	29	22	
	Longest rally (strokes)	30	30	22	
	Average rally (seconds)	9	10	9	
	Average rally (strokes)	7	8	7	
	Shuttles used	5	3	2	

Umpire: PILVEN Greg(AUS) Service Judge:BARVE Sudip(IND)

		YANG Brian LI Michelle	ı		REBERT Jord HNSON Ele	
	Game 1	Game 2	Game 3	Game 1	Game 2	Game 3
Total points played	32	31		32	31	
Total points won	21	21		11	10	
Most consecutive points	3	4		1	2	
Match Points		1				
Game Points	1					
Points scored without service	8	7		8	7	
Points scored with service	13	14		3	3	
Biggest lead	10	11		1	1	
Biggest come back to win the game	1	1				
Service faults						
Penalties. Yellow / Red / Black Card (Score)						
Successful / Unsuccessful challenges	0/0	0/0		0/0	0/0	

	YANG Brian				2			Γ		5	6	7						9	10	11	12	П		T		15	16	17	18	:			$\neg$
1	LI Michelle	1					3	4							8							1	13 1	4							19	20	21
'	TREBERT Jordan					3							5	6								9		T						11			П
	JOHNSON Elena		1	2				Т	4	Т						7	8							1	10							П	П
			٠.	-	1			1						1			_		ı			- 1		- 1	٠~١								- 1
	1		_	-	_	_	_		٠.		_			_	_	_	_		_	_				_	. •	_	_			-	_	ш	
	YANG Brian		1		3	4	5	T	T.	T		<u> </u>	<u> </u>		9	10		12				14		_ T	. J	_		17	18	19	20	21	
2	YANG Brian LI Michelle		1		3	4	5	F	Ė	H	6	7	8	F	9	10		12		13		14	1	5		_ 		17	18	19	20	21	
2			1		3	4	5	2			-	7	8		9	10		12	6	13	,		18			_ _		17	18	19	20	21	

#### **NOTES**

Match points will only be recorded as such, and not also as game points.



#### Carrara Sports Hall 2

TUE 10 APR 2018

# Badminton Mixed Doubles Round of 64



#### **Results**

## MALCOUZANE S/AH WAN J (SEY) - McNEE A/BAILEY A (JAM) 11-21, 17-21

Court: 3 Match Number: XD914

Court. 3				IVIALCII IN	uilibei. ADS14
Name	CGA Code Seed	Match	Game 1	Game 2	Game 3
MALCOUZANE Steve AH WAN Juliette	SEY	0	11	17	
McNEE Anthony BAILEY Alana	JAM	2	21	21	
	Duration* (minutes)	24	9	14	
	Longest rally (seconds)	26	14	26	
	Longest rally (strokes)	27	14	27	
	Average rally (seconds)	7	6	8	
	Average rally (strokes)	5	4	7	
	Shuttles used	5	2	3	

Umpire: GUBB Trish(NZL)

Service Judge: UPADHYE Vrushali(IND)

		COUZANE S H WAN Julie			cNEE Antho BAILEY Alan	
	Game 1	Game 2	Game 3	Game 1	Game 2	Game 3
Total points played	32	38		32	38	
Total points won	11	17		21	21	
Most consecutive points	2	3		4	4	
Match Points					1	
Game Points				1		
Points scored without service	7	11		8	11	
Points scored with service	4	6		13	10	
Biggest lead	1	3		10	4	
Biggest come back to win the game				1	3	
Service faults						
Penalties. Yellow / Red / Black Card (Score)						
Successful / Unsuccessful challenges	0/0	0/0		0/0	0/0	

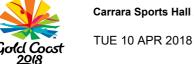
	MALCOUZANE Steve	1					3			Γ			Т	П	Т	T		Т		6						10			Т			Т									
1	AH WAN Juliette				2					Γ		4	5		Т							7	8	9							1	1									
'	McNEE Anthony					3				Π				8	9	1	0 1	111	2						14	ŀ						1	192	20 2	21						
	BAILEY Alana		1	2				4	5	6	7	1								1	13					Ī	15	5 10	6 1	7 1	8	Т									
		_					•	_		_			•					_						_	_	_	•		•						_						
	MALCOUZANE Steve	1	2						4	Γ			Τ	6	7	7		Т	Т	П	9	10				12	2 13	3 14	41	5	Т	Т		Т	Т			17		П	
2	AH WAN Juliette				3					Г		5	Т	Т	Т		- 8	В	П	П				11		Г	Т		Т		1	6			Т						
-	McNEE Anthony	П		1	П					5	6	1			T	8	В	T		T			11			Ī	T		Τ	1	3	1		T					19	20	21
	BAILEY Alana				П	2	3	4			1	1	7			T	1	19	a ,	10					12				1			1	141	51	16	17	1Ω				

NOTES

Match points will only be recorded as such, and not also as game points.

LEGEND





### **Badminton Mixed Doubles** Round of 64



#### Results

#### VIJAYANATH P/SCHOLTZ J (RSA) - MULENGA C/SIAMUPANGILA E (ZAM) 21-8, 21-16

Court: 2 Match Number: XD915

Court. 2				IVIALUII IN	uniber. ADS13
Name	CGA Code Seed	Match	Game 1	Game 2	Game 3
VIJAYANATH Prakash SCHOLTZ Johanita	RSA	2	21	21	
MULENGA Chongo SIAMUPANGILA Everlyn	ZAM	0	8	16	
	Duration* (minutes)	20	7	11	
	Longest rally (seconds)	21	15	21	
	Longest rally (strokes)	24	21	24	
	Average rally (seconds)	5	5	6	
	Average rally (strokes)	5	5	6	
	Shuttles used	4	1	3	

Umpire: KGABOETSILE Emmanuel(BOT)

Service Judge:BHATT Jiten(AUS)

		YANATH Pra HOLTZ Joha			LENGA Cho JPANGILA E	
	Game 1	Game 2	Game 3	Game 1	Game 2	Game 3
Total points played	29	37		29	37	
Total points won	21	21		8	16	
Most consecutive points	6	7		2	3	
Match Points		1				
Game Points	1					
Points scored without service	7	8		6	8	
Points scored with service	14	13		2	8	
Biggest lead	13	5			3	
Biggest come back to win the game		3				
Service faults		2			1	
Penalties. Yellow / Red / Black Card (Score)						
Successful / Unsuccessful challenges	0/0	0/0		0/0	0/0	

	VIJAYANATH Prakash	Т		2	3		Т	Τ		6	7	8	9	1	0 1	1 1:	2	Π			Γ		15	16	17	18	19			$\neg$
1	SCHOLTZ Johanita	1					4		5						Т					13	14								20	21
'	MULENGA Chongo		1					Τ	3						Т							7								
	SIAMUPANGILA Everlyn					2	Т	Т				Т	Т	Т	Т		4	5	6									8		$\neg$

ſ		VIJAYANATH Prakash			1	2	3			П			7							9	10	11	Т	Т		13	3							П	٦
	2	SCHOLTZ Johanita							4	5	6							8					1	12					14	15	161	17 18	19	202	<u>:1</u>
	2	MULENGA Chongo	1	2								5							101	1				1	3 14	1									٦
		SIAMUPANGILA Everlyn						3 4	1					6	7	8	9						12	T			15	16							П

#### NOTES

Match points will only be recorded as such, and not also as game points.





### **Badminton Mixed Doubles** Round of 64



#### **Results**

#### DIAS S/HENDAHEWA TP (SRI) - EKIRING E/BANGI S (UGA) 21-17, 21-9

Court: 2 Match Number: XD916

Court. 2				Water N	uniber. AD910
Name	CGA Code Seed	Match	Game 1	Game 2	Game 3
DIAS Sachin HENDAHEWA Thilini Pramodika	SRI	2	21	21	
EKIRING Edwin BANGI Shamim	UGA	0	17	9	
	Duration* (minutes)	24	11	12	
	Longest rally (seconds)	25	15	25	
	Longest rally (strokes)	27	12	27	
	Average rally (seconds)	7	6	8	
	Average rally (strokes)	5	4	7	
	Shuttles used	11	7	4	

Umpire: SAIRALLY Yassan(MRI)

#### Service Judge: ROBERTSON Kamasha (TTO)

		DIAS Sachir WA Thilini I	-	_	KIRING Edw ANGI Shami	
	Game 1	Game 2	Game 3	Game 1	Game 2	Game 3
Total points played	38	30		38	30	
Total points won	21	21		17	9	
Most consecutive points	4	4		3	1	
Match Points		1				
Game Points	1					
Points scored without service	11	8		11	8	
Points scored with service	10	13		6	1	
Biggest lead	4	12		2		
Biggest come back to win the game	2					
Service faults						
Penalties. Yellow / Red / Black Card (Score)						
Successful / Unsuccessful challenges	0/0	0/0		0/0	0/0	

	DIAS Sachin	1			Т	Г	Т	3	Т	Т	Τ	Т	Т	Т	Т	9						1	1	Т	Т	Г	14	Т	Т	Т	1	6	Т	Т	$\top$	Т	$\top$	٦
1	HENDAHEWA Thilini Pramodika					2	ı	Ť		4	5	6	7	8							10	T		12	13			ŀ	15	$\top$	$\top$	Ť	1	171	18 1	92	02	1
'	EKIRING Edwin		1	2	3				5								7	8	9	10			12	2				14	T	Т	Т	1	7	T			Т	1
	BANGI Shamim						4								6						1	1				13			7	15 1	16			T			Т	1

	DIAS Sachin	1						4	5				7	8							13 1	4				17	18	192	202	1
2	HENDAHEWA Thilini Pramodika			2	3						6					9	10	11	12			Т	15	16				П	Т	٦
-	EKIRING Edwin		1							4					6							8							$\Box$	٦
	BANGI Shamim					2	3					5								7					9					٦

#### NOTES

Match points will only be recorded as such, and not also as game points.



TUE 10 APR 2018

# Badminton Mixed Doubles Round of 64



#### **Results**

## GOONETHILLEKA B/SIRIMANNAGE K (SRI) - AYITTEY/MENSAH (GHA) 21-7, 21-9

Court: 3 Match Number: XD917

Odurt. 0				Matchill	ullibel. ADDI
Name	CGA Code Seed	Match	Game 1	Game 2	Game 3
GOONETHILLEKA Buwaneka SIRIMANNAGE Kavidi	SRI	2	21	21	
AYITTEY Abraham MENSAH Gifty	GHA	0	7	9	
	Duration* (minutes)	20	8	10	
	Longest rally (seconds)	27	27	22	
	Longest rally (strokes)	28	28	19	
	Average rally (seconds)	8	9	8	
	Average rally (strokes)	5	5	5	
	Shuttles used	7	2	5	

Umpire: TEMPLE Stephen(WAL)

Service Judge:GUBB Trish(NZL)

		THILLEKA B WANNAGE K			ITTEY Abrah IENSAH Giff	
	Game 1	Game 2	Game 3	Game 1	Game 2	Game 3
Total points played	28	30		28	30	
Total points won	21	21		7	9	
Most consecutive points	6	7			1	
Match Points		2				
Game Points	1					
Points scored without service	7	8		7	8	
Points scored with service	14	13			1	
Biggest lead	14	12			1	
Biggest come back to win the game		1				
Service faults		1				
Penalties. Yellow / Red / Black Card (Score)						
Successful / Unsuccessful challenges	0/0	0/0		0/0	0/0	

	GOONETHILLEKA Buwaneka					4	5	6				8						12	2 13	14	15	16	17	18				20	21
1	SIRIMANNAGE Kavidi	1	2	3						7				9	10	11										19			
'	AYITTEY Abraham				1						3						5										7		
	MENSAH Gifty								2				4												6				

	GOONETHILLEKA Buwaneka		1	2	3				5	6						9						13	14	15	16	17	18	192	0	
١,	SIRIMANNAGE Kavidi						4	Г		Г		7	8					10	11	12										21
-	AYITTEY Abraham	1						3						5	6						8									П
	MENSAH Gifty					2	П				4						7												9	

#### NOTES

Match points will only be recorded as such, and not also as game points.

#### LEGEND





#### **Results**

GOH SH/LAI SJ (MAS) - CHAMBERS C/CHAMBERS S (NIR) 21-6, 21-12

Court: 1 Match Number: XD918

Court. 1				Water N	ullibel. AD916
Name	CGA Code Seed	Match	Game 1	Game 2	Game 3
GOH Soon Huat LAI Shevon Jemie	MAS (1)	2	21	21	
CHAMBERS Ciaran CHAMBERS Sinead	NIR	0	6	12	
	Duration* (minutes)	25	10	14	
	Longest rally (seconds)	27	27	24	
	Longest rally (strokes)	23	23	23	
	Average rally (seconds)	8	8	9	
	Average rally (strokes)	6	6	6	
	Shuttles used	8	4	4	

Umpire: de ALWIS EDIRISINGHE Lakpriya(SRI)

Service Judge:SPEIGHT Gail(AUS)

	_	OH Soon Hu I Shevon Je			AMBERS Cia AMBERS Sir	
	Game 1	Game 2	Game 3	Game 1	Game 2	Game 3
Total points played	27	33		27	33	
Total points won	21	21		6	12	
Most consecutive points	7	4		1	2	
Match Points		1				
Game Points	3					
Points scored without service	5	8		4	8	
Points scored with service	16	13		2	4	
Biggest lead	16	9			1	
Biggest come back to win the game		1				
Service faults		1				
Penalties. Yellow / Red / Black Card (Score)						
Successful / Unsuccessful challenges	0/0	0/0		1/0	0/0	

	GOH Soon Huat										9	10	11	12	13	14					16	17	18 19	20			
1	LAI Shevon Jemie	1	2	3	4	5	6	7	8									15									21
'	CHAMBERS Ciaran									1									3	4							
	CHAMBERS Sinead																2								5	6	

	GOH Soon Huat						3	4				6	7						10	11	12	13			П	16						Т	٦
2	LAI Shevon Jemie	1	2							5						8	9			П			1	4 15	5				17	18	192	20 2	1
-	CHAMBERS Ciaran								4					6	7							!	9				11	12				П	٦
	CHAMBERS Sinead			1	2	3					5							8							10	)							

#### NOTES

Match points will only be recorded as such, and not also as game points.

#### LEGEND



WED 11 APR 2018

### Badminton Mixed Doubles



Round of 32

#### **Results**

LI B/LI J (IOM) - **DONKOR/AMASAH (GHA)** 17-21, 18-21

Court: 3				Match N	umber: XD919
Name	CGA Code Seed	Match	Game 1	Game 2	Game 3
LI Benjamin LI Jessica	IOM	0	17	18	
DONKOR Emmanuel AMASAH Stella Koteikai	GHA	2	21	21	
	Duration* (minutes)	30	12	17	

Longest rally (seconds) 28 28 26 Longest rally (strokes) 28 27 28 Average rally (seconds) 9 10 8 Average rally (strokes) 7 6 8 Shuttles used 10 4 6

Umpire: YUH-CHERNG Ting(SGP)

#### Service Judge:HOARE Kelly(AUS)

		LI Benjamin LI Jessica			IKOR Emma AH Stella K	
	Game 1	Game 2	Game 3	Game 1	Game 2	Game 3
Total points played	38	39		38	39	
Total points won	17	18		21	21	
Most consecutive points	2	2		2	4	
Match Points					4	
Game Points				1		
Points scored without service	11	11		12	11	
Points scored with service	6	7		9	10	
Biggest lead				6	5	
Biggest come back to win the game						
Service faults						
Penalties. Yellow / Red / Black Card (Score)						
Successful / Unsuccessful challenges	0/0	0/0		0/0	0/0	

	LI Benjamin	Т	Τ	Τ	T	1			Π		Т		3	4	Τ						7	8				Τ				10				Γ	Τ	1.	41	15			1	7		٦
1	LI Jessica		Т	Τ	T				2	'	T			Т	T	T	5	6								(	9					11	12	13	3		T		10	6		T	T	1
'	DONKOR Emmanuel	1	2	3						(	6	7		Т	T	T	T		9	10						T	ŀ	14	15						1	7	T			1	9	T	Т	1
	AMASAH Stella Koteikai				T	٦,	4	5			T				8	3							11	1:	2 1:	3					16				Т		T	1	8			2	02	1
•																																												_
	LI Benjamin	Т	Т	1	12	2	_		Τ	T	Т		4	Т	Т	1	Т	Т	1	7	8			Π	1	0 1	1	_				13	3	Γ	Τ	Τ	Т	Т		Т	1	61	71	8

	Li Benjamin			1	2					4					/	8			1	10 1	1				13							10	6 1/	18	1
2	LI Jessica						;	3					5	6				9					12				14 1	5							
-	DONKOR Emmanuel					3 4	4				7	8					10					2 13				15									21
	AMASAH Stella Koteikai	1	2					5	6					- !	9			1	11					14				1	6 17	18	19 2	20			П

#### NOTES

Match points will only be recorded as such, and not also as game points.

#### LEGEND





#### Results

### LANE B/PUGH J (ENG) - RANKIREDDY S/PONNAPPA A (IND) 17-21, 16-21

Court: 2 Match Number: XD920 CGA Game 2 Name Seed Match Game 1 Game 3 Code ENG 0 17 16 LANE Ben (6)PUGH Jessica IND 2 21 21 **RANKIREDDY Satwik** PONNAPPA Ashwini Duration\* (minutes) 39 18 20 Longest rally (seconds) 32 32 25 Longest rally (strokes) 29 29 25 Average rally (seconds) 9 10 8 Average rally (strokes) 6 5 7 Shuttles used 16 11 5

Umpire: SAIRALLY Yassan(MRI) Service Judge: BHATT Jiten(AUS)

	F	LANE Ben PUGH Jessic	a		KIREDDY S NAPPA Ash	
	Game 1	Game 2	Game 3	Game 1	Game 2	Game 3
Total points played	38	37		38	37	
Total points won	17	16		21	21	
Most consecutive points	4	2		3	4	
Match Points					3	
Game Points				3		
Points scored without service	11	8		12	8	
Points scored with service	6	8		9	13	
Biggest lead				7	6	
Biggest come back to win the game						
Service faults	1			1		
Penalties. Yellow / Red / Black Card (Score)						
Successful / Unsuccessful challenges	0/0	0/0		0/0	0/0	

	LANE Ben			1						3							5	6	7	8	9					1:	2	Τ				1	4	Τ			16	61	7
1	PUGH Jessica						2					4											10	1	1			Т		1	3			Т	1:	5			
'	RANKIREDDY Satwik				3	4					7											12	2		T		1	41	51	6			1	8 1	9				21
	PONNAPPA Ashwini	1	2					5	6				8	9	10	11									1	3		Т			1	7		Т		20	0		
						•																			_			_		_		_	_			•	•	•	
	LANE Ben									2	3	4					6	7							Т	1	1	Τ		Т	Т	Т	Т	Т		1:	5 16	6	7
	PUGH Jessica						1								5		T					8	9	1	)	Т	T	Т	1	21	31	4	Т	Т	T	T		T	1
-	RANKIREDDY Satwik							6	7							10							Г	T	1	4		Τ		T	T	1	7 1	8 1	9 2	0		T	1
1	PONNAPPA Ashwini	4	2	3	4	5	_	_	_	1		1	8	9	_	+	$\neg$		11	4	40		_	_	+	_	-	5 1	_	_	_	_	_	_	_	_	_	2	4

#### NOTES

Match points will only be recorded as such, and not also as game points.

#### LEGEND





#### Results

### TSAI K/YAKURA N (CAN) - COETZER C/BUTLER-EMMETT M (RSA) 21-16, 21-15

Court: 2 Match Number: XD921

Odurt. 2				Waterin	uniber. ADSZ
Name	CGA Code Seed	Match	Game 1	Game 2	Game 3
TSAI Kristen YAKURA Nyl	CAN	2	21	21	
COETZER Cameron BUTLER-EMMETT Michelle	RSA	0	16	15	
	Duration* (minutes)	23	10	12	
	Longest rally (seconds)	29	25	29	
	Longest rally (strokes)	27	26	27	
	Average rally (seconds)	10	10	10	
	Average rally (strokes)	5	5	6	
	Shuttles used	4	1	3	

Umpire: de ALWIS EDIRISINGHE Lakpriya(SRI)

Service Judge:SPEIGHT Gail(AUS)

		TSAI Krister YAKURA Ny	-		ETZER Cam R-EMMETT	
	Game 1	Game 2	Game 3	Game 1	Game 2	Game 3
Total points played	37	36		37	36	
Total points won	21	21		16	15	
Most consecutive points	3	3		6	1	
Match Points		2				
Game Points	2					
Points scored without service	8	11		8	11	
Points scored with service	11	10		8	4	
Biggest lead	5	6		2		
Biggest come back to win the game	2					
Service faults						
Penalties. Yellow / Red / Black Card (Score)						
Successful / Unsuccessful challenges	0/0	0/0		0/0	0/0	

	TSAI Kristen							4	5	6	7											10	1	11	2						16	17					2	20	
1	YAKURA Nyi	1	2	!	Т								8	9									Τ			1	3	14	15					1	8 1	9			
'	COETZER Cameron	Г		1	2	2	3			Т			П		5	6	7	8	9	10	11		T		T	T	T	T		13				Т		1	15		
	BUTLER-EMMETT Michelle				T		T			T		4						T					ı	T	1	2	T	T					14	1			1		16
		_	-	-					_	_		_	_	_	_	_	_	_	<u> </u>	-	_	-	_	_									_	_	_			_	
	TSAI Kristen	 	T	Ť	T		3			5				 		T	9	10	0 1	1 12	<u>.                                    </u>	T	T		1	41	5	_		' 			18	3 1	9	Ť	Ť		21
2		1	2	<u> </u>	Ŧ		3	4		5		6	7	8			9	10	0 1	12			1	3	1	41	5	1		16	17		18	3 1	9	2	20	_;	21
2	TSAI Kristen	1	2	: 1	2		3	4	4	5		6	7	8	6	7	9	10	0 1	112			1	3		41	5			16	17	13	18	3 1	9	2		15	21

NOTES

Match points will only be recorded as such, and not also as game points.

LEGEND





#### Results

ELLIS M/SMITH L (ENG) - CAMPBELL M/MACPHERSON J (SCO) 21-10, 21-17

Court: 2 Match Number: XD922

			Matonin	uniber. ADSZZ
CGA Code Seed	Match	Game 1	Game 2	Game 3
ENG (3)	2	21	21	
SCO	0	10	17	
Duration* (minutes)	35	15	19	
Longest rally (seconds)	40	40	27	
Longest rally (strokes)	45	45	30	
Average rally (seconds)	9	9	9	
Average rally (strokes)	10	11	9	
Shuttles used	5	2	3	
	Code ENG (3)  SCO  Duration* (minutes)  Longest rally (seconds)  Longest rally (strokes)  Average rally (strokes)	Code Seed Match  ENG (3)  SCO 0  Duration* (minutes) 35  Longest rally (seconds) 40  Longest rally (strokes) 45  Average rally (seconds) 9  Average rally (strokes) 10	Code         Seed         Match         Game 1           ENG         (3)         2         21           SCO         0         10           Duration* (minutes)         35         15           Longest rally (seconds)         40         40           Longest rally (strokes)         45         45           Average rally (seconds)         9         9           Average rally (strokes)         10         11	CGA Code         Seed         Match         Game 1         Game 2           ENG (3)         2         21         21           SCO         0         10         17           Duration* (minutes)         35         15         19           Longest rally (seconds)         40         40         27           Longest rally (strokes)         45         45         30           Average rally (seconds)         9         9         9           Average rally (strokes)         10         11         9

Umpire: BHATT Jiten(AUS)

#### Service Judge: UPADHYE Vrushali(IND)

	_	LLIS Marcu MITH Laure	-		MPBELL Ma	
	Game 1	Game 2	Game 3	Game 1	Game 2	Game 3
Total points played	31	38		31	38	
Total points won	21	21		10	17	
Most consecutive points	5	3		1	2	
Match Points		1				
Game Points	1					
Points scored without service	9	11		9	11	
Points scored with service	12	10		1	6	
Biggest lead	11	5			2	
Biggest come back to win the game		2				
Service faults		1		1		
Penalties. Yellow / Red / Black Card (Score)						
Successful / Unsuccessful challenges	0/0	0/0		0/0	0/0	

ſ		ELLIS Marcus					Τ	Т	Т	6	7	8	9	10	11	ı			13				15	16					18			П	20	21
	1	SMITH Lauren	1	2	3	4	5	5	T								12	2			14					17			П	П	19	П	П	٦
	'	CAMPBELL Martin							T							2				4					6					9		П		
		MACPHERSON Julie						1	1									3				5					7	8				10		

	ELLIS Marcus					2	3				6	5			8				1	1 12	2						171	В				20	21
2	SMITH Lauren	1						4	4 5	5		Т	7				9	10				13	14	15	16				19	9		П	П
-	CAMPBELL Martin							4				6	,			8					11							14	4			П	
	MACPHERSON Julie		1	2	3				Т		5	Т		7					10						1	2 13	3	Т		15	16 17	1	

#### NOTES

Match points will only be recorded as such, and not also as game points.

#### LEGEND



6

4

3

5

3

2



#### Results

#### LEYDON-DAVIS O/LEYDON-DAVIS S (NZL) - McNEE A/BAILEY A (JAM) 21-13, 19-21, 21-8

Court: 3 Match Number: XD923 CGA Game 2 Name Seed Match Game 1 Game 3 Code NZL 2 21 19 21 **LEYDON-DAVIS Oliver LEYDON-DAVIS Susannah** JAM 13 8 1 21 McNEE Anthony **BAILEY Alana** Duration\* (minutes) 42 13 15 12 Longest rally (seconds) 15 15 13 15 Longest rally (strokes) 17 15 14 17 7

6

4

7

5

2

Shuttles used Service Judge:MARTIN Kelvin(BAR) Umpire: ISMAIL Nazib(BAN)

Average rally (seconds)

Average rally (strokes)

		OON-DAVIS ( ON-DAVIS Su			cNEE Antho	
	Game 1	Game 2	Game 3	Game 1	Game 2	Game 3
Total points played	34	40	29	34	40	29
Total points won	21	19	21	13	21	8
Most consecutive points	4	5	8	2	3	1
Match Points			1			
Game Points	1				1	
Points scored without service	9	11	6	8	12	5
Points scored with service	12	8	15	5	9	3
Biggest lead	8	3	13		3	
Biggest come back to win the game					3	
Service faults	1	1				
Penalties. Yellow / Red / Black Card (Score)						
Successful / Unsuccessful challenges	0/0	0/0	0/0	0/0	0/0	0/0

	LEYDON-DAVIS Oliver					4	5							8						11	1 12	2					15	16	17	18	19									
1	LEYDON-DAVIS Susannah	1	2	3					6	7		Г				9	10							13	14								7	20	21					
•	McNEE Anthony				1						3	4	5					7	8							11						П	П		٦					
	BAILEY Alana							2							6							9	10	)								12	13		$\neg$					
	•																															_		_	_					
	LEYDON-DAVIS Oliver			2					4			П	Т	Г						11	1					13	14	П			16	17	Т	П	Т	1	9	П		1
2	LEYDON-DAVIS Susannah	1				3						Г	5	6	7	8	9	10	)	П			12	2					15			T	T	T	18	Т		Г		
2	McNEE Anthony				2					5	6	7	T		Г			Г			9	10						13				$\neg$	15	16	T	Т	18	19	20	j
	BAILEY Alana		1				3	4											8					11	12					14		T	T		1	7	T		Г	1
																																								_
	. =	$\overline{}$		_			-	_	_	1 -	1 -	1 -	144			J	$\overline{}$	$\overline{}$	$\overline{}$	$\overline{}$	14.	-		_	$\overline{}$						1									
	LEYDON-DAVIS Oliver	1					4	5	6	7	8	9	10	) 11	12	1		1		1	115	)			1				20	21										

ſ		LEYDON-DAVIS Oliver			Т	Т			4	5	6	7	8	9	10	0 1	1 12	2					15						П		202	21
l	2	LEYDON-DAVIS Susannah	1	2	3	T									Ī				13	3 14	1				16	17	18	19	П		Т	٦
l	3	McNEE Anthony	Г			1	1	2							Π						4	5							7	8		٦
l		BAILEY Alana																3						6								7

#### NOTES

Match points will only be recorded as such, and not also as game points.



Round of 32



#### **Results**

### TAN W H/HEE Y K T (SGP) - VIJAYANATH P/SCHOLTZ J (RSA) 21-10, 21-12

Court: 1 Match Number: XD924

Ourt. 1				Matchin	uniber. ADSZ-
Name	CGA Code Seed	Match	Game 1	Game 2	Game 3
TAN Wei Han HEE Yong Kai Terry	SGP (5)	2	21	21	
VIJAYANATH Prakash SCHOLTZ Johanita	RSA	0	10	12	
	Duration* (minutes)	20	9	10	
	Longest rally (seconds)	18	16	18	
	Longest rally (strokes)	18	18	18	
	Average rally (seconds)	5	5	6	
	Average rally (strokes)	5	5	5	
	Shuttles used	5	3	2	

Umpire: PILVEN Greg(AUS)

#### Service Judge:TAN AI TENG Kristil(MAS)

		ΓΑΝ Wei Haı E Yong Kai Τ	-		YANATH Pra HOLTZ Joha	
	Game 1	Game 2	Game 3	Game 1	Game 2	Game 3
Total points played	31	33		31	33	
Total points won	21	21		10	12	
Most consecutive points	4	4		1	2	
Match Points		1				
Game Points	2					
Points scored without service	10	8		9	8	
Points scored with service	11	13		1	4	
Biggest lead	11	9			1	
Biggest come back to win the game		1				
Service faults						
Penalties. Yellow / Red / Black Card (Score)						
Successful / Unsuccessful challenges	0/0	0/0		0/0	0/0	

	TAN Wei Han	1			Γ	T				6	7				Τ					13				1	5 1	61	7				19	20		
1	HEE Yong Kai Terry			2	3	4	5						8	9	1	0 1	1	12				14	1	Т					18				7	21
'	VIJAYANATH Prakash		1		Т	T						4			Т		T				6						1	8					10	П
	SCHOLTZ Johanita					T		2	3										5				7							9				

	TAN Wei Han								6	7	8	П					10	11				1	141	5	Т							202	21
2	HEE Yong Kai Terry		1	2	3	4	5								9					12	13	Т				16	17	18	19			Т	
-	VIJAYANATH Prakash	1										3	4	5					7					6	10	)						П	
	SCHOLTZ Johanita							2								6			T		- 1	8								11	12		П

#### NOTES

Match points will only be recorded as such, and not also as game points.

#### LEGEND





Round of 32

#### **Results**

### DIXON E/HUTCHINGS A (JEY) - **DIAS S/HENDAHEWA TP (SRI)**10-21, 11-21

Court: 3 Match Number: XD925

Name	CGA Code Seed	Match	Game 1	Game 2	Game 3
DIXON Elise HUTCHINGS Alexander	JEY	0	10	11	
DIAS Sachin HENDAHEWA Thilini Pramodika	SRI	2	21	21	
	Duration* (minutes)	21	9	11	
	Longest rally (seconds)	16	13	16	
	Longest rally (strokes)	15	13	15	
	Average rally (seconds)	8	8	8	
	Average rally (strokes)	5	5	5	
	Shuttles used	8	3	5	

Umpire: TEMPLE Stephen(WAL)

Service Judge:BARVE Sudip(IND)

		DIXON Elise CHINGS Alex		1	DIAS Sachii WA Thilini I	-
	Game 1	Game 2	Game 3	Game 1	Game 2	Game 3
Total points played	31	32		31	32	
Total points won	10	11		21	21	
Most consecutive points	1	1		5	6	
Match Points					1	
Game Points				1		
Points scored without service	8	8		8	8	
Points scored with service	2	3		13	13	
Biggest lead		1		11	10	
Biggest come back to win the game					1	
Service faults						
Penalties. Yellow / Red / Black Card (Score)						
Successful / Unsuccessful challenges	0/0	0/0		0/0	0/0	

١.	DIXON Elise HUTCHINGS Alexander			1							2		3		4	5		6	7			8				9				10		Н	
1	DIAS Sachin HENDAHEWA Thilini Pramodika	1	2	Ė	3	4	5	6	7	R		9	Ě	10			11	Ť		12	13	$\rightarrow$	14	15	16	_	17	18	10		20	21	
		_	_	_			_	<u> </u>	Ŀ.		$\sqcup$	Щ	Щ		Щ.				Щ	1	1.0		_		_		••			1_	_	$\sqcup$	
	DIXON Flise	_		Т	Т					2	3		_	_			5			_	_	_		_	Ω						111	П	
2	DIXON Elise HUTCHINGS Alexander	1								2	3				4		5				6	7			8		9	10			11	20	

#### NOTES

Match points will only be recorded as such, and not also as game points.

#### LEGEND



## Badminton Mixed Doubles



Round of 32

#### Results

### GOONETHILLEKA B/SIRIMANNAGE K (SRI) - **DUNN A/O'DONNELL E (SCO)**19-21, 17-21

Court: 3 Match Number: XD926 CGA Game 2 Name Seed Match Game 1 Game 3 Code SRI 0 19 17 GOONETHILLEKA Buwaneka SIRIMANNAGE Kavidi sco 2 21 21 **DUNN Alexander** O'DONNELL Eleanor Duration\* (minutes) 30 15 14 Longest rally (seconds) 32 32 23 Longest rally (strokes) 37 37 23 7 Average rally (seconds) 6 9 Average rally (strokes) 5 6 4 Shuttles used 10 4 6

Umpire: TAYLOR Susan(AUS) Service Judge: TURNER David(AUS)

		THILLEKA B MANNAGE P			JNN Alexand DNNELL Ele	
	Game 1	Game 2	Game 3	Game 1	Game 2	Game 3
Total points played	40	38		40	38	
Total points won	19	17		21	21	
Most consecutive points	3	2		2	3	
Match Points					2	
Game Points				1		
Points scored without service	10	13		11	13	
Points scored with service	9	4		10	8	
Biggest lead	1			7	6	
Biggest come back to win the game				1		
Service faults						
Penalties. Yellow / Red / Black Card (Score)						
Successful / Unsuccessful challenges	0/0	0/0		0/0	0/0	

1	GOONETHILLEKA Buwaneka SIRIMANNAGE Kavidi			1		2	3				4		5				6			H	7	8		$\vdash$	9	10	0 1	1 1:	2	13	314	11:	5	16	17	18	3	19	9			]
	DUNN Alexander O'DONNELL Eleanor	1	2		3			4	5	6	5	7		8	9	10		11	12	2 13	3	Ė	14	4 1 5	5	H		F	16	5		F	17	,			18	3	19	9 20	0 21	1
		_	_	_			_	-	_			_	_	_	_	_	_	_	-		_	-	-			_			-	-	_	-		_	-	_		-	-			_
	GOONETHILLEKA Buwaneka			Г		2		Г	Π	14	l I	Τ	Π	Г	Τ		Γ	Π	Γ	Т	8	Τ	Τ	Τ	Т	10	0 1	1	Τ	Γ	13	3 1	4	Π	Γ	16	3	Τ	Τ	7		
2	GOONETHILLEKA Buwaneka SIRIMANNAGE Kavidi DUNN Alexander			1	3	2		3		4	-	L		5	6	7	L			1 12			F	9	15		01	1	12	2	13	3 1	4	15	19	Ė	6	17	7 2			

#### NOTES

Match points will only be recorded as such, and not also as game points.

#### LEGEND



WED 11 APR 2018

## Badminton Mixed Doubles



Round of 32

31 9

6

#### **Results**

PAUL GJ/ALLET AME (MRI) - CHAN PS/GOH LY (MAS) 15-21, 11-21

Court: 2				Match N	umber: XD92
Name	CGA Code Seed	Match	Game 1	Game 2	Game 3
PAUL Georges Julien ALLET Aurelie Marie Elisa	MRI	0	15	11	
CHAN Peng Soon GOH Liu Ying	MAS (8)	2	21	21	
	Duration* (minutes)	22	10	11	
	Longest rally (seconds)	34	17	34	

31

8

5

13

8

4

 Shuttles used
 9
 4
 5

 Umpire: MARTIN Kelvin(BAR)
 Service Judge:TEMPLE Stephen(WAL)

Longest rally (strokes)

Average rally (seconds)

Average rally (strokes)

		L Georges J Aurelie Mar			AN Peng So GOH Liu Yin	
	Game 1	Game 2	Game 3	Game 1	Game 2	Game 3
Total points played	36	32		36	32	
Total points won	15	11		21	21	
Most consecutive points	2	2		3	5	
Match Points					4	
Game Points				1		
Points scored without service	10	9		10	9	
Points scored with service	5	2		11	12	
Biggest lead	1			7	12	
Biggest come back to win the game				1		
Service faults						
Penalties. Yellow / Red / Black Card (Score)						
Successful / Unsuccessful challenges	0/0	0/0		0/0	0/0	

	PAUL Georges Julien				2	2								5					Τ				7	8	П						Τ	1	11	12	1:	3				15		П	7
1	ALLET Aurelie Marie Elisa	1							- ;	3 .	4						6	П		T	T				T		9	10			Т					Τ	1	14					7
'	CHAN Peng Soon		1	2								6	7					10	11	11	2	13			T	T			15	16	1	7				Τ	T		19				7
	GOH Liu Ying					3	3 4	1 4	5	T		T	T		8	9				T	T				1	4					T					1	8				20	2	1
		_															_	•											_	-	_				_					_	•		_
	PAUL Georges Julien	Π		Τ	Т	2	2	Т	Т	Т	Т	Т	4				Π	Γ	6	T	Т		Г	Τ	18	3		_	Γ	Г	Τ	Τ	Т		Γ	Τ	Т						
2	PAUL Georges Julien ALLET Aurelie Marie Elisa	F		1		2	2	Ŧ		1	3	4	4		5				6		1		7		8	3					F	1		9	1(	0 1	1						
2	PAUL Georges Julien ALLET Aurelie Marie Elisa CHAN Peng Soon			1	3		2	+	+		3	7	4		5	9	10	1	Ĺ				7	1.	Ī	3								9	1(	0 1	1	21					

#### NOTES

Match points will only be recorded as such, and not also as game points.

#### LEGEND





#### **Results**

### CHRISNANTA D B/WONG J Y C (SGP) - von BODENSTEIN B/de VILLIERS E (RSA) 21-7, 21-7

Court: 3 Match Number: XD928

Name	CGA Code Seed	Match	Game 1	Game 2	Game 3
CHRISNANTA Danny Bawa WONG Jia Ying Crystal	SGP	2	21	21	
von BODENSTEIN Bongani de VILLIERS Elsie	RSA	0	7	7	
	Duration* (minutes)	19	10	9	
	Longest rally (seconds)	23	23	16	
	Longest rally (strokes)	22	22	15	
	Average rally (seconds)	7	8	6	
	Average rally (strokes)	5	6	5	
	Shuttles used	5	2	3	

Umpire: TAN AI TENG Kristil(MAS)

Service Judge: UPADHYE Vrushali(IND)

		NANTA Danr G Jia Ying C			DENSTEIN I VILLIERS E	
	Game 1	Game 2	Game 3	Game 1	Game 2	Game 3
Total points played	28	28		28	28	
Total points won	21	21		7	7	
Most consecutive points	7	11		1	1	
Match Points		1				
Game Points	2					
Points scored without service	6	6		5	6	
Points scored with service	15	15		2	1	
Biggest lead	14	14			1	
Biggest come back to win the game		1				
Service faults		1				
Penalties. Yellow / Red / Black Card (Score)						
Successful / Unsuccessful challenges	0/0	0/0		0/0	0/0	

	CHRISNANTA Danny Bawa						5	6	7	8						11	12	13	14	15	16	17	18						21
1	WONG Jia Ying Crystal	1	2	3	4								9	10												19	20		
'	von BODENSTEIN Bongani					1									4													7	
	de VILLIERS Elsie										2	3												5	6				
	•	_	_	_	_												_	_											
	CHRISNANTA Danny Bawa		1	2			 	4	5									_					_		18	19			
	CHRISNANTA Danny Bawa WONG Jia Ying Crystal	L	1	2		3		4	5		6	7	8	9	10	11	12	13	14	15	16	17			18	19	$\overline{}$	20	21
2			1	2	2	3		4	5	4	6	7	8	9	10	11	12	13	14	15	16	17			18	19	$\overline{}$	20	21

NOTES

Match points will only be recorded as such, and not also as game points.

LEGEND





#### **Results**

MOLIA B/GIBSON K (FIJ) - **CHOPRA P/REDDY NS (IND) 8-21**, **9-21** 

Court: 1 Match Number: XD929

Court.				IVIALCII IV	ullibel. ADS28
Name	CGA Code Seed	Match	Game 1	Game 2	Game 3
MOLIA Burty GIBSON Karyn	FIJ	0	8	9	
CHOPRA Pranaav REDDY N. Sikki	IND (4)	2	21	21	
	Duration* (minutes)	24	12	12	
	Longest rally (seconds)	30	30	23	
	Longest rally (strokes)	25	25	20	
	Average rally (seconds)	9	10	9	
	Average rally (strokes)	6	7	6	
	Shuttles used	7	3	4	

 Umpire:
 SAIRALLY Yassan(MRI)

 Service Judge:
 SOOKDEO Shaun(TTO)

		MOLIA Burty SIBSON Kary			OPRA Pran EDDY N. Sik	
	Game 1	Game 2	Game 3	Game 1	Game 2	Game 3
Total points played	29	30		29	30	
Total points won	8	9		21	21	
Most consecutive points	2	1		5	6	
Match Points					2	
Game Points				4		
Points scored without service	4	8		5	8	
Points scored with service	4	1		16	13	
Biggest lead				15	12	
Biggest come back to win the game						
Service faults						
Penalties. Yellow / Red / Black Card (Score)						
Successful / Unsuccessful challenges	0/1	0/0		0/0	0/0	

	MOLIA Burty GIBSON Karyn							1	2	3						4				5							6	7	8		
1	CHOPRA Pranaav										7	8	9	10	11	Ī					15	16	17	18	19	20				П	
	REDDY N. Sikki	1	2	3	4	5	6										12	13	14											21	
	MOLIA Burty								1			Ī			4		Γ				6						8	Г			
2	MOLIA Burty GIBSON Karyn	F	F	F					1			2	3		4			5			6			7			8			9	
2									1	8	9	2	3		4	11	12	-				15	16	7			8	19	20		

#### NOTES

Match points will only be recorded as such, and not also as game points.

#### LEGEND



## Badminton Mixed Doubles



Round of 32

#### **Results**

### LINDEMAN T/TAM B (CAN) - MULENGA K/SIAMUPANGILA O (ZAM) 21-9, 21-13

Court: 2 Match Number: XD930

Name CGA Soud Match Game 1 Game 2 Game 3

Name	CGA Code Seed	Match	Game 1	Game 2	Game 3
LINDEMAN Ty TAM Brittney	CAN	2	21	21	
MULENGA Kalombo SIAMUPANGILA Ogar	ZAM	0	9	13	
	Duration* (minutes)	22	10	10	
	Longest rally (seconds)	30	18	30	
	Longest rally (strokes)	31	18	31	
	Average rally (seconds)	7	8	7	
	Average rally (strokes)	6	7	6	
	Shuttles used	6	4	2	

Umpire: WONG David(MAS)

#### Service Judge:ZUO Justin(NZL)

		INDEMAN T			LENGA Kalo JUPANGILA	
	Game 1	Game 2	Game 3	Game 1	Game 2	Game 3
Total points played	30	34		30	34	
Total points won	21	21		9	13	
Most consecutive points	7	3			2	
Match Points		1				
Game Points	1					
Points scored without service	9	9		9	9	
Points scored with service	12	12			4	
Biggest lead	12	8		1		
Biggest come back to win the game	1					
Service faults						
Penalties. Yellow / Red / Black Card (Score)						
Successful / Unsuccessful challenges	0/0	0/0		0/0	0/0	

	LINDEMAN Ty				2					5											14	15				17	18	19			
1	TAM Brittney		1				3	4				6	7	8	9	10	11	12	13	3				16						20	21
'	MULENGA Kalombo	1				3					5												7						9		
	SIAMUPANGILA Ogar			2					4											6					8						

	LINDEMAN Ty	1	2					5						9								14						16	17					
2	TAM Brittney				3	4				6	7	8					10	11	12	13						15					18	19	20	21
-	MULENGA Kalombo						2						4								7						11 12	2						
	SIAMUPANGILA Ogar			1					3						5	6						П	8	9	10					13		$\neg$		$\neg$

#### NOTES

Match points will only be recorded as such, and not also as game points.

#### LEGEND







#### **Results**

#### RICKETTS S/WYNTER K (JAM) - SERASINGHE S/MAPASA S (AUS) 17-21, 4-21

Court: 2 Match Number: XD931

Court. 2				IVIALCII IV	uilibei. ADSSI
Name	CGA Code Seed	Match	Game 1	Game 2	Game 3
RICKETTS Samuel WYNTER Katherine	JAM	0	17	4	
SERASINGHE Sawan MAPASA Setyana	AUS (7)	2	21	21	
	Duration* (minutes)	23	12	9	
	Longest rally (seconds)	19	19	18	
	Longest rally (strokes)	18	16	18	
	Average rally (seconds)	8	8	8	
	Average rally (strokes)	4	4	5	
	Shuttles used	9	5	4	

Umpire: KGABOETSILE Emmanuel(BOT)

Service Judge:MARTIN Kelvin(BAR)

		KETTS San			ASINGHE S	
	Game 1	Game 2	Game 3	Game 1	Game 2	Game 3
Total points played	38	25		38	25	
Total points won	17	4		21	21	
Most consecutive points	2			2	14	
Match Points					1	
Game Points				1		
Points scored without service	13	4		14	4	
Points scored with service	4			7	17	
Biggest lead	1			4	17	
Biggest come back to win the game				1		
Service faults						
Penalties. Yellow / Red / Black Card (Score)						
Successful / Unsuccessful challenges	0/0	0/0		0/0	0/0	

	RICKETTS Samuel		2				4			6						9							11				13	14	15		П	П	1	7		٦
1	WYNTER Katherine	1			3			5					7	8				1	10						12						П	16				٦
'	SERASINGHE Sawan	1	1			3			5						8					11	12	13				15					$\Box$		18			1
	MAPASA Setyana			2			4	П			6	7					9	10						14						16	17	П		19	202	.1

	RICKETTS Samuel																1					3				
2	WYNTER Katherine																			2				4		
-	SERASINGHE Sawan																	16	17	1			19			
	MAPASA Setyana	1	2	3	4	5	6	7	8	9	10	11	12	13	14	15					18				20	21

#### NOTES

Match points will only be recorded as such, and not also as game points.





#### **Results**

### WONG G L J/ONG R N (SGP) - BAAH/ATIPAKA (GHA) 21-2, 21-5

Court: 3 Match Number: XD932

Court. 3				Water N	ullibel. AD932
Name	CGA Code Seed	Match	Game 1	Game 2	Game 3
WONG Guang Liang Jason ONG Ren-Ne	SGP	2	21	21	
BAAH Michael Opoku ATIPAKA Grace	GHA	0	2	5	
	Duration* (minutes)	15	7	7	
	Longest rally (seconds)	29	29	23	
	Longest rally (strokes)	28	28	23	
	Average rally (seconds)	8	9	7	
	Average rally (strokes)	5	6	5	
	Shuttles used	3	1	2	

Umpire: BARVE Sudip(IND)

#### Service Judge:KGABOETSILE Emmanuel(BOT)

		Guang Lian ONG Ren-Ne			H Michael O TIPAKA Grad	•
	Game 1	Game 2	Game 3	Game 1	Game 2	Game 3
Total points played	23	26		23	26	
Total points won	21	21		2	5	
Most consecutive points	7	8				
Match Points		2				
Game Points	1					
Points scored without service	2	5		2	5	
Points scored with service	19	16				
Biggest lead	19	16				
Biggest come back to win the game						
Service faults						
Penalties. Yellow / Red / Black Card (Score)						
Successful / Unsuccessful challenges	0/0	0/0		0/0	0/0	

	WONG Guang Liang Jason							6	7	8	9	10	11	12	13									
1	ONG Ren-Ne	1	2	3	4	5											14	15	16	17	18	19	20	21
'	BAAH Michael Opoku															2								
	ATIPAKA Grace						1																	

	WONG Guang Liang Jason	1	2	3				5	6	7	8												18 19 2	0	
1 2	ONG Ren-Ne					4							9	10	11	12	13	14	15	16	17			Т	21
4	BAAH Michael Opoku						2															4		Т	П
	ATIPAKA Grace				1							3												15	П

#### NOTES

Match points will only be recorded as such, and not also as game points.

#### LEGEND



## Badminton Mixed Doubles



Round of 32

#### **Results**

#### YANG B/LI M (CAN) - ADCOCK G/ADCOCK C (ENG) 10-21, 16-21

Court: 1 Match Number: XD933

CGA Sood Motch Come 1 Come 2 Come 2

Name	CGA Code Seed	Match	Game 1	Game 2	Game 3
YANG Brian LI Michelle	CAN	0	10	16	
ADCOCK Gabrielle ADCOCK Chris	ENG (2)	2	21	21	
	Duration* (minutes)	29	13	16	
	Longest rally (seconds)	49	49	40	
	Longest rally (strokes)	54	54	33	
	Average rally (seconds)	9	10	8	
	Average rally (strokes)	8	9	7	
	Shuttles used	9	3	6	

Umpire: TEMPLE Stephen(WAL)

Service Judge:TURNER David(AUS)

		YANG Brian LI Michelle			COCK Gabr DCOCK Chi	
	Game 1	Game 2	Game 3	Game 1	Game 2	Game 3
Total points played	31	37		31	37	
Total points won	10	16		21	21	
Most consecutive points	1	1		4	5	
Match Points					1	
Game Points				3		
Points scored without service	7	11		7	11	
Points scored with service	3	5		14	10	
Biggest lead		2		12	5	
Biggest come back to win the game					2	
Service faults						
Penalties. Yellow / Red / Black Card (Score)						
Successful / Unsuccessful challenges	0/1	0/0		0/0	0/0	

YANG Brian		l		1		1			1		3	1		- 1							6		1			8	•					1						
LI Michelle				1	2				Τ	Т		Т	4	1 5	5									7		Т				9	10	)	1					
ADCOCK Gabrielle	1	2	3				Г		T	T	T	9		T		T						15	16	3		Т	1	B 19	9 2	0			1					
ADCOCK Chris						4	5	6	7	' {	3	Т	Т	T	1	10	11	12	13	14					1	7	Т	Т				21	1					
					•		•				•	•	•												_			•		•		•	•					
YANG Brian					3	4			Τ			7										9	10	)	Г		1:	2 1:	3				15	<u>,</u>		П	П	
LI Michelle		1	2				ı		5	6	3	T	T	T	T					8					1	1			T		14	1				16	П	П
ADCOCK Gabrielle	1						3	4	T		T	Т	6	3 7	7	8	9	10	11					13	3	T		Т	1	5 16	3			18	19	П	П	П
ADCOCK Chris				2			ı	T	T	T	5	;	T	1		T					12					1.	4	T				17	1	П		T	20	21
	LI Michelle ADCOCK Gabrielle ADCOCK Chris  YANG Brian LI Michelle ADCOCK Gabrielle	LI Michelle  ADCOCK Gabrielle 1 ADCOCK Chris  YANG Brian LI Michelle  ADCOCK Gabrielle 1	LI Michelle	LI Michelle	LI Michelle	LI Michelle	LI Michelle	LI Michelle	LI Michelle	LI Michelle	LI Michelle	LI Michelle	LI Michelle	LI Michelle	LI Michelle	LI Michelle	LI Michelle	LI Michelle	LI Michelle	LI Michelle	LI Michelle	LI Michelle	LI Michelle	LI Michelle	LI Michelle	LI Michelle       1 2   4 5   7         ADCOCK Gabrielle       1 2 3   9   10   1516         ADCOCK Chris       4 5 6 7 8   1011   1213   14   11         YANG Brian       3 4   7   9   10   12   13   14   11         LI Michelle       1 2   5 6   8   10   11   13   13   13   13   13   14   15   13   14   15   15   16   15   16   15   16   16	LI Michelle       1 2	LI Michelle       1 2 3 4 5 7 8 10 11 2 13 14 17         ADCOCK Gabrielle ADCOCK Chris       1 2 3 4 5 6 7 8 10 11 12 13 14 17         YANG Brian LI Michelle       1 2 3 4 5 6 7 8 10 11 12 13 14 11 11         LI Michelle       1 2 5 6 6 8 8 10 11 12 13 14 11	LI Michelle       1 2 3 4 5 9 10 11 12 13 14 17         ADCOCK Gabrielle ADCOCK Chris       1 2 3 4 5 6 7 8 10 11 12 13 14 17         YANG Brian LI Michelle       1 2 5 6 8 10 10 11 12 13 14 11 12 13 14 11 17         LI Michelle       1 2 5 6 8 10 10 11 12 13 14 11 13 11 13 11 13 11 13 11 13 11 13 11 14 11 13 11 13 11 14 11 13 11 13 11 14 11 13 11 14 11 13 11 14 11 13 11 14 11 13 11 14 11 13 11 14 11 14 11 14 11 14 11 14 11 14 11 14 11 14 11 14 11 14 11 14 11 14 11 14 11 14 11 14 11 14 14	LI Michelle       1 2 3 4 5 9 10 15 16 18 19 20 1 15 16 18 18 19 20 1 15 16 18 18 19 20 1 15 16 18 18 19 20 1 15 16 18 18 19 20 1 15 16 18 19 20 1 15 16 18 18 19 20 1 15 16 18 18 19 20 1 15 16 18 18 19 20 1 15 16 18 18 19 20 1 15 16 18 18 19 20 1 15 16 18 18 19 20 1 15 16 18 18 19 20 1 15 16 18 18 19 20 1 15 16 18 18 19 20 1 15 16 18 18 19 20 1 15 16 18 18 19 20 1 15 16 18 18 19 20 1 15 16 18 18 19 20 1 15 16 18 18 19 20 1 15 16 18 18 19 20 1 15 16 18 18 19 20 1 15 16 18 18 19 20 1 15 16 18 18 19 20 1 15 16 18 18 18 18 18 18 18 18 18 18 18 18 18	LI Michelle       1 2 3 4 5 9 10 11 21 31 4 17         ADCOCK Gabrielle ADCOCK Chris       1 2 3 4 5 6 7 8 10 11 12 13 14 17         YANG Brian LI Michelle       1 2 3 4 5 6 7 8 9 10 11 12 13 14 11 11 11 11 11 11 11 11 11 11 11 11	LI Michelle       1 2 3 4 5 9 10 15 16 18 19 20 18 19	LI Michelle       1 2 3 4 5 9 10         ADCOCK Gabrielle ADCOCK Chris       1 2 3 4 5 6 7 8 10 11 12 13 14 17 17 12 13 14 17 17 12 13 14 14 17 17 12 13 14 14 17 17 12 13 14 14 17 17 12 13 14 14 17 17 12 13 14 14 17 17 12 13 14 14 17 17 12 13 14 14 17 17 12 13 14 14 17 17 12 13 14 14 17 17 12 13 14 14 17 17 12 13 14 14 17 17 12 13 14 14 17 17 12 13 14 14 17 17 12 13 14 14 17 17 12 13 14 14 17 17 12 13 14 14 14 17 17 12 13 14 14 14 17 17 12 13 14 14 14 17 17 14 14 14 14 17 14 14 14 14 17 17 14 14 14 14 17 17 17 18 18 18 18 18 18 18 18 18 18 18 18 18	LI Michelle       1 2 3 4 5 9 10         ADCOCK Gabrielle ADCOCK Chris       1 2 3 4 5 6 7 8 1011121314 17 21         YANG Brian LI Michelle       1 2 3 4 5 6 7 8 111 1213 14 11 11 14 14 14 14 17 14 14 14 14 17 15 16 15 16 16 16 16 16 16 16 16 16 16 16 16 16	LI Michelle       1 2 3 4 5 9 10         ADCOCK Gabrielle ADCOCK Chris       1 2 3 4 5 6 7 8 10 11 12 13 14 17 21         YANG Brian LI Michelle       1 2 3 4 5 6 7 8 9 10 11 12 13 14 15 16 18 19 20 12 15 16 16 18 19 20 12 15 16 16 18 19 20 12 15 16 18 19 20 12 15 16 18 18 19 20 12 15 16 18 18 19 20 12 15 16 18 18 19 20 12 15 16 18 18 19 20 12 15 16 18 18 19 20 12 15 16 18 18 19 20 12 15 16 18 18 19 20 12 12 12 15 16 18 18 19 20 12 12 12 12 12 12 12 12 12 12 12 12 12	LI Michelle       1 2 3 4 5 9 10         ADCOCK Gabrielle ADCOCK Chris       1 2 3 4 5 6 7 8 10 11 12 13 14 17 21         YANG Brian LI Michelle       1 2 3 4 5 6 7 8 9 10 11 12 13 14 11 14 14 14 14 14 15 16 18 19 10 11 12 13 14 15 16 18 19 10 11 12 13 14 15 16 18 19 10 11 12 13 15 16 18 19 10 11 12 13 15 16 18 19 10 11 12 13 15 16 18 19 10 11 12 13 15 16 18 19 19 10 11 12 13 15 16 18 18 19 10 11 12 13 15 16 18 18 19 10 11 12 13 15 16 18 18 19 10 11 12 13 15 16 18 18 19 10 11 12 13 15 16 18 18 19 10 11 12 13 15 16 18 18 19 10 11 12 13 15 16 18 18 19 10 11 12 13 15 16 18 18 19 10 11 12 13 15 16 18 18 19 10 11 12 13 15 16 18 18 19 10 11 12 13 15 16 18 18 18 19 10 11 12 13 15 16 18 18 19 10 11 12 13 15 16 18 18 18 18 18 18 18 18 18 18 18 18 18	LI Michelle     1 2 3 4 5 9 10       ADCOCK Gabrielle ADCOCK Chris     1 2 3 4 5 6 7 8 1011121314 17 21       YANG Brian LI Michelle     1 2 3 4 5 6 7 8 1011121314 17 1213 14 15 16 16 18 19 20       LI Michelle     1 2 5 6 7 8 1011 1 12 13 14 17 15 16 18 19 10 11 12 13 15 16 18 19 10 11 12 13 15 16 18 19 10 11 12 13 15 16 18 19 10 11 12 13 15 16 18 19 10 11 12 13 15 16 18 19 19 10 11 12 13 15 16 18 19 19 10 11 12 13 15 16 18 19 19 10 11 12 13 15 16 18 19 10 11 12 13 15 16 18 19 19 10 11 12 13 15 16 18 19 10 11 12 13 12 13 15 16 18 19 10 11 12 13 12 13 15 16 18 19 10 11 12 13 12 13 15 16 18 19 10 11 12 13 12 13 12 13 12 13 12 13 13 15 15 16 18 10 12 12 13 13 15 15 16 18 10 12 12 13 13 15 15 16 18 12 12 12 12 13 12 12 12 12 13 12 12 13 12 12 12 12 12 12 12 12 12 12 12 12 12	LI Michelle

#### NOTES

Match points will only be recorded as such, and not also as game points.

#### LEGEND



## Carrara Sports Hall 2 Badminton THU 12 APR 2018 Mixed Doubles



#### **Results**

GOH SH/LAI SJ (MAS) - DONKOR/AMASAH (GHA) 21-3, 21-10

Court: 1 Match Number: XD934

Court. 1				IVIALCITIV	ullibel. AD934
Name	CGA Code Seed	Match	Game 1	Game 2	Game 3
GOH Soon Huat LAI Shevon Jemie	MAS (1)	2	21	21	
DONKOR Emmanuel AMASAH Stella Koteikai	GHA	0	3	10	
	Duration* (minutes)	22	8	12	
	Longest rally (seconds)	45	28	45	
	Longest rally (strokes)	44	23	44	
	Average rally (seconds)	8	8	9	
	Average rally (strokes)	6	6	7	
	Shuttles used	6	3	3	

Umpire: GUBB Trish(NZL)

#### Service Judge: VAN-DER-MERWE Andre(RSA)

		OH Soon Ηι Shevon Je			NKOR Emma SAH Stella K	
	Game 1	Game 2	Game 3	Game 1	Game 2	Game 3
Total points played	24	31		24	31	
Total points won	21	21		3	10	
Most consecutive points	6	4			2	
Match Points		1				
Game Points	1					
Points scored without service	3	6		3	6	
Points scored with service	18	15			4	
Biggest lead	18	12				
Biggest come back to win the game						
Service faults		1				
Penalties. Yellow / Red / Black Card (Score)						
Successful / Unsuccessful challenges	0/0	0/0		0/0	0/0	

Г		GOH Soon Huat									8	9								15	16	17	18	192	0 21
	1	LAI Shevon Jemie	1	2	3	4	5	6	7					10	11	12	13	14							
	,	DONKOR Emmanuel								1									3						
L		AMASAH Stella Koteikai											2												

	GOH Soon Huat						5								11 1	2							16	17	18 1	19				П	П
1 2	LAI Shevon Jemie	1	2	3	4				6	7	8	9	10						13	14	15					T				20	21
-	DONKOR Emmanuel					1								3								7									П
	AMASAH Stella Koteikai							2					1			4	5	6								T	8	9	10	П	П

#### NOTES

Match points will only be recorded as such, and not also as game points.

#### LEGEND





#### **Results**

### RANKIREDDY S/PONNAPPA A (IND) - TSAI K/YAKURA N (CAN) 21-10, 21-7

Court: 1 Match Number: XD935

Court.				Water N	ullibel. AD933
Name	CGA Code Seed	Match	Game 1	Game 2	Game 3
RANKIREDDY Satwik PONNAPPA Ashwini	IND	2	21	21	
TSAI Kristen YAKURA Nyl	CAN	0	10	7	
	Duration* (minutes)	26	13	12	
	Longest rally (seconds)	30	30	22	
	Longest rally (strokes)	27	27	21	
	Average rally (seconds)	8	8	9	
	Average rally (strokes)	5	5	6	
	Shuttles used	10	6	4	

Umpire: BRAMLEY Richard(NZL)

Service Judge:TEMPLE Stephen(WAL)

		KIREDDY Sa INAPPA Ash			TSAI Krister YAKURA Ny	-
	Game 1	Game 2	Game 3	Game 1	Game 2	Game 3
Total points played	31	28		31	28	
Total points won	21	21		10	7	
Most consecutive points	4	5		1		
Match Points		2				
Game Points	1					
Points scored without service	10	7		9	7	
Points scored with service	11	14		1		
Biggest lead	11	14				
Biggest come back to win the game						
Service faults	1			1		
Penalties. Yellow / Red / Black Card (Score)						
Successful / Unsuccessful challenges	0/0	0/0		0/0	0/0	

	RANKIREDDY Satwik			2				П		6	7	8	9					11	12	13				15				17	18	19	202
1	PONNAPPA Ashwini	1				3	4	5							10							14				16					
'	TSAI Kristen		1						3							5	6						8				10				
	YAKURA Nyi				2									4							7				9						

	RANKIREDDY Satwik					4	5	6	7	8	9				11								17 18	8 19	)		2	1
2	PONNAPPA Ashwini	1	2	3									10				12	13	14	15	16	П		Т		20	П	٦
-	TSAI Kristen											2				4								T	6		Т	٦
	YAKURA Nyi				1									3								5					7	7

#### NOTES

Match points will only be recorded as such, and not also as game points.

#### LEGEND





#### **Results**

#### ELLIS M/SMITH L (ENG) - LEYDON-DAVIS O/LEYDON-DAVIS S (NZL) 21-17, 21-12

Court: 2				Match N	umber: XD936
Name	CGA Code Seed	Match	Game 1	Game 2	Game 3
ELLIS Marcus SMITH Lauren	ENG (3)	2	21	21	
LEYDON-DAVIS Oliver LEYDON-DAVIS Susannah	NZL	0	17	12	
	Duration* (minutes)	35	18	16	
	Longest rally (seconds)	26	26	21	
	Longest rally (strokes)	23	23	18	
	Average rally (seconds)	8	8	8	
	Average rally (strokes)	5	6	5	
	Shuttles used	11	7	4	

Umpire: TURNER David(AUS) Service Judge:PILVEN Greg(AUS)

	_	ELLIS Marcu SMITH Laure	-		OON-DAVIS ON-DAVIS SU	
	Game 1	Game 2	Game 3	Game 1	Game 2	Game 3
Total points played	38	33		38	33	
Total points won	21	21		17	12	
Most consecutive points	4	6		3	2	
Match Points		1				
Game Points	3					
Points scored without service	12	6		12	6	
Points scored with service	9	15		5	6	
Biggest lead	5	9			4	
Biggest come back to win the game		4				
Service faults						
Penalties. Yellow / Red / Black Card (Score)						
Successful / Unsuccessful challenges	0/0	0/0		0/0	0/0	

	ELLIS Marcus	ı		2					5					7			Т							1	3 1	4					17			- 1	19 2	)		ı
1	SMITH Lauren	1				3	4			-	6				- 1	8 9	1	0 1	11	2							1	15	16				18					21
'	LEYDON-DAVIS Oliver				2					4					7											1	12					14				16	17	П
	LEYDON-DAVIS Susannah		1					3				5	6							8	8 9	9 1	0 1	1			T			13				15				П

Г		ELLIS Marcus			1	2							4	5	6	7									Т	Т	15	16	17	18		Т	Т	٦
	2	SMITH Lauren							3									8	9	10	11	12	13	14	Т			Π				192	202	1
	2	LEYDON-DAVIS Oliver					3	4									8														12			
		LEYDON-DAVIS Susannah	1	2						5	6	7												Ç	) 1	01	1	П				$\top$		1

#### NOTES

Match points will only be recorded as such, and not also as game points.



THU 12 APR 2018

# Badminton Mixed Doubles Round of 16



#### Results

#### TAN W H/HEE Y K T (SGP) - DIAS S/HENDAHEWA TP (SRI) 23-21, 21-19

Court: 3 Match Number: XD937

Court. 3				IVIALUII IN	uilibei. ADSS
Name	CGA Code Seed	Match	Game 1	Game 2	Game 3
TAN Wei Han HEE Yong Kai Terry	SGP (5)	2	23	21	
DIAS Sachin HENDAHEWA Thilini Pramodika	SRI	0	21	19	
	Duration* (minutes)	41	20	19	
	Longest rally (seconds)	31	31	26	
	Longest rally (strokes)	37	37	29	
	Average rally (seconds)	9	10	9	
	Average rally (strokes)	7	8	7	
	Shuttles used	9	6	3	

Umpire: SPEIGHT Gail(AUS) Service Judge: BHATT Jiten(AUS)

		TAN Wei Ha E Yong Kai 1	-		DIAS Sachir EWA Thilini f	-
	Game 1	Game 2	Game 3	Game 1	Game 2	Game 3
Total points played	44	40		44	40	
Total points won	23	21		21	19	
Most consecutive points	3	4		2	3	
Match Points		2				
Game Points	2			1		
Points scored without service	13	11		12	11	
Points scored with service	10	10		9	8	
Biggest lead	4	2		1	3	
Biggest come back to win the game	1	3				
Service faults						
Penalties. Yellow / Red / Black Card (Score)						
Successful / Unsuccessful challenges	0/0	0/0		0/0	0/0	

	TAN Wei Han		1					4					7							12						14	15								18	19						21
1	HEE Yong Kai Terry				2	Т	Т			5	6				8	9	10	11					7	13						16	17	1							20	)		
'	DIAS Sachin	1				3	4					6							8						12							15	16	17	1					20	21	
	HENDAHEWA Thilini Pramodika			2		Τ	Т		5					7						,	9 1	0 1	11					13	14								18	19	)			П
		22	23	3																																						
1	HEE Yong Kai Terry		П																																							
'	DIAS Sachin		Г																																							
	HENDAHEWA Thilini Pramodika																																									

	TAN Wei Han						2			Τ		15	5 (	6	Т			Т	8										14	115	5	Τ	T	T	T	T	T			19	20	Т	٦
2	HEE Yong Kai Terry			1	Π		Г		3	4	ļ	T			Т	7		Т				9	10	11	12	13	Г				Т	Т	Т	Т	1	16	17	18			П	7	21
-	DIAS Sachin				3	4				Τ	6	; [			П		8 9	9									12	13	3			Т	T	T	Т		П		18		П	Т	
	HENDAHEWA Thilini Pramodika	1	2		П			5		Т		Т	Т	17	7			T		10	11								П		14	41	5 1	16	7		П				1	19	П

#### NOTES

Match points will only be recorded as such, and not also as game points.

#### LEGEND



THU 12 APR 2018

#### **Badminton Mixed Doubles** Round of 16

3



#### Results

#### DUNN A/O'DONNELL E (SCO) - CHAN PS/GOH LY (MAS) 9-21, 16-21

Court: 3 Match Number: XD938 CGA Game 2 Name Seed Match Game 1 Game 3 Code SCO 0 9 16 **DUNN Alexander** O'DONNELL Eleanor MAS (8) 2 21 21 **CHAN Peng Soon GOH Liu Ying** Duration\* (minutes) 11 15 27 Longest rally (seconds) 21 21 21 Longest rally (strokes) 22 22 21 Average rally (seconds) 8 8 8 Average rally (strokes) 6 6 6

7

4

Shuttles used Umpire: BHATT Jiten(AUS) Service Judge:SPEIGHT Gail(AUS)

	_	UNN Alexand ONNELL Ele			AN Peng So GOH Liu Yin	
	Game 1	Game 2	Game 3	Game 1	Game 2	Game 3
Total points played	30	37		30	37	
Total points won	9	16		21	21	
Most consecutive points	1	3		5	3	
Match Points					1	
Game Points				2		
Points scored without service	6	10		6	10	
Points scored with service	3	6		15	11	
Biggest lead		4		12	5	
Biggest come back to win the game					4	
Service faults						
Penalties. Yellow / Red / Black Card (Score)						
Successful / Unsuccessful challenges	0/0	0/0		0/0	0/0	

	DUNN Alexander O'DONNELL Eleanor			Ļ					5	5		6						8	3					ç	Ţ	ŀ	10	11	-	12		13	3	Ţ	4 1	I		16	6	I	I	_
	GOH Liu Ying	1	2	3	4	5	6									10	11	1	2									18						2	21							
	CHAN Peng Soon									Ţ.	7	8	9							,	13	14	1	51	6 1	7			П		19	20	0	Τ								
1	O'DONNELL Eleanor							1	2	2										5					T				7	8				Τ								
	DUNN Alexander	1												3	4			1			- 1						6		, 1				9	1								

#### NOTES

Match points will only be recorded as such, and not also as game points.



THU 12 APR 2018

# Badminton Mixed Doubles Round of 16



#### **Results**

### CHRISNANTA D B/WONG J Y C (SGP) - CHOPRA P/REDDY NS (IND) 19-21, 13-21

Court: 3 Match Number: XD939

Odurt. 5				Water	uniber. AD35
Name	CGA Code Seed	Match	Game 1	Game 2	Game 3
CHRISNANTA Danny Bawa WONG Jia Ying Crystal	SGP	0	19	13	
CHOPRA Pranaav REDDY N. Sikki	IND (4)	2	21	21	
	Duration* (minutes)	36	17	17	
	Longest rally (seconds)	25	25	23	
	Longest rally (strokes)	29	29	26	
	Average rally (seconds)	8	9	8	
	Average rally (strokes)	7	7	7	
	Shuttles used	14	6	8	

Umpire: de ALWIS EDIRISINGHE Lakpriya(SRI)

Service Judge:SEMUGABI Harriet(UGA)

		NANTA Danr IG Jia Ying C			IOPRA Pran EDDY N. Sil	
	Game 1	Game 2	Game 3	Game 1	Game 2	Game 3
Total points played	40	34		40	34	
Total points won	19	13		21	21	
Most consecutive points	4	2		9	3	
Match Points					2	
Game Points				3		
Points scored without service	9	11		9	11	
Points scored with service	10	2		12	10	
Biggest lead	5			5	8	
Biggest come back to win the game				5		
Service faults				1	1	
Penalties. Yellow / Red / Black Card (Score)						
Successful / Unsuccessful challenges	0/0	0/0		0/0	0/0	

1 WONG Jia	a Vina Crystal								- 1								1							10	11	12					1	5			17			
CHODBY	a ring Orystal	1	1	2	3		T			5	6	7	8 9	9														1	3 1	14			16			1	8 19	9
CHOFKA	Pranaav					2	2								5 6	7	8	9	10	11	12	13	14							1	17			19				21
REDDY N.	I. Sikki	1					T	3 (	4																	1	5 1	6				18			2	20		

	CHRISNANTA Danny Bawa				2					4								8			Τ		10			1	2				Т	$\neg$
1 2	WONG Jia Ying Crystal		1	П		Т		3					5	6	7					(	9				11						13	٦
-	CHOPRA Pranaav			2					6							9	10					3 14	1			16					2	
	REDDY N. Sikki	1			3	4	1 5				7	8						1	11	12				15			17	18	19	20		$\neg$

#### NOTES

Match points will only be recorded as such, and not also as game points.

#### LEGEND





#### **Results**

### LINDEMAN T/TAM B (CAN) - SERASINGHE S/MAPASA S (AUS) 14-21, 18-21

Court: 2 Match Number: XD940

CGA .				
Code Seed	Match	Game 1	Game 2	Game 3
CAN	0	14	18	
AUS (7)	2	21	21	
Duration* (minutes)	31	14	16	
Longest rally (seconds)	28	28	23	
Longest rally (strokes)	31	31	20	
Average rally (seconds)	8	8	9	
Average rally (strokes)	7	7	7	
Shuttles used	8	5	3	
	Code CAN  AUS (7)  Duration* (minutes) Longest rally (seconds) Longest rally (strokes) Average rally (strokes) Average rally (strokes)	Code         Seed         Match           CAN         0           AUS         (7)         2           Duration* (minutes)         31           Longest rally (seconds)         28           Longest rally (strokes)         31           Average rally (seconds)         8           Average rally (strokes)         7	Code         Seed         Match         Game 1           CAN         0         14           AUS         (7)         2         21           Duration* (minutes)         31         14           Longest rally (seconds)         28         28           Longest rally (strokes)         31         31           Average rally (strokes)         8         8           Average rally (strokes)         7         7	Code         Seed         Match         Game 1         Game 2           CAN         0         14         18           AUS (7)         2         21         21           Duration* (minutes)         31         14         16           Longest rally (seconds)         28         28         23           Longest rally (strokes)         31         31         20           Average rally (seconds)         8         8         9           Average rally (strokes)         7         7         7

Umpire: BARVE Sudip(IND)

#### Service Judge:MUKHERJEE Bikash(NZL)

		INDEMAN T			ASINGHE S APASA Setya	
	Game 1	Game 2	Game 3	Game 1	Game 2	Game 3
Total points played	35	39		35	39	
Total points won	14	18		21	21	
Most consecutive points	2	3		4	2	
Match Points					1	
Game Points				3		
Points scored without service	9	10		9	10	
Points scored with service	5	8		12	11	
Biggest lead		3		9	4	
Biggest come back to win the game					3	
Service faults						
Penalties. Yellow / Red / Black Card (Score)						
Successful / Unsuccessful challenges	0/0	0/0		0/0	0/0	

	LINDEMAN Ty				1							5										7				9				Г				131	4	٦
1	TAM Brittney						2	3	; 4	ļ ļ						6								8					10		12					1
'	SERASINGHE Sawan					4	Γ	Τ					7	8	9								15	5			17	118	3						2	1
	MAPASA Setyana	1	2	3				T			5 6						10	11	12	13	14				16							19	20			1
																																				_
	I INDEMANTA	-	1	-		-	-	$\neg$	$\neg$		$\overline{}$	-	-				$\overline{}$	110						40	$\overline{}$	-		-		$\overline{}$	-	4.5		-	$\neg$	$\neg$

	LINDEMAN Ty		1						6								10						13							15	5			1			
2	TAM Brittney				2	3	4 5						7	8	9			Т	1	11	12					1	14		Т					16	317	18	
2	SERASINGHE Sawan			2						4	5	6						8 9	9				1	11 1	2 1	3					17	18	19	1		П	
	MAPASA Setyana	1						3								7						10					1	141	5 1	6							20 21

#### NOTES

Match points will only be recorded as such, and not also as game points.

#### LEGEND



THU 12 APR 2018

# Badminton Mixed Doubles Round of 16



#### **Results**

## WONG G L J/ONG R N (SGP) - ADCOCK G/ADCOCK C (ENG) 16-21, 17-21

Court: 2 Match Number: XD941

Court. 2				IVIALCII IV	uilibei. AD94 i
Name	CGA Code Seed	Match	Game 1	Game 2	Game 3
WONG Guang Liang Jason ONG Ren-Ne	SGP	0	16	17	
ADCOCK Gabrielle ADCOCK Chris	ENG (2)	2	21	21	
	Duration* (minutes)	28	13	15	
	Longest rally (seconds)	28	28	25	
	Longest rally (strokes)	32	32	23	
	Average rally (seconds)	8	8	8	
	Average rally (strokes)	6	6	7	
	Shuttles used	7	3	4	

Umpire: TAN AI TENG Kristil(MAS)

Service Judge:WONG David(MAS)

		Guang Lian ONG Ren-Ne			COCK Gabri DCOCK Chr	
	Game 1	Game 2	Game 3	Game 1	Game 2	Game 3
Total points played	37	38		37	38	
Total points won	16	17		21	21	
Most consecutive points	2	3		2	2	
Match Points					5	
Game Points				2		
Points scored without service	10	11		10	11	
Points scored with service	6	6		11	10	
Biggest lead	1	1		6	7	
Biggest come back to win the game				1	1	
Service faults	1	2		1		
Penalties. Yellow / Red / Black Card (Score)						
Successful / Unsuccessful challenges	0/0	0/0		0/0	0/0	

	WONG Guang Liang Jason					2	3			Τ			5	5 6	7	7						9						11	12									16	
4	ONG Ren-Ne	1								4	4	Т	Т				Т	3	3	Т						10							13	14	15	5			
,	ADCOCK Gabrielle							4	5	Т			Т			8	3 9	•				1	12	13	14					16	17	18							21
	ADCOCK Chris		1	2	3			Г		T	-	7	7		T		T		1	0 1	11						15									19	20		$\neg$
	WONG Guang Liang Jason	Г				2	3		T	Т	Ŧ	Ī	T	16	 i	Ŧ	Ī	18	3	1	T		1		10	11			П		1	13			Г	Т	Τ	П	
	WONG Guang Liang Jason ONG Ren-Ne	1					3			ł	4	1 5	5	6	<u> </u>	7	,	8	3	+	1	4	9		10	11				12		13				14	115	16 <sup>2</sup>	17
2		1					3	4	5	6	_	1 5	5	6	8	1	,	8		0 1	111		9		10		14	15	16	12				19	20		115	16	17

#### NOTES

Match points will only be recorded as such, and not also as game points.

#### LEGEND





# Badminton Mixed Doubles Quarterfinals



#### **Results**

#### GOH SH/LAI SJ (MAS) - RANKIREDDY S/PONNAPPA A (IND) 19-21, 19-21

Court: 2 Match Number: XD942

Court. Z				IVIALUII IN	ullibel. AD942
Name	CGA Code Seed	Match	Game 1	Game 2	Game 3
GOH Soon Huat LAI Shevon Jemie	MAS (1)	0	19	19	
RANKIREDDY Satwik PONNAPPA Ashwini	IND	2	21	21	
	Duration* (minutes)	49	21	26	
	Longest rally (seconds)	35	25	35	
	Longest rally (strokes)	35	29	35	
	Average rally (seconds)	8	7	9	
	Average rally (strokes)	7	6	8	
	Shuttles used	19	9	10	

Umpire: MARTIN Kelvin(BAR) Service Judge: TURNER David(AUS)

	_	OH Soon Hu I Shevon Jer			KIREDDY S	
	Game 1	Game 2	Game 3	Game 1	Game 2	Game 3
Total points played	40	40		40	40	
Total points won	19	19		21	21	
Most consecutive points	3	3		3	4	
Match Points					2	
Game Points				2		
Points scored without service	13	13		14	13	
Points scored with service	6	6		7	8	
Biggest lead	1	4		5	3	
Biggest come back to win the game				1	4	
Service faults						
Penalties. Yellow / Red / Black Card (Score)						
Successful / Unsuccessful challenges	0/0	0/0		0/0	0/0	

	GOH Soon Huat		1		Τ		3	4					6	; <u> </u>					П	8					11	12							14							19	П
1	LAI Shevon Jemie				2					5	5		Т					7				9	10						13						15	16	17	18	3		П
'	RANKIREDDY Satwik			2					4				Т	7	7 8	3 9	) 1	0			12	2					14	15					-	19					П		21
	PONNAPPA Ashwini	1		T	T	3					5	6	;				T	T	1	1				13						16	17	18							20	П	П
							_	_									-		_		_			_	_			_					_	- 1	_	_	_	_			
	GOH Soon Huat	T		_ _	2		T	 	<u> </u>	T	4	T	T	Ť	<u> </u>	Ť	8	T	<u> </u>	T	<u> </u>			13				15	16					_		 		18	3	$\Box$	
l .	GOH Soon Huat LAI Shevon Jemie	F	1	F	2		F	3		İ		+	5	5 6	3 7	7	8	-	9	10	) 11	1 12		13		14		15	16					_	17			18	3	19	
2			1	2					5	6 6	4	1	5	5 6	3 7	7 8		-	9	10	) 11	1 12		13		14		15	16				1		17	18	19		3	-	21

#### NOTES

Match points will only be recorded as such, and not also as game points.

#### LEGEND





# Badminton Mixed Doubles Quarterfinals



#### **Results**

#### ELLIS M/SMITH L (ENG) - TAN W H/HEE Y K T (SGP) 21-17, 21-13

Court: 1 Match Number: XD943

Court. 1				Water N	iuilibei. AD943
Name	CGA Code Seed	Match	Game 1	Game 2	Game 3
ELLIS Marcus SMITH Lauren	ENG (3)	2	21	21	
TAN Wei Han HEE Yong Kai Terry	SGP (5)	0	17	13	
	Duration* (minutes)	38	19	17	
	Longest rally (seconds)	42	35	42	
	Longest rally (strokes)	51	36	51	
	Average rally (seconds)	9	10	9	
	Average rally (strokes)	7	7	7	
	Shuttles used	8	5	3	

Umpire: WONG David(MAS)

#### Service Judge:BARVE Sudip(IND)

	_	LLIS Marcu MITH Laure	-		TAN Wei Haı E Yong Kai T	-
	Game 1	Game 2	Game 3	Game 1	Game 2	Game 3
Total points played	38	34		38	34	
Total points won	21	21		17	13	
Most consecutive points	4	4		1	2	
Match Points		2				
Game Points	2					
Points scored without service	13	9		13	9	
Points scored with service	8	12		4	4	
Biggest lead	4	9		3	1	
Biggest come back to win the game	3	1				
Service faults						
Penalties. Yellow / Red / Black Card (Score)						
Successful / Unsuccessful challenges	0/0	0/0		0/0	0/1	

ELLIS Marcus		1					3					6								11			13					151	161	17 1	8 19	)		21
SMITH Lauren					2			4	5	T			Т		7	8	9	10			12	:			14		$\exists$	T	T	T			20	
TAN Wei Han	1					4				6	7								10			12				14	15		T				17	7
HEE Yong Kai Terry			2	З			5						8	9						1	1			13					Т			16		

	ELLIS Marcus		1						5	6	7	8 '	9						12									18	19				2	<b>?</b> 1
2	SMITH Lauren				2	3	4				П	П		П	T	1	0 1	1					13	14	15	16	17					20		٦
-	TAN Wei Han	1						3							T			6										10					13	٦
	HEE Yong Kai Terry			2						Т	T		T	4	. !	5				7	8	9								11	12			$\neg$

#### NOTES

Match points will only be recorded as such, and not also as game points.

#### LEGEND





# Badminton Mixed Doubles Quarterfinals



#### **Results**

CHAN PS/GOH LY (MAS) - CHOPRA P/REDDY NS (IND) 21-17, 21-12

Court: 1 Match Number: XD944

Court.				Water N	ullibel. AD944
Name	CGA Code Seed	Match	Game 1	Game 2	Game 3
CHAN Peng Soon GOH Liu Ying	MAS (8)	2	21	21	
CHOPRA Pranaav REDDY N. Sikki	IND (4)	0	17	12	
	Duration* (minutes)	39	20	18	
	Longest rally (seconds)	26	23	26	
	Longest rally (strokes)	30	27	30	
	Average rally (seconds)	8	8	9	
	Average rally (strokes)	8	8	8	
	Shuttles used	12	6	6	

Umpire: GUBB Trish(NZL)

#### Service Judge:PILVEN Greg(AUS)

		AN Peng So GOH Liu Yin			IOPRA Prana EDDY N. Sil	
	Game 1	Game 2	Game 3	Game 1	Game 2	Game 3
Total points played	38	33		38	33	
Total points won	21	21		17	12	
Most consecutive points	3	6		2	2	
Match Points		4				
Game Points	1					
Points scored without service	12	8		12	8	
Points scored with service	9	13		5	4	
Biggest lead	4	11		2	1	
Biggest come back to win the game	2	1				
Service faults	1					
Penalties. Yellow / Red / Black Card (Score)						
Successful / Unsuccessful challenges	0/0	0/0		0/0	1/0	

	CHAN Peng Soon				2				4	5						8			1	0			12	2									17	7					
1	GOH Liu Ying	1					3						6	7				9			ŀ	11					13	3 1	41	5 1	6		T		1	8 1	92	0 2	<u>1</u>
'	CHOPRA Pranaav					3					5	6					8			1	10			12	13	3 14	1							1	7				
	REDDY N. Sikki		1	2				4							7			,				1	1								1:	5 1	6					T	

		CHAN Peng Soon				2	3										11					1	4				17	18	19	20		$\perp$	$\perp$	
Ι.	2	GOH Liu Ying	1						4	5	6	7	8	9	10				12	13				1	5 16	3						Т	2	.1
'	_	CHOPRA Pranaav						3										5					8	3							101	11:	2	
		REDDY N. Sikki		1	2											4					6	7				9						T	T	٦

#### NOTES

Match points will only be recorded as such, and not also as game points.

#### LEGEND



# Badminton Mixed Doubles Quarterfinals



#### **Results**

### SERASINGHE S/MAPASA S (AUS) - ADCOCK G/ADCOCK C (ENG) 10-21, 14-21

Court: 2 Match Number: XD945

			Mutonin	ullibel. ADDT
CGA Code Seed	Match	Game 1	Game 2	Game 3
AUS (7)	0	10	14	
ENG (2)	2	21	21	
Duration* (minutes)	30	13	15	
Longest rally (seconds)	31	30	31	
Longest rally (strokes)	31	31	29	
Average rally (seconds)	10	11	10	
Average rally (strokes)	7	8	6	
Shuttles used	10	3	7	
	Code AUS (7)  ENG (2)  Duration* (minutes) Longest rally (seconds) Longest rally (strokes) Average rally (strokes) Average rally (strokes)	Code         Seed         Match           AUS         (7)         0           ENG         (2)         2           Duration* (minutes)         30           Longest rally (seconds)         31           Longest rally (strokes)         31           Average rally (seconds)         10           Average rally (strokes)         7	Code         Seed         Match         Game 1           AUS         (7)         0         10           ENG         (2)         2         21           Duration* (minutes)         30         13           Longest rally (seconds)         31         30           Longest rally (strokes)         31         31           Average rally (seconds)         10         11           Average rally (strokes)         7         8	CGA Code         Seed         Match         Game 1         Game 2           AUS (7)         0         10         14           ENG (2)         2         21         21           Duration* (minutes)         30         13         15           Longest rally (seconds)         31         30         31           Longest rally (strokes)         31         31         29           Average rally (seconds)         10         11         10           Average rally (strokes)         7         8         6

Umpire: BARVE Sudip(IND)

Service Judge:TAN AI TENG Kristil(MAS)

		ASINGHE S APASA Setya			COCK Gabri DCOCK Chr	
	Game 1	Game 2	Game 3	Game 1	Game 2	Game 3
Total points played	31	35		31	35	
Total points won	10	14		21	21	
Most consecutive points	2	4		6	3	
Match Points					1	
Game Points				1		
Points scored without service	7	8		8	8	
Points scored with service	3	6		13	13	
Biggest lead	1	1		11	8	
Biggest come back to win the game				1	1	
Service faults						
Penalties. Yellow / Red / Black Card (Score)						
Successful / Unsuccessful challenges	0/0	0/0		0/0	0/0	

	SERASINGHE Sawan	Г	Т	1	1	2	3	Γ				5						7	8				Τ				Τ			10						7				
1	MAPASA Setyana		Т					Γ	4	1						6					9		Т				Τ	Т		П	П					٦				
'	ADCOCK Gabrielle	1	2	2				Γ		٦,	4						8					1(	0 1	11	21	3 1	4 1	5 1	6	П	П					٦				
	ADCOCK Chris		Т		П			3	3				5	6	7					9			Τ				Τ				17	18	3 19	2	02	:1				
		_												_					_	_			_										_			_				
	SERASINGHE Sawan	1	T	Ť	_ _			T	Ť	T			3				5					Γ	T	Ť	T	8	1	9 1	0	11	12		Г	Г	Ť	_ _	Т	Т	Т	٦
1	SERASINGHE Sawan MAPASA Setyana	1	F	+	_ 			2		1			3	F	4		5					6	7	,	+	8		9 1	0	11	12	F	F		+	_ _ 	3 14	1	Ŧ	7
		1								5	6	7	3		4	9	5					6	7	, 1	41		; (	9 1	0	11	12	:				1:	-		02	1

NOTES

Match points will only be recorded as such, and not also as game points.

LEGEND



SAT 14 APR 2018

## Badminton Mixed Doubles Semifinals



#### Results

## RANKIREDDY S/PONNAPPA A (IND) - ELLIS M/SMITH L (ENG) 22-20, 18-21, 16-21

Court: 2 Match Number: XD946 CGA Game 2 Name Seed Match Game 1 Game 3 Code IND 1 22 18 16 RANKIREDDY Satwik PONNAPPA Ashwini 20 **ENG** (3) 2 21 21 **ELLIS Marcus** SMITH Lauren Duration\* (minutes) 64 21 21 20 Longest rally (seconds) 26 26 19 20 Longest rally (strokes) 31 31 23 23 7 7 Average rally (seconds) 8 8 Average rally (strokes) 6 6 7 6

14

Shuttles used

**Umpire:** YUH-CHERNG Ting(SGP)

#### Service Judge: MUKHERJEE Bikash (NZL)

6

3

5

	1	IKIREDDY S NNAPPA Ash		_	LLIS Marcu MITH Laure	-
	Game 1	Game 2	Game 3	Game 1	Game 2	Game 3
Total points played	42	39	37	42	39	37
Total points won	22	18	16	20	21	21
Most consecutive points	3	5	1	5	3	3
Match Points						3
Game Points	1			2	1	
Points scored without service	11	8	12	10	9	12
Points scored with service	11	10	4	10	12	9
Biggest lead	2		1	5	8	6
Biggest come back to win the game	5					1
Service faults	1	1		1	2	
Penalties. Yellow / Red / Black Card (Score)						
Successful / Unsuccessful challenges	0/0	0/0	0/0	0/0	0/0	0/0

	RANKIREDDY Satwik PONNAPPA Ashwini				2			_			1					6		_	_		9	10		1		1	2 13	3		4.5			161	171	18					Ţ	_
1			1			_		3	4 5		1	4		4_	١.,			7	8				_	1		┵		_	14	15			_	_	_	_	_1	92	.0 2	4	4
	ELLIS Marcus			2						5	5   6	3 7	<b>7</b>   8	9	10					12					1	5					17	18						$\perp$			
	SMITH Lauren	1				3	4										11					1	3 1	4				16	i						- 1	19 2	0				
	RANKIREDDY Satwik								12	2	Т	Т		Т			5	6	7	8			Т	Т	1	0				13	14	15	16	17 1	18		Т	٦			
2	PONNAPPA Ashwini			П	1				T		T	T	3	4									9			T	11	12				П	Т		T		Т	٦			
~	ELLIS Marcus			П		4	5	6	7		T	T			11	12	1							1	6				18			П	T		T		Т	٦			
	SMITH Lauren	1	2	3						8	3 9	9 1	0								13	141	5	T		1	7						T		1	192	02	1			
																																						_			
	RANKIREDDY Satwik				2					4	1				7	8					10			Τ			13	3					T	15 1	16						
_	PONNAPPA Ashwini	1						3			T	5	5 6					9						1	11	2						14	T								
3	ELLIS Marcus		1	2					5 6	3	T	1		8					10	11				T		1	5					T.	20		T						
	SMITH Lauren					3	4				7	7					9					121	3 1	4				16	17	18	19		T		1	21					

#### NOTES

Match points will only be recorded as such, and not also as game points.

#### LEGEND



SAT 14 APR 2018

## Badminton Mixed Doubles Semifinals



#### Results

#### CHAN PS/GOH LY (MAS) - ADCOCK G/ADCOCK C (ENG) 19-21, 17-21

Court: 1 Match Number: XD947

Name	CGA Code Seed	Match	Game 1	Game 2	Game 3
CHAN Peng Soon GOH Liu Ying	MAS (8)	0	19	17	
ADCOCK Gabrielle ADCOCK Chris	ENG (2)	2	21	21	
	Duration* (minutes)	45	21	24	
	Longest rally (seconds)	40	32	40	
	Longest rally (strokes)	39	36	39	
	Average rally (seconds)	9	9	10	
	Average rally (strokes)	7	8	7	
	Shuttles used	12	6	6	

Umpire: ZUO Justin(NZL)

Service Judge:de ALWIS EDIRISINGHE Lakpriya(SRI)

		HAN Peng So GOH Liu Ying			COCK Gabri DCOCK Chr	
	Game 1	Game 2	Game 3	Game 1	Game 2	Game 3
Total points played	40	38		40	38	
Total points won	19	17		21	21	
Most consecutive points	3	3		3	2	
Match Points					3	
Game Points				4		
Points scored without service	10	11		11	11	
Points scored with service	9	6		10	10	
Biggest lead	3	3		4	5	
Biggest come back to win the game				3	3	
Service faults						
Penalties. Yellow / Red / Black Card (Score)						
Successful / Unsuccessful challenges	0/0	2/1		0/0	0/0	

	CHAN Peng Soon		1								4	5	6	3 7	7								9								•	2						16	ĵ_	I						$\perp$
1	GOH Liu Ying					2	3										8								10	11	1						1	13	14	15							1	7 1	8 1	9
l '	ADCOCK Gabrielle	1			Т			3	4	ı					T			6	7	7	8	9					1	11	2 1	13	14						16	3	Т	T	Т					21
	ADCOCK Chris			12	,	T				T	$\neg$			T	┪	5		1	1	T	╛			10				T	T	$\neg$		1	5	寸	ヿ			T	1	7 18	8 1	92	20	T		$\top$
					- 1				1		- 1			- 1	- 1	٧ ا	l	1			- 1	- 1		. •			1		- 1	- 1		١.	9	- 1	- 1						٦.			- 1		
		_	_	-	-	_		_	_	_	_				_		_	_		_	_	_				_	_					٠,	_	_	_			_	1.	.i.			٠,			
	CHAN Peng Soon	_	Т	T	- Т	_ T	2	3	4	1 :	5		_	_ T	 		 	8	 ;	 T	 	 		_		10		+ T	_ T	_ T	_	Τ.		13	 			_	т. Т	1:	_	-1- -	т Т		7	
	CHAN Peng Soon GOH Liu Ying	1	-	+	<u> </u>	1	2	3	4	1 :	5		6	3 7	7			8	-	<del> </del>	_ 	_	9			10		ļ	1	11	12	 		13	 -			14	1		_		61	7		
2		1			-  -		2	3	4	1 :	5	4	6	3 7	7	3		8	7	7 1	8	9				10		21		11	12				16	17	18	14	4		_	1	Ī	7		

NOTES

Match points will only be recorded as such, and not also as game points.

LEGEND



SAT 14 APR 2018

# Badminton Mixed Doubles Bronze Medal Match



#### **Results**

### RANKIREDDY S/PONNAPPA A (IND) - CHAN PS/GOH LY (MAS) 19-21, 19-21

Court: 1 Match Number: XD948

Court. 1				IVIALUII IN	uilibei. AD940
Name	CGA Code Seed	Match	Game 1	Game 2	Game 3
RANKIREDDY Satwik PONNAPPA Ashwini	IND	0	19	19	
CHAN Peng Soon GOH Liu Ying	MAS (8)	2	21	21	
	Duration* (minutes)	48	22	24	
	Longest rally (seconds)	52	52	32	
	Longest rally (strokes)	38	38	28	
	Average rally (seconds)	13	15	12	
	Average rally (strokes)	7	9	6	
	Shuttles used	10	4	6	

Umpire: TEMPLE Stephen(WAL)

Service Judge:TURNER David(AUS)

		KIREDDY S NNAPPA Ash			AN Peng So GOH Liu Yin	
	Game 1	Game 2	Game 3	Game 1	Game 2	Game 3
Total points played	40	40		40	40	
Total points won	19	19		21	21	
Most consecutive points	3	3		4	4	
Match Points					5	
Game Points				1		
Points scored without service	11	9		11	9	
Points scored with service	8	10		10	12	
Biggest lead	2			3	5	
Biggest come back to win the game				2		
Service faults						
Penalties. Yellow / Red / Black Card (Score)					Y(19-20)	
Successful / Unsuccessful challenges	0/0	0/1		0/0	0/0	

1	RANKIREDDY Satwik PONNAPPA Ashwini	1	2			3	4				4	-	5		6	7	-	-	3 9	9 1	0 1	1	1	2	+	1	3 14	4	15	16	ò	17	1	18		19		
'	CHAN Peng Soon			1	2						T			8						T		1	1		T			14	ı	Ī			16				19 2	0 21
	GOH Liu Ying							3	4	5	6	7				!	9 1	0						1	2 1	3					15			1	7 18	3		
	RANKIREDDY Satwik						2	3	4								8	3				1	0 1	1 1	2								15					
2	PONNAPPA Ashwini			1									5	6	7					9	9				Ι					13	14				16	17	18 1	9
	CHAN Peng Soon				3	4										8	9				1	2										18						21
	GOH Liu Ying	1	2							5	6	7						1	01	1					1	3 1	4 1	5 16	17	1			1	192	0			

NOTES

Match points will only be recorded as such, and not also as game points.

LEGEND

\* Includes breaks during and between games XD Mixed Doubles Y Yellow Card



SUN 15 APR 2018

# Badminton Mixed Doubles Gold Medal Match



#### **Results**

### ELLIS M/SMITH L (ENG) - ADCOCK G/ADCOCK C (ENG) 21-19, 17-21, 16-21

Court: 1 Match Number: XD949

Oourt. 1				Water	idilibei. ADSTS
Name	CGA Code Seed	Match	Game 1	Game 2	Game 3
ELLIS Marcus SMITH Lauren	ENG (3)	1	21	17	16
ADCOCK Gabrielle ADCOCK Chris	ENG (2)	2	19	21	21
	Duration* (minutes)	69	22	20	23
	Longest rally (seconds)	28	28	28	22
	Longest rally (strokes)	32	32	30	28
	Average rally (seconds)	8	9	9	8
	Average rally (strokes)	7	8	7	7
	Shuttles used	19	6	4	9

Umpire: WONG David(MAS)

Service Judge:MARTIN Kelvin(BAR)

		ELLIS Marcu SMITH Laure			COCK Gabri DCOCK Chr	
	Game 1	Game 2	Game 3	Game 1	Game 2	Game 3
Total points played	40	38	37	40	38	37
Total points won	21	17	16	19	21	21
Most consecutive points	3	1	2	4	4	5
Match Points						1
Game Points	1				1	
Points scored without service	10	11	10	10	12	10
Points scored with service	11	6	6	9	9	11
Biggest lead	2	4	1	5	4	9
Biggest come back to win the game	5				4	1
Service faults	1				1	1
Penalties. Yellow / Red / Black Card (Score)						
Successful / Unsuccessful challenges	0/1	0/0	0/0	0/0	0/0	0/0

	ELLIS Marcus		1				13	3 4	1	Т		T								9	10						12	131	14	Τ	Т	Т	Т	17	7	Π	П	Т	Τ
4	SMITH Lauren				2		T	T	Т			Г		5	6	7	8						11							1	151	6	T	T		18	19	21	)2
'	ADCOCK Gabrielle	1				3 4	1	T	Т									10	11					13	14	15				T	Т	1	71	8		Г	Г	T	Т
	ADCOCK Chris			2					5	6	3 7	8	9									12							1	6	Т	Т	T	Т	19	<b>,</b>	Г	T	Т
		•				_						•									•															_		-	
	ELLIS Marcus		П	П	3			Т	6	7	7	Г						9				11						7	131	4	Т	Т	Т	16	6 17	1	Г	1	
2	SMITH Lauren	1	2			- 4	1 5	5	Т							8				10				12						T	Т	1	5	T		Г		1	
2	ADCOCK Gabrielle					2			Т		4	5	6	7	8				10				12							1	171	8	T	T		20	21	Ĭ	
	ADCOCK Chris			1				3	3								9				11				13	14	15	16			T	T	1	9			T	1	
		•																																			_	,	
	ELLIS Marcus					12	2 🗆	Т		Т						4						8	9	10				1	13	Т	Т	1!	51	6	Т	Г	]		
•	SMITH Lauren	1							3	;								5	6	7						11	12			1	14	T	T				1		
3	ADCOCK Gabrielle							5 6	3	T							13								15				1	7	T	T	T	19	9 20	21	1		
	ADCOCK Chris		1	2	3	4	_	1		7	7 8	a	10	11	12	,					14							16			1	Q	+	$\top$	$\top$	-	1		

#### NOTES

Match points will only be recorded as such, and not also as game points.

#### LEGEND






## Badminton Mixed Doubles



#### Draw

#### As of 15 APR 2018





#### SUN 15 APR 2018

## Badminton Mixed Doubles



### **Event Results Summary**

Rank	Name	CGA Code	BWF ID
1	ADCOCK Chris	ENG	70333
	ADCOCK Gabrielle		62844
2	ELLIS Marcus	ENG	71349
	SMITH Lauren		80918
3	CHAN Peng Soon	MAS	53142
	GOH Liu Ying		53159
4	RANKIREDDY Satwik	IND	72435
	PONNAPPA Ashwini		49765
5	SERASINGHE Sawan	AUS	75157
	MAPASA Setyana		77441
5	CHOPRA Pranaav	IND	57839
	REDDY N. Sikki		17515
5	GOH Soon Huat	MAS	92593
	LAI Shevon Jemie		56352
5	HEE Yong Kai Terry	SGP	99181
	TAN Wei Han		59237
9	YAKURA NyI	CAN	25322
	TSAI Kristen		72164
9	LINDEMAN Ty	CAN	63683
	TAM Brittney		97087
9	DONKOR Emmanuel	GHA	91881
	AMASAH Stella Koteikai		69869
9	LEYDON-DAVIS Oliver	NZL	27624
	LEYDON-DAVIS Susannah		31647
9	DUNN Alexander	SCO	67922
	O'DONNELL Eleanor		79334
9	CHRISNANTA Danny Bawa	SGP	66920
	WONG Jia Ying Crystal		58275
9	WONG Guang Liang Jason	SGP	97402
	ONG Ren-Ne		58917
9	DIAS Sachin	SRI	83966
	HENDAHEWA Thilini Pramodika		79705
17	YANG Brian	CAN	63122
	LI Michelle		84523
17	LANE Ben	ENG	76278
	PUGH Jessica		77018
17	MOLIA Burty	FIJ	11587
	GIBSON Karyn		96372
17	BAAH Michael Opoku	GHA	64194
	ATIPAKA Grace		87188
17	LI Benjamin	IOM	98700
	LI Jessica		58802
17	McNEE Anthony	JAM	89942
	BAILEY Alana		76027



SUN 15 APR 2018

## Badminton Mixed Doubles



### **Event Results Summary**

Rank	Name	CGA Code	BWF ID
17	RICKETTS Samuel	JAM	81655
	WYNTER Katherine		77611
17	HUTCHINGS Alexander	JEY	73581
	DIXON Elise		61431
17	PAUL Georges Julien	MRI	64839
	ALLET Aurelie Marie Elisa		84390
17	CHAMBERS Ciaran	NIR	93832
	CHAMBERS Sinead		47135
17	VIJAYANATH Prakash	RSA	81606
	SCHOLTZ Johanita		75193
17	COETZER Cameron	RSA	63623
	BUTLER-EMMETT Michelle		51535
17	von BODENSTEIN Bongani	RSA	90977
	de VILLIERS Elsie		64861
17	CAMPBELL Martin	SCO	42181
	MACPHERSON Julie		91715
17	GOONETHILLEKA Buwaneka	SRI	68845
	SIRIMANNAGE Kavidi		81158
17	MULENGA Kalombo	ZAM	55024
	SIAMUPANGILA Ogar		51665
33	FONG Liam	FIJ	82767
	WHITESIDE Andra		13993
33	ADEOYE Tobi	FLK	68843
	MORRIS Zoe		62363
33	HARDY Stuart	GGY	94271
	le TISSIER Chloe		85171
33	TREBERT Jordan	GGY	65051
	JOHNSON Elena		15794
33	SAM Daniel	GHA	82852
	MIGBODZI Eyram		99823
33	AYITTEY Abraham	GHA	80134
	MENSAH Gifty		69146
33	BIGNELL Matthew	JEY	99863
	TEMPLE REDSHAW Emily		90863
33	LUBAH Aatish	MRI	66071
	CHAN-LAM Nicki		73055
33	ALI Murad	PAK	78069
	SHAHZAD Mahoor		51218
33	BHATTI Muhammad Irfan Saeed	PAK	95500
	BASHIR Palwasha		75632
33	GHISLAIN Kervin	SEY	62026
	CAMILLE Allisen		35438
33	MALCOUZANE Steve	SEY	13083



SUN 15 APR 2018

## Badminton Mixed Doubles



#### **Event Results Summary**

Rank	Name	CGA Code	BWF ID
33	KASIRYE Brian	UGA	73671
	NAKIYEMBA Aisha		66881
33	EKIRING Edwin	UGA	52645
	BANGI Shamim		83532
33	MULENGA Chongo	ZAM	65857
	SIAMUPANGILA Everlyn		55777
W/O	CLARK Douglas	FLK	6621
	MARCH Cheryl		83393
W/O	MUNGA Victor	KEN	14501
	JOSEPH Mercy		98243

LEGEND

W/O Walkover





#### **Badminton Mixed Doubles**



#### **Tournament Statistics**

#### As of 15 APR 2018

Statistics	Round of 64	Round of 32	Round of 16	Quarterfinals	Semifinals	Finals	Total / Average
Number of matches	32	16	8	4	2	2	64
Number of games	34	32	16	8	5	5	100
Total points scored	1127	1061	559	289	196	195	3427
Total duration time (hours)	6:04	6:33	3:56	2:29	1:47	1:51	22:40
Average match duration (minutes)	25	26	30	39	54	58	21
Total shuttles used	93	121	72	49	26	29	390
Average shuttles used per match	6.2	7.6	9.0	12.3	13.0	14.5	6.1
Instant Review System (IRS)	3	3	0	2	3	1	12
Penalties (Yellow Card)	0	0	0	0	0	1	1
Penalties (Red Card)	0	0	0	0	0	0	0
Penalties (Black Card)	0	0	0	0	0	0	0
Longest match (minutes)	XD907 (40)	XD923 (42)	XD937 (41)	XD942 (49)	XD946 (64)	XD949 (69)	
Shortest match (minutes)	XD911 (16)	XD932 (15)	XD934 (22)	XD945 (30)	XD947 (45)	XD948 (48)	
Longest rally (seconds)	44	49	45	42	40	52	
Longest rally (strokes)	33	54	44	51	39	38	

NOTES
This output is updated only after the end of a round. Only valid and completed matches are counted.

LEGEND XD N

Mixed Doubles







#### Official Communication

Item: 2

#### Withdrawal of MERCY Joseph (KEN)

#### Summary:

MERCY Joseph (KEN) withdraws from Women's Singles and Mixed Doubles

#### Details:

MERCY Joseph (KEN) has withdrawn from the Women's Singles and Mixed Doubles competition due to injury.

The scheduled Women' Singles match against CAMILLE Allisen (SEY) will result in a walk over. CAMILLE Allisen (SEY) will now progress through to the Round of 32 in the Women's Singles.

The scheduled Mixed Doubles match against DUNN Alexander/O'DONNELL Eleanor (SCO) will result in a walk over. DUNN Alexander/O'DONNELL Eleanor (SCO) will now progress through to the Round of 32 in the Mixed Doubles.

Issued by: Gretha Prinsloo (Referee)

Time: 9:19

Date: 10 APR 2018

This decision affects: Results

Schedule

Other







#### Official Communication

Item: 3

#### **Player Withdrawals**

#### Summary:

BANGI Shamim (UGA) and CLARK Douglas (FLK) withdraw

#### **Details:**

BANGI Shamim (UGA) has withdrawn from the Women's Singles and Women's Doubles competition due to an injury. The scheduled Women's Singles match against YEO Jia Min (SGP) and Women's Doubles match against ALLET Aurelie Marie Elisa/CHAN-LAM Nicki (MRI) will result in a walk over.

YEO Jia Min (SGP) will now progress through to the Round of 16 in the Women' Singles. ALLET Aurelie Marie Elisa/CHAN-LAM Nicki (MRI) will now progress through to the round of 16 in the Women's Doubles.

CLARK Douglas (FLK) has withdrawn from the Mixed Doubles and Men's Doubles competition due to an injury. The scheduled Mixed Doubles match against CHAMBERS Ciaran/CHAMBERS (NIR) Sinead and Men's Doubles match against LUBAH Aatish/PAUL Christopher Jean (MRI) will result in a walk over.

CHAMBERS Ciaran/CHAMBERS Sinead (NIR) will now progress through to the Round of 32 in the Mixed Doubles LUBAH Aatish/PAUL Christopher Jean (MRI) will now progress through to the round of 16 in the Men's Doubles.

Issued by: Gretha Prinsloo (Referee)

Time: 19:02

Date: 10 APR 2018

This decision affects:

Results Schedule

Other









### **COMPETITION OFFICIALS**

#### REVISED 26 MAR 10:09

#### **Badminton**

As of 21 MAR 2018 / At 11:37am

Function	Name	Nation	Gender
Technical Delegate	CARREL Julie	NZL - New Zealand	F
Referee	PRINSLOO Gretha	RSA – South Africa	F
Deputy Referees	NIXEY Lynne NATU Girish	NZL – New Zealand IND – India	M F
Umpires	BHATT Jiten BRAMLEY Richard DILIP BARVE Sudip EDIRISINGHE Lakpriya GUBB Trish HOARE Kelly KGABOETSILE Emmanuel MARTIN Kelvin MUKHERJEE Bikash NAZIB ISMAIL Mohammed PILVEN Greg ROBERTSON Kamasha SAIRALLY Yassan SEMUGABI Harriet SOOKDEO Shaun SPEIGHT Gail TAN AI TENG Kristil TAYLOR Susan TEMPLE Stephen TING YUH CHERNG Richard TURNER David UPADYHE Vrushali VAN DER MERWE Andre WONG PENG SENG David ZUO Justin	AUS – Australia NZL – New Zealand IND – India SRI – Sri Lanka NZL – New Zealand AUS – Australia BOT – Botswana BAR – Barbados NZL – New Zealand BAN – Bangladesh AUS – Australia BEL – Belgium MRI – Mauritius UGA – Uganda TTO – Trinidad and Tobago AUS – Australia MAS – Malaysia AUS – Australia WAL – Wales SGP – Singapore AUS – Australia IND – India RSA – South Africa MAS – Malaysia NZL – New Zealand	M M M F F M M M F M F M F M F M M M M M
Medical Officers	BERRY Louise DAVIES Tecwyn DAVOREN Peter HANSON Donald HUNTER Neil	GBR – Great Britain WAL – Wales AUS – Australia SCO – Scotland NIR – Northern Ireland	F M M M M
Match Coordinator	TURNER Gillian	AUS – Australia	F
Umpires Coordinator	DAVID Sandra	AUS – Australia	F
Line Judges Coordinator Deputy Line Judges Coordinator	CLOW Tristan BROCKMAN Robert	AUS – Australia AUS – Australia	M M







### **COMPETITION OFFICIALS**

#### REVISED 26 MAR 10:09

#### **Badminton**

As of 21 MAR 2018 / At 11:37am

Function	Name	Nation	Gender
Player Marshalling	PATMORE Gillian	AUS – Australia	F
Field of Play Managers	GREENWAY Andrew METSON Robin	AUS – Australia ENG – England	M M
Back of House Manager	LIVANAGE Rochelle	AUS – Australia	F
Volunteer Manager	LUCK Christine	AUS – Australia	F
Shuttle Control	DAVEY Karen	AUS – Australia	F







#### **COMPETITION OFFICIALS**

#### REVISED 26 MAR 10:09

#### **Badminton**

As of 21 MAR 2018 / At 11:37am

#### **Line Judges**

AGALYA Marumuthu (SRI) AMIOTT Carole (AUS) ARNOLD Karen (AUS) BENTON Suzanne (ENG) BLENCOWE Kathryn (AUS) **BOUSTEAD Craig (AUS)** BUSCH Greg (NZL) CHAN Nancy (AUS) CHAPPELL Michael (AUS) CHING Lim Szu (MAS) CHUNG Daryl (AUS) CLARNETTE Ru-Wen (AUS) DIMARI Naresh (AUS) DOBSON Pauline (AUS) DORLING Val (NZL) ELDRED Pauline (AUS) **GALLEY Marg (AUS)** HO Joshua (AUS) **HUQUE Aminul (BAN)** LIM Tiffany (AUS) MOODY Shevaun (AUS) NANDAN Ravi (AUS) NG Yen Tien (AUS) ONG Kah Seng (AUS) PHILLIPS Kevin (AUS) PLAATJIES Megan (RSA) SAAKANE Emmanuel (BOT) SHIHAM Ahmed (MDV) SOUKSAVAT Valouny (AUS) TAM Cynthia (AUS) TO Brian (AUS) WANG Xin (Joy) (AUS)

ALLEN Brideen (AUS) ANDERSON Marg (AUS) BEAKLEY Marg (AUS) BHATNAGAR Sunny (AUS) **BOORMAN Carolyn (AUS)** BRAID Linda (AUS) **BUTTROSE Lily (AUS)** CHAN Takara (AUS) CHEONG Terence (AUS) CHO Holly (NZL) CLARNETTE Greg (AUS) CONNOR Clare (SCO) DIVI Chittibabu (AUS) DONKER Craig (AUS) DOWLING Wayne (AUS) EVERARD Clyde (AUS) GOUVEIA Sonia (AUS) HARROLD Thomas (AUS) HOANG Thiet (AUS) JOSEPH Vilson (AUS) LOK Yun Loi (AUS) NAIR Rajeev (AUS) NAPIER Bruce (AUS) NIELSEN Wesley (AUS) PATIL MAYUR (AUS) PINDIPROLU Venkata Haranath (AUS)

RASANIYA Rakeshkumar Hasmukhlal (IND) SAM Stephen Koshy (AUS) SKAROTT Richard (NZL) SPEIGHT Mark (AUS) TI Jimmy (AUS) TRAN Lucy (AUS) WIBAUX Mark (AUS) WOO Sally (AUS)

XU Benny (CAN)

YANG Haokun (AUS)

Legend:
F Female M Male



WONG Richard (AUS)

YANG Fangying (AUS)

WU William (AUS)

YU John (AUS)





gc2018.com